

Production Worksheet

Wilcom EmbroideryStudio - Designing

EMPY REAL LOGO



Design: EMPY REAL LOGO


Title:

Stitches: 3,219
Height: 1.43 in
Width: 3.76 in
Colors: 2
Colorway: Candle
Zoom: 1:1


Machine format: Tajima
Color changes: 1
Stops: 2
Trims: 12
Appliqués: 0
Left: 47.7 mm
Right: 47.7 mm
Up: 18.2 mm
Down: 18.2 mm
EndX: 0.00 in
EndY: 0.00 in
Area 5.39 in²
Max stitch: 6.7 mm
Min stitch: 0.1 mm
Max jump: 6.7 mm
Total thread: 43.69ft
Total bobbin: 12.99ft

Stop Sequence:

#	N#	Color	St.	Code	Name	Chart
1.	15		471	1288	Grey	Madeira Classic 40
2.	13		2,746	1000	Black	Madeira Classic 40



EMPYREAL FABRICATION



Stop #: 1
Element:
Code: 1288
Name: Grey
Chart: Madeira Classic 40
Stitches: 471
Thread used: 7.35ft



Stop #: 2
Element:
Code: 1000
Name: Black
Chart: Madeira Classic 40
Stitches: 2,746
Thread used: 35.69ft