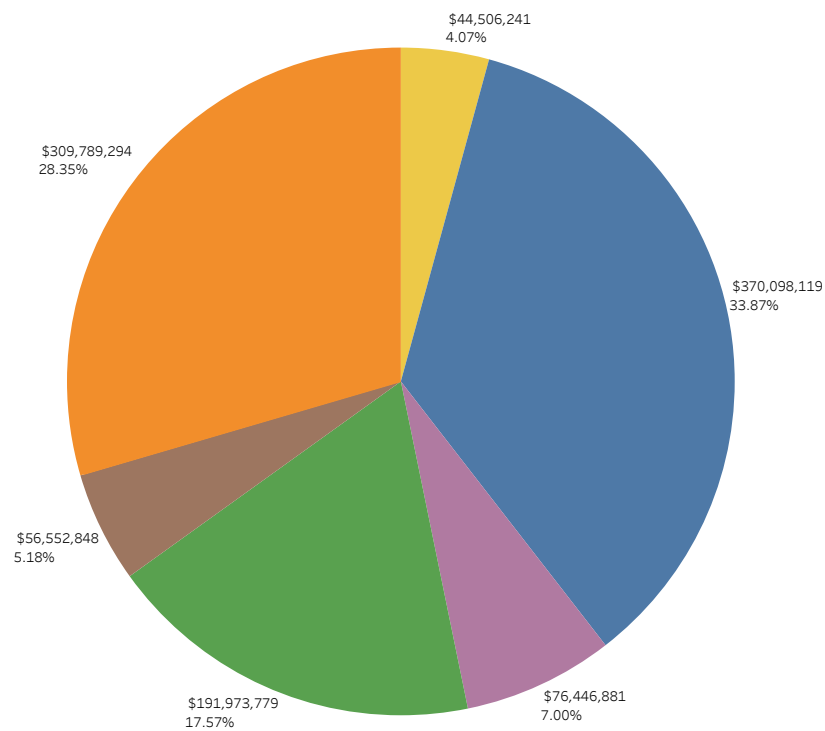


Total Pay Contribution by Job Title



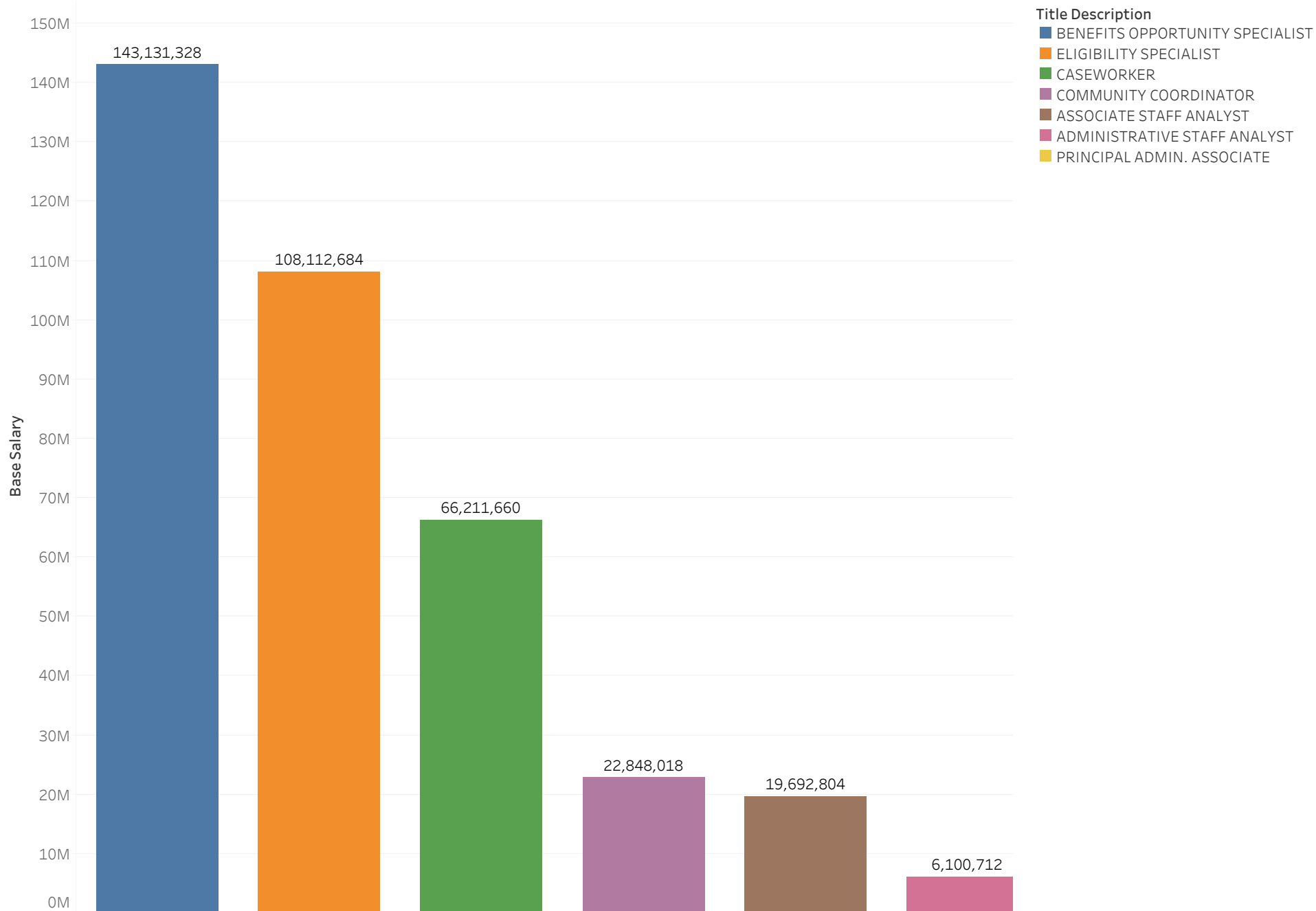
1,049,367,163

Title Description

- PRINCIPAL ADMIN. ASSOCIATE
- BENEFITS OPPORTUNITY SPECIALIST
- COMMUNITY COORDINATOR
- CASEWORKER
- ASSOCIATE STAFF ANALYST
- ELIGIBILITY SPECIALIST

TotalPay_AGG and PercentofTotal. Color shows details about Title Description. Size shows TotalPay_AGG. The marks are labeled by TotalPay_AGG and PercentofTotal. The view is filtered on Title Description and PercentofTotal. The Title Description filter keeps 7 of 195 members. The PercentofTotal filter ranges from 3.97% to 33.87%.

Base Salary By Title Description (2020 - 2025)



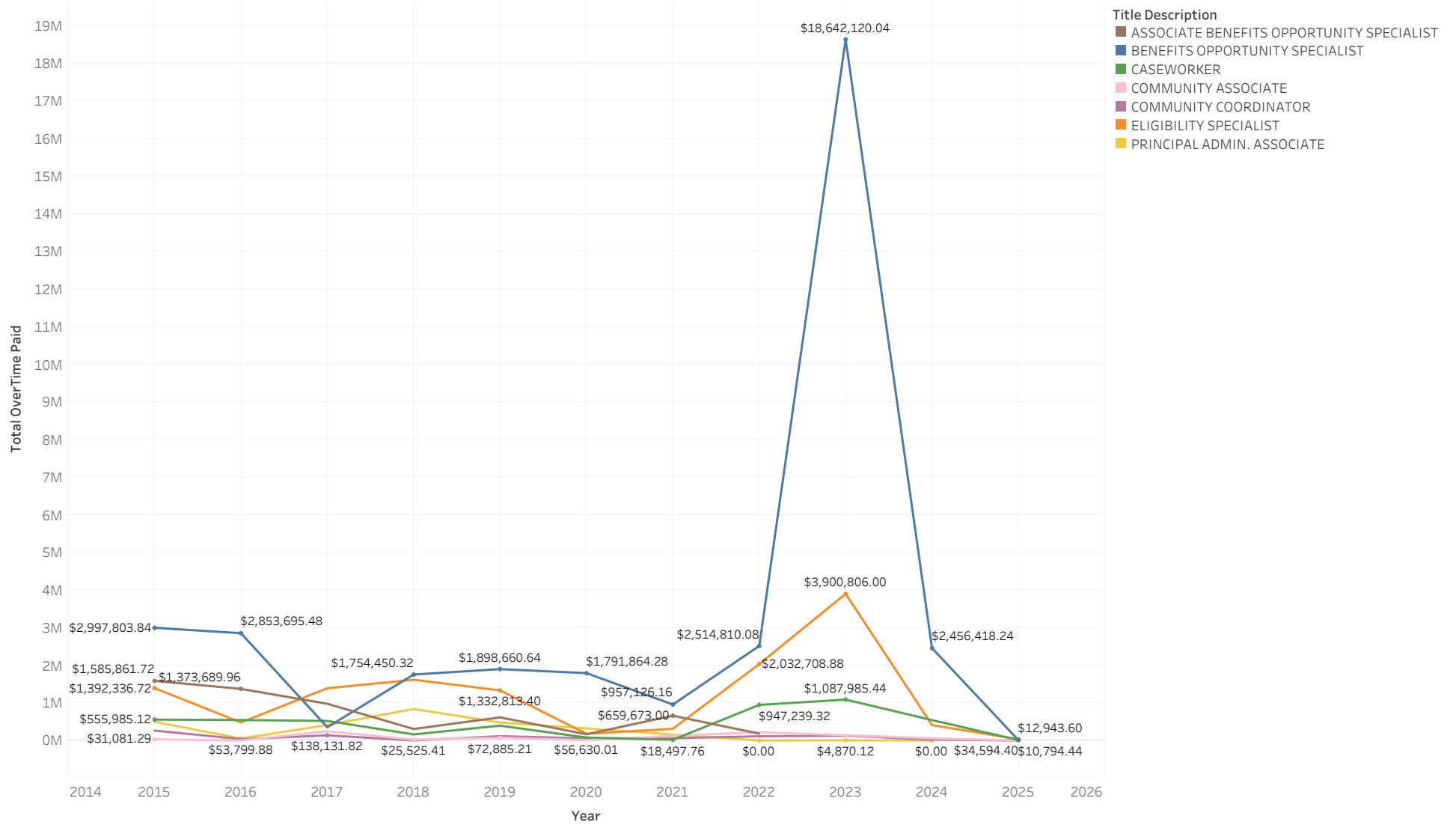
Sum of Base Salary for each Title Description. Color shows details about Title Description. The marks are labeled by sum of Base Salary. The data is filtered on Year, which ranges from 2020 to 2025. The view is filtered on Title Description, which keeps 7 of 195 members.

Base Salary By Title Description (2020 - 2025)



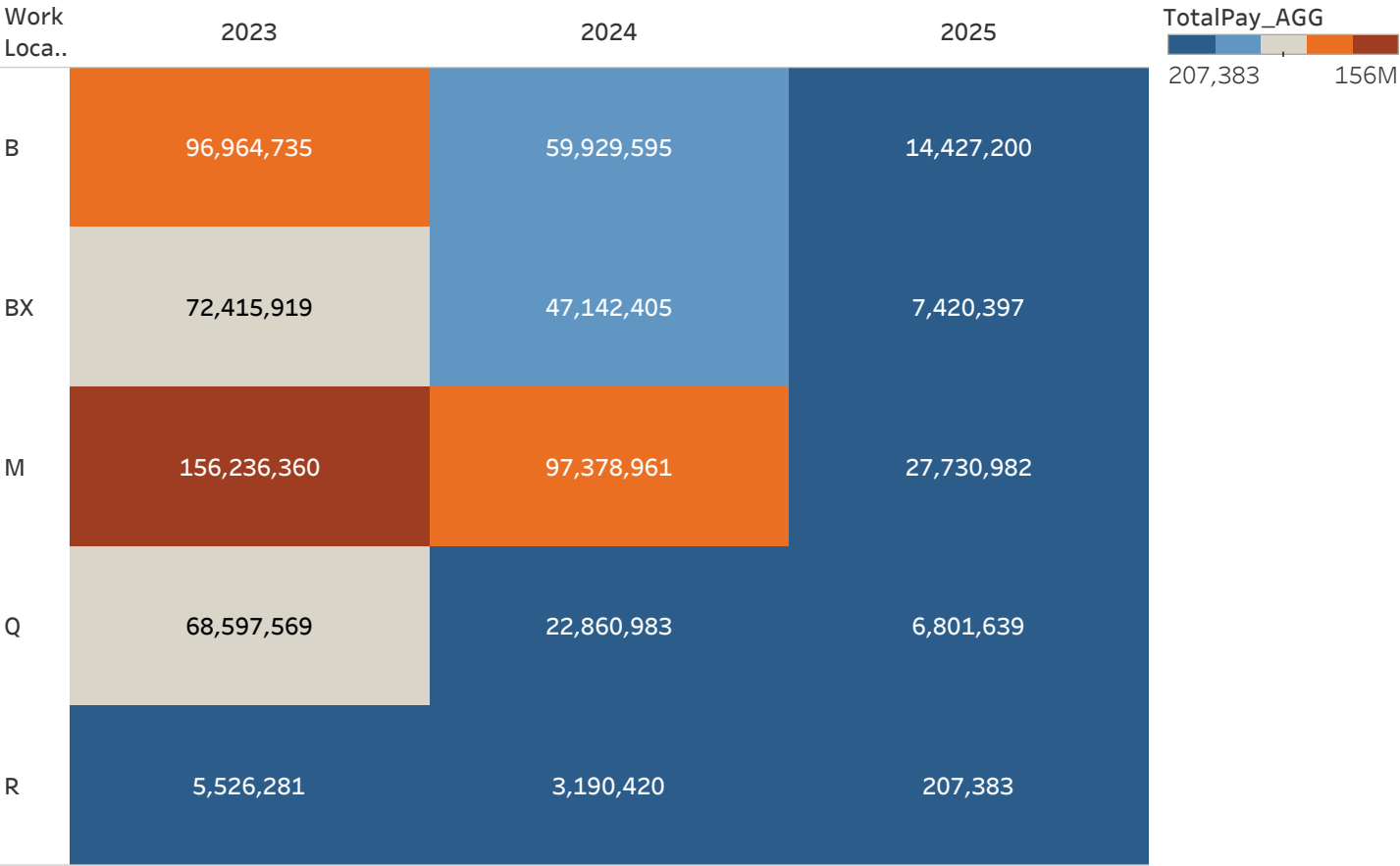
Sum of Base Salary for each Title Description. Color shows details about Title Description. The marks are labeled by sum of Base Salary. The data is filtered on Year, which ranges from 2020 to 2025. The view is filtered on Title Description, which keeps 7 of 195 members.

Total Over Time Paid by Year



The trend of sum of Total Ot Paid for Year. Color shows details about Title Description. The marks are labeled by sum of Total Ot Paid. The view is filtered on Title Description, which keeps 7 of 195 members.

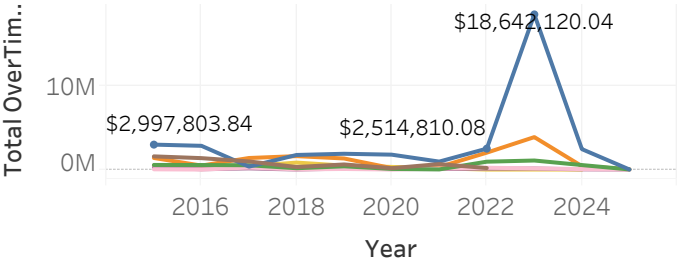
Total Payroll by Borough and Year (2023 - 2025)



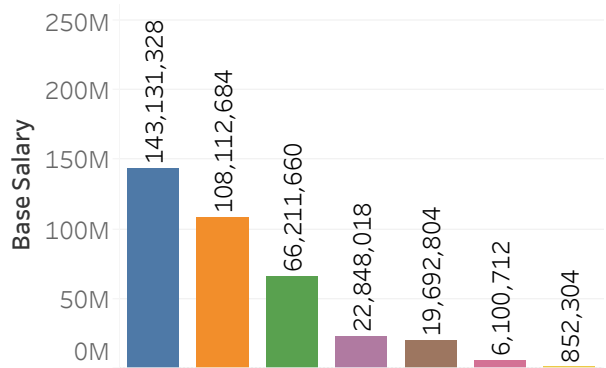
TotalPay_AGG (color) broken down by Year vs. Work Location Borough. The data is filtered on Year, which ranges from 2023 to 2025.

NYC Payroll Overview: Job Titles, Boroughs, and Pay Trends

Total Over Time Paid by Year



Base Salary By Title Description (2020 - 2025)



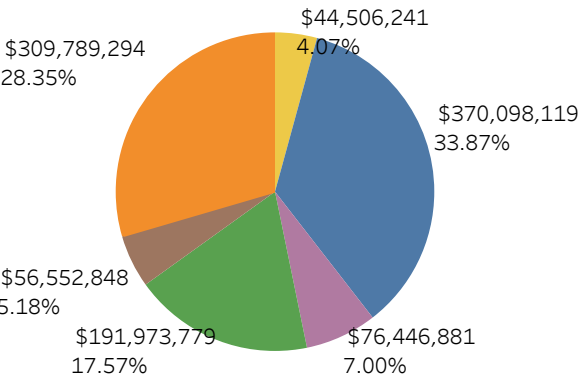
Title Description

- ASSOCIATE BENEFIT..
- BENEFITS OPPORTU..
- CASEWORKER
- COMMUNITY ASSOCI..
- COMMUNITY COORDI..
- ELIGIBILITY SPECIALI..
- PRINCIPAL ADMIN. A..

Total Pay AGG



Total Pay Contribution by Job Title



Total Payroll by Borough and Year (2023 - 2025)

Work Loca..	2023	2024	2025
B	96,964,735	59,929,595	14,427,200
BX	72,415,919	47,142,405	7,420,397
M	156,236,360	97,378,961	27,730,982
Q	68,597,569	22,860,983	6,801,639
R	5,526,281	3,190,420	207,383