

blinkit

India's Last Minute App

Outlet Location

All

Outlet Size

All

Item Type

All

TOTAL SALES

₹ 1.20M



AVG. SALES

₹ 140.99



NO. OF ITEMS

1,559



AVG. RATINGS

3.9



Total Sales

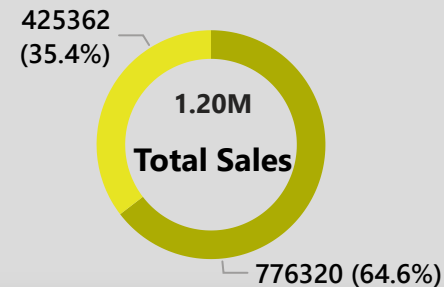
Avg. Sales

Avg. Ratings

No. of Items

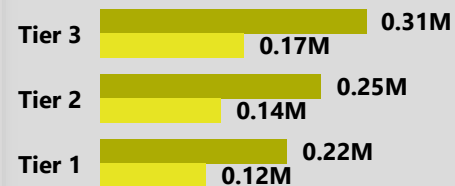
Fat Content

Low Fat Regular



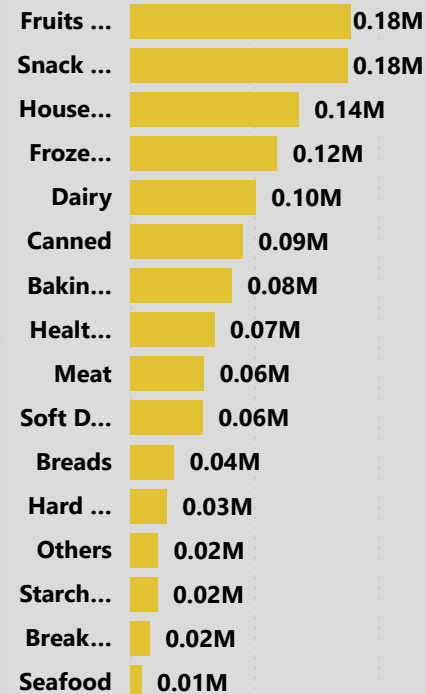
Fat by Outlet

Low Fat Regular



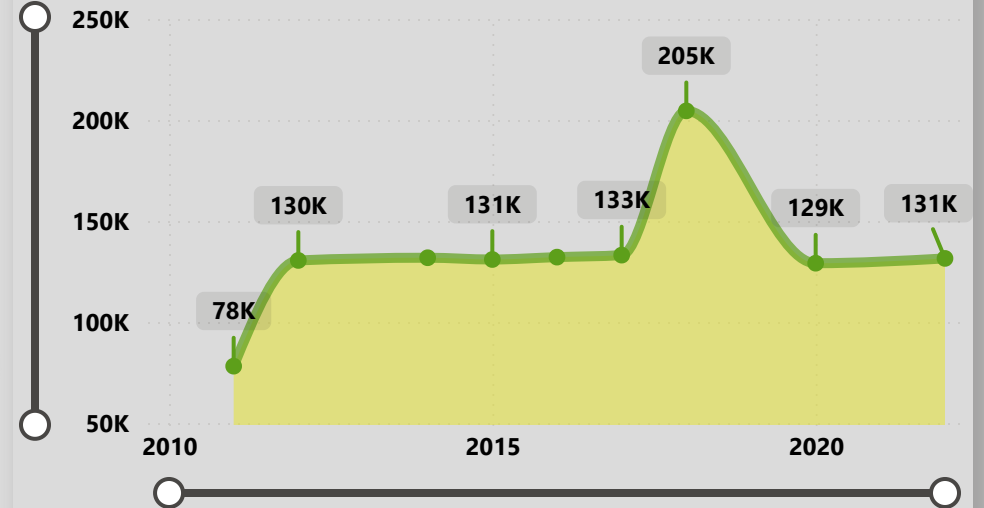
0.0M 0.2M 0.4M

Item Type



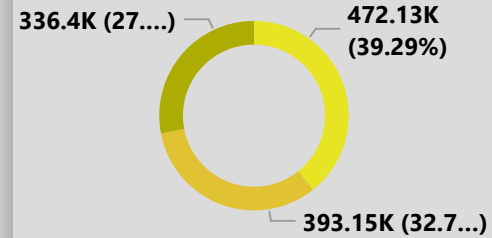
0.0M 0.1M 0.2M

Sales by Outlet Establishment Year

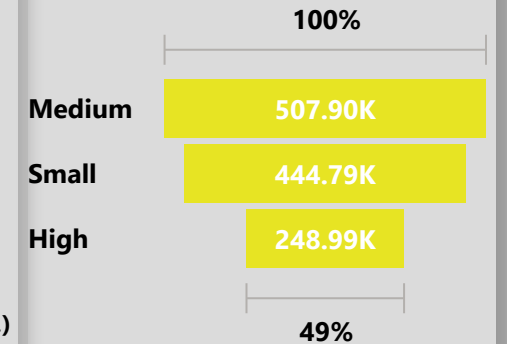


Different Type of Outlet Sales

Tier 3 Tier 2 Tier 1



Sales by Outlet Size



Outlet Type	Sum of Sales	Avg. Sales	Avg. Ratings	No. of Items
Supermarket Type1	7,87,549.89	141.21	3.92	
Grocery Store	1,51,939.15	140.29	3.93	
Supermarket Type2	1,31,477.78	141.68	3.93	
Supermarket Type3	1,30,714.67	139.80	3.91	