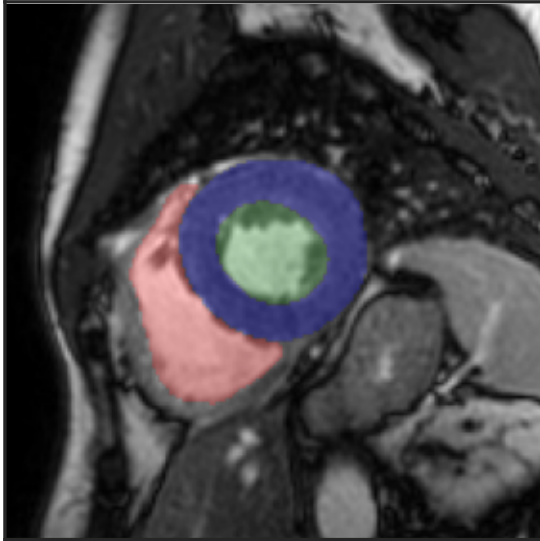



Confidence Score Visualization for 2D Cardiac Segmentation

Ground Truth Segmentation
[Green: 1, Blue: 2, Red: 3]

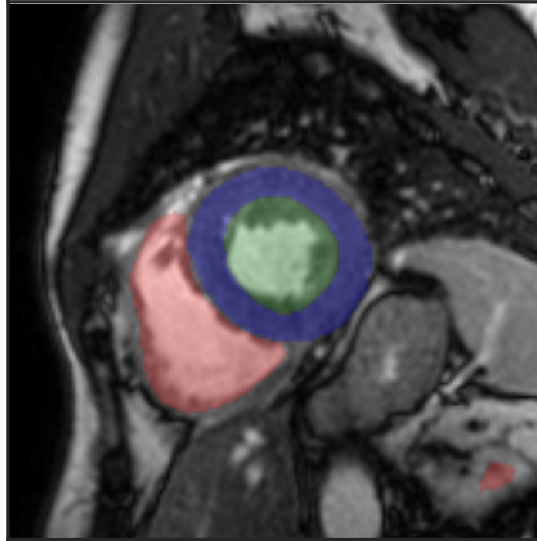


MCP

Estimated DSC is [0.996, 0.993, 0.988]



Predicted Segmentation




TS MCP

Estimated DSC is [0.989, 0.978, 0.970]



Difference between Prediction and Ground Truth
Real DSC is [0.910, 0.843, 0.869]



MOVAL Ensemble

Estimated DSC is [0.909, 0.863, 0.839]

