



# An In-depth Analysis on Electric Vehicles in India

---



## Brand View

*Detailed analysis of electric vehicle manufacturers, showcasing production statistics, market share, and performance indicators.*



## State View

*State-wise insights into electric vehicle adoption and infrastructure, highlighting regional trends and comparisons.*



You are currently  
viewing the  
**BRAND VIEW**



Filter by Brand

All

2-Wheelers

4-Wheelers

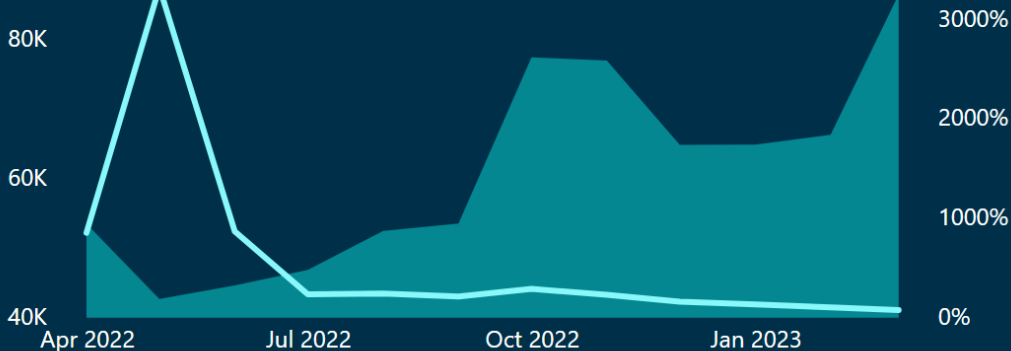
2022

2023

2024

### EVs sold vs Growth Rate

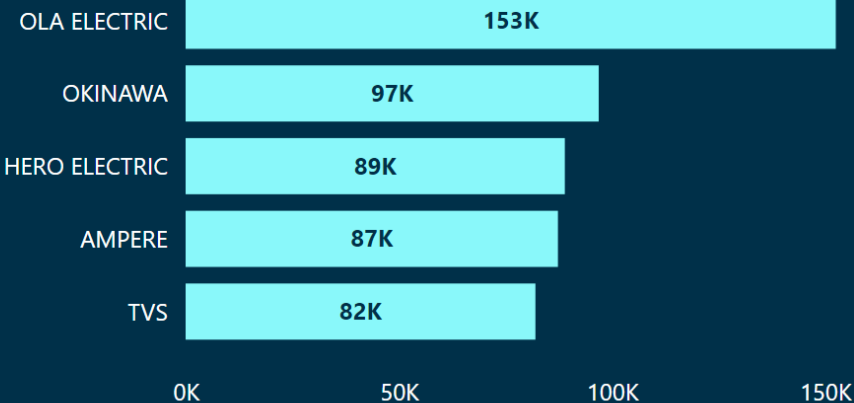
● EVs Sold ● Annual Growth Rate



### Top 5

Top 5

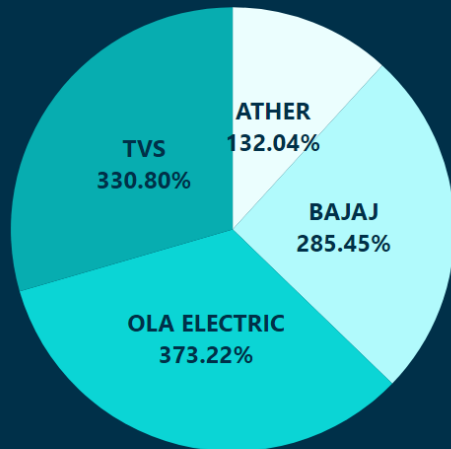
Bottom 5



### Market Share & Annual Growth Rate

Maker	Market Share 2023	Yearly GR 2023
AMPERE	12.00%	242.52%
ATHER	10.57%	285.07%
BAJAJ	4.51%	361.02%
BEING	1.51%	49.42%
HERO ELECTRIC	12.23%	28.14%
JITENDRA	1.18%	120.98%
OKAYA EV	1.81%	0.00%
OKINAWA	13.32%	103.39%
OLA ELECTRIC	20.96%	959.53%
OTHERS	7.27%	113.02%
PURE EV	1.59%	-22.80%
REVOIT	1.78%	69.26%

### Top Brands by CAGR





You are currently  
viewing the  
STATE VIEW



State

All

2-Wheelers

4-Wheelers

2022

2023

2024

Top 5 PR

Top 5 CAGR

### All Categories-All States

EVs Sold

775K

Total Vehicles  
Sold

20M

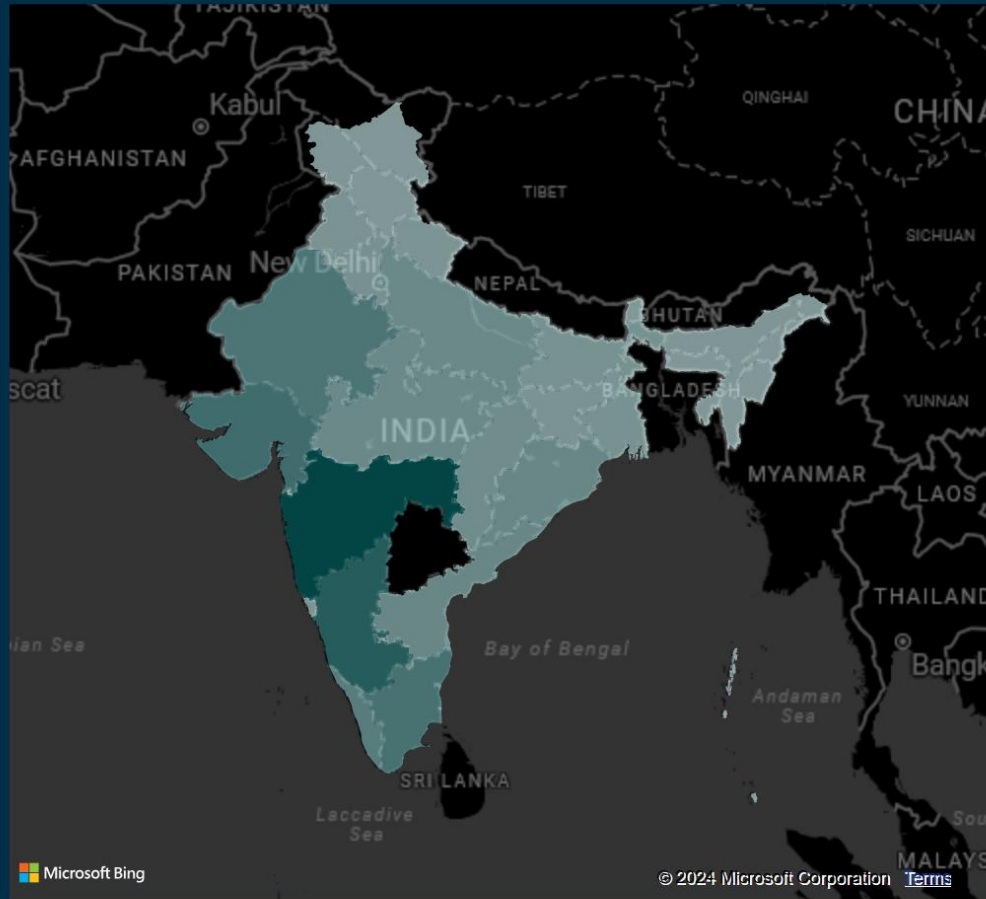
Estimated  
Revenue

133bn

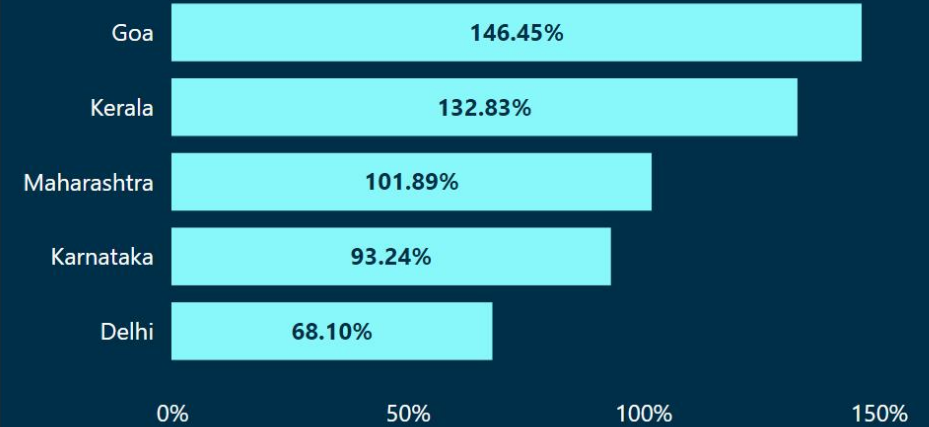
Estimated EVs  
Sold

27.96M

### EVs Sold & Penetration Rate



### Top 5 by CAGR : All Categories



### EVs sold (2024) vs Estimated EVs sold (2029)

● EVs SOLD 2024 ● Estimated EVs Sold

Select Projected Year

2029

