

ADDICTED SAVING ABEL

I keep hearing this song and I see the tabs but I thought it would be nice to put down chords as well these are never really used but if you feel like singing and play sounds good and is much easier.

Plus, if you want to learn to play the song, the chords give the notes a lot more n...

NOTES:1) it is hard to tell which is correct, but the chorus either ends with Bb,C or a repeat of F,G

I have written what I think sounds correct but if you disagree please comment

2)If you are playing electric, use Drop D and power chords

If you are using Acoustic (like I do), play open chords

3) Strumming: Each chord goes quarter beat, eighth beat, two sixteenth beats

And the ending chords of Bb&C or F&G go eighth beat, two sixteenth beats

As you feel the beat, you'll understand what I mean... honestly you could just strum each you want and it still sounds ok

4) There are the actual tabs in some sections; if you want to mix it up between tab and it gives the song more diversity. Otherwise, just skip the solos and riffs

Intro:

```
e-----1-P-0-----1-P-0-----1-P-0-----|
b-----3-----3-----3-----3-----5-----|
g---2-----0-----0-----3-----5-----|
d--0-----3-----2-----1-----3-----|
a-----3-----2-----1-----3-----|
e-----|
```

Verse 1:

I'm so **Dm** addicted to

All the things you do

When your going **G** down on me

Bb(barr) C (barr)

In between the sheets

All the sounds **Dm** you make

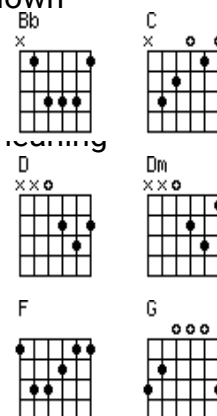
With every **C** breath you take


Its unlike **G** anything

Bb C (barr)

when you're lov-ing me

Riff:





Verse 2:

Dm **C**
oh girl lets take it slow

Dm **C**
so as for you, well you know where to go

Dm **C** **Bb** **C** **D**
i want to take my love and hate you till the end

Pre-Chorus: (quicker strum)

D **F** **G** **D**
its not like you to turn away

D **F** **G** **D** **D** **F** **G** **D** **F** **G**
it's not like me to walk away

Chorus:

Dm
I'm so addicted to

C
All the things you do

G
When your going down on me

F(barr) G(barr)

In between the sheets


Dm
All the sounds you make

C
With every breath you take

G
Its unlike anything

F(barr) G(barr)

when you're lov-ing me ... yeah



Verse 3:

Dm **C**
i know when it's getting rough

Dm
all the times we spend

C
when we try to make

Dm
this love something better than

C Bb C(barr) D(barr)
just making love again

Pre-Chorus:

D **F** **G** **D**
its not like you to turn away

D **F** **G** **D** **D** **F** **G** **D**
just when I think I can walk away

Chorus:

Dm
I'm so addicted to

C
All the things you do

G
When your going down on me

F(barr) G(barr)
In between the sheets

Dm
All the sounds you make

C
With every breath you take

G F(barr) G(barr)
Its unlike anythinggggggggggggggggg

Dm **C**
i'm so addicted to, the things you do

G F(barr) G(barr)

when your going down on me

all the sounds you make, with every breath you take

G F(barr)G(barr)

its unlike anything when you're loving me

```

e-----
b-----
g-7^(bend to 8,hold then release)--7-----7----9----9/10---9----7-----
d-----
a-----
d-----

```

when you're loving me

```

e-----
b-----
g-7^(same above)--7-----7----9----9/10-----10/12---9----9h10---5---7---
d-----
a-----
d-----

```

While 7 rings, jump to bridge

Bridge

```

e-----0-----1-p-0-----|
b-----3-----|
g-----0-----0-----2-----2-----|
d-----2-----0-----0-----|
a--0--2--3-----2-----|
d-----|
e-----|
b-----|
g-----0-----0-----|
d-----3-----5-----|
a-----0-----1-----3-----3/5-----|
d--3-----|

```

(Soft) Dm


i can not make it through

all the things you do

G Bb C (barr)

there's just got to be more to you and me

Riff (or just repeat chords with longer emphasis on Bb and C)



^{Dm}
 I'm so addicted to
^C
 All the things you do
^G
 When your going down on me
 F(barr) G(barr)
 In between the sheets
^{Dm}
 All the sounds you make
^C
 With every breath you take
^G
 Its unlike anything
 F(barr)G(barr)
 Its unlike anything
^{Dm} ^C
 i'm so addicted to, all the things you do
^G ^F
 when your going down on me
^{Dm} ^C
 all the sounds you make, with every breath you take
 G F(barr)
 its unlike anythingggggggg
^F ^G ^D ^F ^G ^D
 I'm so addicted to you ...
 F G D F G D(ring)
 Addicted to you