

# LEVEL SET METHODS FOR FLUID INTERFACES

J. A. Sethian<sup>1</sup> and Peter Smereka<sup>2</sup>

<sup>1</sup>*Department of Mathematics, University of California, Berkeley, California;*  
*email: sethian@math.berkeley.edu*

<sup>2</sup>*Department of Mathematics, University of Michigan, Ann Arbor, Michigan;*  
*email: psmereka@math.lsa.umich.edu*

**Key Words** material interfaces, ink-jet design

■ **Abstract** We provide an overview of level set methods, introduced by Osher and Sethian, for computing the solution to fluid-interface problems. These are computational techniques that rely on an implicit formulation of the interface, represented through a time-dependent initial-value partial-differential equation. We discuss the essential ideas behind the techniques, the coupling of these techniques to finite-difference methods for incompressible and compressible flow, and a collection of applications including two-phase flow, ship hydrodynamics, and ink-jet-printhead design.

## INTRODUCTION AND OVERVIEW

A large collection of fluid problems involves moving interfaces. Applications include air-water dynamics, breaking surface waves, solidification-melt dynamics, and combustion and reacting flows. In many such applications, the interplay between the interface dynamics and the surrounding fluid motion is subtle, with factors such as density ratios and temperature jumps across the interface, surface-tension effects, topological connectivity, and boundary conditions playing significant roles in the dynamics.

Over the past 15 years, a class of numerical techniques known as level set methods have been built to tackle some of the most complex problems in fluid-interface motion. Level set methods, introduced by Osher & Sethian (1988), are computational techniques for tracking moving interfaces; they rely on an implicit representation of the interface whose equation of motion is numerically approximated using schemes built from those for hyperbolic-conservation laws. The resulting techniques are able to handle problems in which the speed of the evolving interface may sensitively depend on local properties such as curvature and normal direction, as well as complex physics off the front and internal jump and boundary conditions determined by the interface location. Level set methods are particularly designed for problems in multiple space dimensions in which the topology of the evolving interface changes during the course of events and for problems in which sharp corners and cusps are present.

In this review, we discuss the numerical development of these techniques and their application to a collection of problems in fluid mechanics, including incompressible and compressible flow, and applications to bubble dynamics, ship hydrodynamics, and inkjet-printhead design. We note that there already exists a collection of review articles and books on these techniques and refer the interested reader to works by Osher & Fedkiw (2001) and Sethian (1996b,c; 1999a,b; 2001).

## REPRESENTATION AND TRACKING OF MOVING INTERFACES

There are at least three ways to characterize moving interfaces. For ease of exposition, we consider the case of a closed curve moving in the plane. More precisely, consider a simple closed curve  $\Gamma(t)$  moving in two dimensions. Assume that a given velocity field,  $\vec{u} = (u, v)$ , transports the interface. All three constructions carry over to three dimensions. Here, we follow closely the discussion in Sethian (2001).

- **The Geometric View:** Suppose one parameterizes the interface, that is,  $\Gamma(t) = (x(s, t), y(s, t))$ . Then one can write (see, for example, Sethian 1985) the equations of motion in terms of individual components  $\vec{x} = (x, y)$  as

$$\begin{aligned}x_t &= u, \\y_t &= v.\end{aligned}\tag{1}$$

This is a differential geometry view; the underlying fixed coordinate system has been abandoned, and the motion is characterized by differentiating with respect to the parameterization variable  $s$ .

- **The Set Theoretic View:** Consider the characteristic function  $\chi(x, y, t)$ , where  $\chi$  is one inside the interface  $\Gamma$  and zero otherwise. Then one can write the motion of the characteristic function as

$$\chi_t = -\mathbf{u} \cdot \nabla \chi.\tag{2}$$

In this view, all the points inside the set (that is, where the characteristic function is unity) are transported under the velocity field.

- **The Analysis View:** Consider the function  $\phi: R^2 \times [0, \infty) \rightarrow R$ , defined so that the zero-level set  $\phi = 0$  corresponds to the evolving front  $\Gamma(t)$ . In this way the front is implicitly defined. Then the equation for the evolution of  $\phi$  corresponding to the motion of the interface is given by

$$\phi_t + \mathbf{u} \cdot \nabla \phi = 0.\tag{3}$$

Each view has resulted in its own numerical methodology. The first leads to marker particle and string methods that discretize the underlying coordinate-free

differential geometry view; this is a moving, Lagrangian representation. The second, the characteristic function view, leads to volume-of-fluid methods that discretize the underlying domain and fill cell fractions with values that represent the characteristic function in those cells; these values are zero or one except in those cells cut by the interface. The third, the implicit view, approximates the above time-dependent partial-differential equation (PDE) through a discretization of the evolution operators on a fixed grid.

We note that each approach has its virtues and drawbacks. Nevertheless, in this review article we focus on the third category. Here, the associated numerical techniques known as level set methods (Osher & Sethian 1988) approximate the solution of this time-dependent initial-value problem to follow the evolution of the associated level set function whose zero-level set always gives the location of the propagating interface.

In order to take this implicit approach, several issues must be confronted. First, we need to devise an appropriate theory and strategy for choosing the correct weak solution once smoothness in the front is lost; this is, in part, built on the work of Crandall & Lions (1983, 1984) on viscosity solutions of Hamilton-Jacobi equations and some work on front propagation and its link with hyperbolic-conservation laws developed by Sethian (1982, 1985, 1987). It is not a priori clear that the viscosity solution is the correct solution for a given physical problem, but nevertheless this assumption is built into level set methods.

Second, the Osher-Sethian level set technique that discretizes the above requires an additional space dimension to carry the embedding, and hence it is computationally inefficient for many problems. This is rectified through the adaptive narrow-band method given by Adalsteinsson & Sethian (1995a) (see also Peng et al. 1999a), which is discussed below.

Third, because both the level set function and the velocity field at the interface are defined throughout all of space, one must devise appropriate extension velocities to transport the neighboring level set functions in tandem with the one corresponding to the zero-level set. Techniques for doing so were introduced by Malladi et al. (1995), Zhao et al. (1996), Chen et al. (1997), and Adalsteinsson & Sethian (1999). These are discussed below.

## LEVEL SET ALGORITHMS FOR MOVING INTERFACES

### Propagating Curves and Hyperbolic-Conservation Laws

**VISCOSITY SOLUTIONS AND ENTROPY CONDITIONS** Consider the simple case of a periodic curve propagating in the plane in a direction normal to itself with speed  $F$ . We follow the discussion in Sethian (1987) and analyze this problem in some detail. Consider the initial front given by the graph of  $f(x)$ , with  $f$  and  $f'$  periodic on  $[0, 1]$ , and suppose that the propagating front remains a graph for all time. Let  $\psi$  be the height of the propagating function at time  $t$ , and thus  $\psi(x, 0) = f(x)$ . The tangent at  $(x, \psi)$  is  $(1, \psi_x)$ . The change in height  $V$  in a unit time is related

to the speed  $F$  in the normal direction by

$$\frac{V}{F} = \frac{(1 + \psi_x^2)^{1/2}}{1}, \quad (4)$$

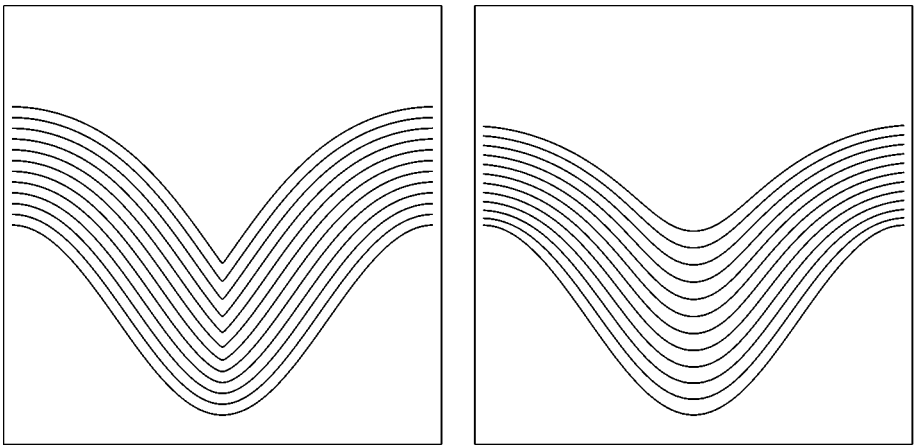
and thus the equation of motion becomes

$$\psi_t = F(1 + \psi_x^2)^{1/2}. \quad (5)$$

Let us consider two cases in some detail. First, suppose that the speed function  $F$  is constant (set equal to unity for simplicity). This means that the propagating front at time  $t$  corresponds to the set of all points located a distance  $t$  from the initial front. It is easy to see that this does not remain a differentiable function (see Figure 1a). Consequently, we need a definition of a weak solution that has meaning beyond the point where differentiability is lost. One way is through the construction suggested in Sethian (1982): “If the front is viewed as a propagating flame front, then once a particle is burnt it remains burnt.” This is an appropriate view if one considers the front as a boundary separating two physical regimes.

Now consider the case of a speed function  $F$  that depends on the local curvature, namely  $F = 1 - \epsilon\kappa$ . The effects of curvature act as a mitigating factor and enforce the smoothness of the solution to the problem. Use of the speed function  $F(\kappa) = 1 - \epsilon\kappa$  and the formula  $\kappa = -\psi_{xx}/(1 + \psi_x^2)^{3/2}$  yields

$$\psi_t - (1 + \psi_x^2)^{1/2} = \epsilon \frac{\psi_{xx}}{1 + \psi_x^2}. \quad (6)$$



(a)  $F = 1$

(b)  $F = 1 - 0.25\kappa$

**Figure 1** Entropy solution is the limit of viscous solutions.

The solution to the same initial-value problem with this curvature-driven speed function is shown in Figure 1*b*; one can see that the solution indeed remains smooth.

From a theoretical point of view, it can be shown that the limit as the curvature term goes to zero of the smooth solutions is in fact the entropy-satisfying weak solution shown above. The constant-speed front-propagation initial value PDE given above is a special case of a Hamilton-Jacobi equation, and the general theory of “viscosity” solutions developed by Crandall & Lions (1983, 1984) shows that the limiting case of a Hamilton-Jacobi equation with smoothing right-hand side is the constant-speed entropy case.

**LINKS WITH HYPERBOLIC-CONSERVATION LAWS** We now differentiate both sides of Equation 6 to produce an evolution equation for the slope  $u = d\psi/dx$  of the propagating front, namely,

$$u_t + [-(1 + u^2)^{1/2}]_x = \epsilon \left[ \frac{u_x}{1 + u^2} \right]_x. \quad (7)$$

Thus, following Sethian (1987), the derivative of the curvature-modified equation for the changing height  $\psi$  looks like some form of a viscous hyperbolic-conservation law, with  $G(u) = -(1 + u^2)^{1/2}$  for the propagating slope  $u$ . Hyperbolic-conservation laws of this form have been studied in considerable detail, and the entropy condition (Sethian 1982) is equivalent to the one for propagating shocks there.

Given this connection, the next step in the development of PDE-based interface advancement techniques is to exploit the considerable numerical technology for hyperbolic-conservation laws to tackle front propagation itself, as suggested by Sethian (1987). In such problems, schemes are specifically designed to construct entropy-satisfying limiting solutions and maintain sharp discontinuities wherever possible; these goals are required to keep fluid variables such as pressure from oscillating and to make sure that discontinuities are not smeared out. This is equally important in the tracking of interfaces, in which one wants corners to remain sharp and to accurately track intricate development.

## Level Set Methods

**FORMULATION** The above discussion focused on curves that remain graphs. Two pivotal aspects of the Osher-Sethian (1988) approach are the embedding of the interface in a higher-dimensional function, allowing the implicit framework to embrace curves that do not remain graphs and that change topology, and the development of multidimensional upwind schemes to approximate the relevant gradients. Here, we follow with little change the discussion given by Sethian (2001).

Level set methods rely on two central embeddings: first, the embedding of the interface as the zero-level set of a higher dimensional function, and second, the

embedding (or extension) of the interface's velocity to this higher dimensional level set function. More precisely, given a moving closed hypersurface  $\Gamma(t)$ , that is,  $\Gamma(t=0): [0, \infty) \rightarrow R^N$ , propagating with a speed  $F$  in its normal direction, we wish to produce an Eulerian formulation for the motion of the hypersurface propagating along its normal direction with speed  $F$ , where  $F$  can be a function of various arguments, including the curvature, normal direction, etc. Let  $\pm d$  be the signed distance to the interface. If this propagating interface is embedded as the zero-level set of a higher dimensional function  $\phi$ , that is, let  $\phi(x, 0)$ , where  $x \in R^N$  is defined by

$$\phi(x, 0) = \pm d, \quad (8)$$

then an initial-value PDE can be obtained for the evolution of  $\phi$ , namely

$$\phi_t + F|\nabla\phi| = 0 \quad (9)$$

$$\phi(x, 0) \text{ given.} \quad (10)$$

This is the level set implicit formulation of front propagation taken by Osher & Sethian (1988).

There are certain advantages associated with this perspective. First, it is unchanged in higher dimensions, that is, for surfaces propagating in three dimensions and higher. Second, topological changes in the evolving front  $\Gamma$  are handled naturally; the position of the front at time  $t$  is given by the zero-level set  $\phi(x, y, t) = 0$  of the evolving level set function. This set need not be connected and can break and merge as  $t$  advances. Third, terms in the speed function  $F$  involving geometric quantities such as the normal vector  $\mathbf{n}$  and the curvature  $\kappa$  may be easily approximated through the use of derivative operators applied to the level set function, that is,

$$\mathbf{n} = \frac{\nabla\phi}{|\nabla\phi|} \quad \text{and} \quad \kappa = \nabla \cdot \frac{\nabla\phi}{|\nabla\phi|}.$$

Fourth, the upwind finite-difference technology for hyperbolic-conservation laws may be used to approximate the gradient operators.

**APPROXIMATION SCHEMES** Entropy-satisfying upwind viscosity schemes for this initial-value formulation were introduced by Osher & Sethian (1988). One of the simplest first-order schemes for Equation 9 in two-space dimensions is given by

$$\phi_{ij}^{n+1} = \phi_{ij}^n - \Delta t [\max(F_{ij}, 0)\nabla^+ + \min(F_{ij}, 0)\nabla^-], \quad (11)$$

where

$$\nabla^+ = \left[ \frac{\max(D_{ij}^{-x}, 0)^2 + \min(D_{ij}^{+x}, 0)^2 + \max(D_{ij}^{-y}, 0)^2 + \min(D_{ij}^{+y}, 0)^2}{2} \right]^{1/2}$$

and

$$\nabla^- = \left[ \frac{\max(D_{ij}^{+x}, 0)^2 + \min(D_{ij}^{-x}, 0)^2 + \max(D_{ij}^{+y}, 0)^2 + \min(D_{ij}^{-y}, 0)^2}{4} \right]^{1/2}.$$

Higher-order schemes are available: see Osher & Sethian (1988) and the schemes for nonconvex flux laws developed by Osher & Shu (1991).

## NUMERICAL ISSUES: EFFICIENCY, ADAPTIVITY, AND ACCURACY

### Limiting Computational Labor: The Narrow-Band Approach

The above implicit representation tracks all the level sets throughout the entire computational domain, even though interest is really confined only to the zero-level set itself corresponding to the interface. We can estimate an operation count for this method as follows: Assume a three-dimensional calculation, and thus with  $N$  grid points in each direction, we have  $N^3$  points in the mesh. To advance a front throughout the entire domain requires roughly  $N$  steps, leading to an  $O(N^4)$  calculation. This clearly is wasteful, since it requires moving all the level sets, some very far from the region of interest.

Adalsteinsson & Sethian (1995a) introduced the idea of the narrow-band approach, which limits labor to a thin region around the zero-level set; this work was inspired by the work of Chopp (1993). For example, in the above estimate, this means that the operation count is reduced to  $O(N^3 * k)$ , where  $k$  is the width of this narrow band. The savings are substantial; use of narrow-band-type methods leads to tractable three-dimensional simulations. For details, see Adalsteinsson & Sethian (1995a); see also Peng et al. (1999a).

### Construction of Extension Velocities

The implicit embedding inherent in the level set approach means that the velocity  $F$  that transports the interface must have meaning throughout the computational domain, not just on the front itself. Even with the use of the narrow-band approach, one must be able to construct an extension velocity that advances the neighboring level sets, not just the zero-level set.

How should one choose such an extension velocity? In some physical problems, such as those in fluid calculations, the velocity field may have a natural meaning away from the interface; in other simulations, for example, those in materials sciences such as semiconductor-profile evolution, the profile evolution law has no real meaning elsewhere, and a suitable extension must be devised.

As examples, Sethian & Strain (1992) devised a boundary integral formulation for dendritic solidification, which they developed both on and off the front to provide an extension velocity. The two-phase flow simulations of Sussman et al.

(1994) and Chang et al. (1996) built extension velocities from the underlying fluid velocities; these are described in some detail below. In turbulent-combustion calculations, Rhee et al. (1995) built an extension velocity using an underlying elliptic PDE coupled to a source term along the interface. In a different solidification approach, Chen et al. (1997) worked directly with the PDEs and built an extension velocity by solving an advection equation in each component.

The only real requirements for an extension velocity are that it be defined away from the interface and that it smoothly approach the prescribed interface velocity as the zero-level set is approached. Malladi et al. (1995) introduced the idea of building an extension velocity at each point in the domain by extracting the prescribed value at the closest point on the front. This idea can be used to obtain a general way of constructing extension velocities as follows: Suppose the extension velocity, which we call  $F_{\text{ext}}$ , satisfies the following:

$$\nabla F_{\text{ext}} \cdot \nabla \phi = 0. \quad (12)$$

It is straightforward (see Zhao et al. 1996) to show that under this velocity field the level set function  $\phi$  remains the signed-distance function for all time, assuming that both  $F$  and  $\phi$  are smooth. Thus, at least theoretically, no bunching or stretching of neighboring level sets can occur. To obtain the solution of Equation 12, there are three different approaches. The first such approach was suggested by Malladi et al. (1995) in their work on shape segmentation; they find the closest point on the front and extrapolate that velocity to the given grid point. This can be thought of as a method of characteristics solution to the underlying PDEs.

The second approach converts Equation 12 into the time-dependent problem:

$$\frac{\partial F_{\text{ext}}}{\partial t} + \text{sign}(\phi) \frac{\nabla \phi}{|\nabla \phi|} \cdot \nabla F_{\text{ext}} = 0. \quad (13)$$

The above equation is a hyperbolic equation whose characteristics point outward from the interface in the normal direction. Thus, as one solves Equation 13, information is carried from the interface into the rest of the domain. This idea was introduced by Chen et al. (1997) and has been used and further developed by Zhao et al. (1996) and Peng et al. (1999a).

The third approach to solve Equation 12, introduced by Adalsteinsson & Sethian (1999), takes a two-tiered approach:

- First, given the level set function at time  $n$ , one produces a signed-distance function  $\tilde{\phi}_{ij}^n$  around the zero-level set (see below).
- Simultaneously, and in tandem, one solves the associated extension equation for  $F_{\text{ext}}$  satisfying Equation 12.

This is what is used to update the front. Finally, we note that in this construction, the signed-distance function need not replace the one that represents the level set interface.



## Initialization, Reinitialization, and Solving for Extension Velocities

In many situations it is preferable or necessary that the level set function be set to the signed-distance function (see Equation 8). The reasons for this are threefold. First, narrow-band methods and velocity-extension constructions are more accurate when the signed-distance function is used. Second, in applications where the interface is a given thickness, using a signed-distance function for the level set function ensures that the interface has a fixed thickness. Third, using a signed-distance function indicates that the level set function will be well behaved near the interface.

It is not difficult to initialize the level set function to be the distance function; however, under the evolution of Equation 9, it will not necessarily remain so. Therefore, at later times in the computation, one must replace the level set function by a signed-distance function without changing its zero-level set. When this is performed at the beginning of the calculation, it is called initialization; when performed during the course of the calculation, it is referred to as reinitialization. The first work to recognize and exploit the value of reinitialization was by Chopp (1993), who used a direct approach.

There are several ways to perform this step. One, of course, is a straightforward approach; simply stand at each computational mesh point and find the signed distance to the front; however, this can be time-consuming. A different technique was introduced by Sussman et al. (1994), based on an observation of J.M. Morel. Its virtue is that the level set function is reinitialized without explicitly finding the zero-level set; the idea in this approach is to iterate on the equation

$$\phi_t = \text{sign}(\phi)(1 - |\nabla\phi|) \quad (14)$$

until convergence is reached, and the converged result will approximate the signed-distance function. It should be noted that when solving Equation 14, the reinitialization starts at the interface and moves outward. Sussman & Fatemi (1999) and Russo & Smereka (2000b) have made improvements in computing solutions to Equation 14. Another approach that also does not require explicitly finding the interface comes from running the time-dependent level set method forward and backward in time with unit speed and measuring the crossing times at each grid point, which is then equivalent to finding the signed distance; for details, see (Sethian 1994, 1996b).

An efficient approach for reinitialization problems is obtained through the use of fast, Dijkstra-like methods to solve the Eikonal equation. Taking an optimal-control-minimization perspective, Tsitsiklis (1995) decoupled a control-theoretic discretization to develop the first such one-pass Dijkstra-like viscosity-satisfying  $O(N \log N)$  method for solving the Eikonal equation. By examining the limiting case of narrow-band methods (Adalsteinsson & Sethian 1995a) as the bandwidth went to one cell, Sethian developed “fast marching methods” (Sethian 1996a, 1999b), which are Dijkstra-like viscosity-satisfying  $O(N \log N)$  finite-difference schemes based on upwind hyperbolic operators to approximate the gradient; this

approach was used to obtain higher order schemes and schemes on unstructured meshes; one particular first-order version yields the same numerical values as Tsitsiklis' control-theoretic approach. We do not go into details here, and we refer the interested reader to the above references; see Kimmel & Sethian (1998) for an unstructured mesh version and Helmsen et al. (1996) for a comparison of a similar approach with volume-of-fluid techniques and Sethian & Vladimirsky (2001) for an extension of these Dijkstra-like ideas to anisotropic-front propagation and general optimal control.

Armed with these techniques, Adalsteinsson & Sethian (1999) extended the fast marching methodology to allow the construction of solutions to the extension-velocity equation. The basic idea is to replace the derivatives in Equation 12 with upwind operators. In the same manner that fast marching methods systematically construct the signed-distance function by marching the solution away from the interface, their approach uses the newly constructed signed-distance values to systematically march the extension-velocity values themselves away from the values prescribed on the interface.

As an example of a first-order technique, assume that  $(i + 1, j)$  and  $(i, j - 1)$  are the points that are used in updating the distance; if  $v$  is the new extension value, it then has to satisfy an upwind version of Equation 12, namely,

$$\left( \frac{\phi_{i+1,j}^{\text{temp}} - \phi_{i,j}^{\text{temp}}}{h}, \frac{\phi_{i,j}^{\text{temp}} - \phi_{i,j-1}^{\text{temp}}}{h} \right) \cdot \left( \frac{F_{i+1,j} - v}{h}, \frac{v - F_{i,j-1}}{h} \right) = 0.$$

Since  $(i + 1, j)$  and  $(i, j - 1)$  are known,  $F$  is defined at those points, and this equation can be solved with respect to  $v$  to produce the extension velocity.

## Additional Numerical Comments and Recent Developments

There are some additional issues involved in the practical implementation of level set methods. To begin, one should try to steer clear of reinitializing too often, since reinitialization tends to generate some error in the position of the front, and these errors can lead to inaccuracy. Second, the use of extension velocities that satisfy the above equation have the considerable virtue that the signed-distance function is maintained; this greatly helps avoid unnecessary mass loss during long calculations. Third, poor programming of reinitialization schemes, adaptive strategies, and extension schemes can easily render an efficient algorithm inefficient. We refer the interested reader to the above references for details.

We note several recent developments on level set methods. First, in a series of papers, Strain (1999a,b,c) has developed semi-Lagrangian level set methods. Work on triple points and their motion was developed by Merriman et al. (1994); Smith et al. (2001) have made some recent contributions using a projection view to automatically enforce a seamless level set representation with no fix required. A highly accurate way of reinitializing level set functions using bi-cubic splines was introduced and developed recently by Chopp (2001). Finally, we mention that Burchard et al. (2001) have developed a level set method for moving curves in three dimensions using two level set functions.

## Advantages and Disadvantages of Level Sets

In addition to level set methods, other choices for interface propagation include front tracking (see, for example, Glimm et al. 2000 and Tryggvason et al. 2001), volume-of-fluid methods (see, for example, Scardovelli & Zaleski 1999), and phase-field methods (see, for example Lowengrub & Truskinovsky 1998).

While phase-field methods and level set methods have similarities, there is a nontrivial difference. In level set methods, the choice of level set function is somewhat arbitrary. In phase-field methods, the exact profile of the phase function is important in obtaining the correct interface motion. Advantages of both phase-field and level set methods include (a) they are able to compute geometric quantities easily, (b) many codes can be converted from two to three dimensions quite quickly (this may be more time-consuming for front-tracking and volume-of-fluid methods), and (c) both methods handle topology changes easily. However, we note an important caveat: unresolved flows can exhibit a merger or breakup that may not be physical.

In phase-field representations, the phase function changes quickly near the interface and hence must be well resolved. As a consequence, one needs a large number of grid points near the interface. In some special situations, recent developments in phase-field asymptotics have improved this situation (Karma & Rappel 1998). In problems such as the Stefan problem (see, for example, Wheeler et al. 1993) and binary alloys (see, for example, Warren & Boettinger 1995) phase-field methods have certain aspects that make them preferable to level set methods. A level set approach would require solving the heat equation in a complex domain with Dirichlet boundary conditions on the interface, then computing the jump in the normal derivative of the temperature, and then extending this to the region around the front. None of this is necessary in a phase-field approach, but phase-field methods have difficulties of their own. First, one must develop a phase-field model for a given sharp-interface model, then obtain a relationship between the parameters in the phase-field model and the sharp interface model. We note that the development of this relation typically involves a nontrivial asymptotic analysis.

One considerable advantage of volume-of-fluid methods in fluid-interface simulations is that they conserve mass well. Nevertheless, spurious bubbles and drops may be created (Lafaurie et al. 1994), the reconstruction of the interface from the volume fractions is not simple, and computation of geometric quantities such as curvature is not straightforward. Work of Bourlioux (1995) and Sussman & Puckett (2000) have combined the best of volume-of-fluid methods and level set methods.

The principal advantage of front-tracking algorithms is their inherent accuracy, in part due to the ability to use a large number of grid points on the interface. In addition, topological changes do not occur without explicit action; hence, unphysical numerical reconnection does not occur. For multiphase flow problems, front-tracking methods provide accurate and robust solutions. Two major handicaps include the difficulty of including topological change without additional work, and, for geometric problems, issues of numerical instabilities as discussed

in Sethian (1985) and Osher & Sethian (1988). In some cases, this instability can be removed by repeatedly re-parameterizing the interface.

We point out that front-tracking, volume-of-fluid and level set methods are all sharp-interface methods. This indicates that at topology changes the underlying velocity field must lose smoothness, and uniqueness of particle trajectories is lost. In level set and volume-of-fluid methods this issue is dealt with by using viscosity solutions. In the case of front tracking, this is handled by numerical surgery. This issue is not present with phase-field methods because the equation of motion for the phase function is not a hyperbolic equation. It is not clear that any of these approaches is physically correct at a topological change.

## TWO-PHASE FLOWS

One very important class of free-interface problems occurs with two immiscible and incompressible fluids such as air and water at low Mach numbers. This type of problem has been computed using a number of approaches, including front tracking and volume-of-fluid methods. In this section, we describe how to compute the motion of two immiscible fluids that are governed by the incompressible Navier-Stokes equation using level set methods as introduced by Sussman et al. (1994). Our starting point is the equations of motion and the boundary conditions:

$$\begin{aligned}\rho_\ell \frac{D\mathbf{u}_\ell}{Dt} &= -\nabla p_\ell + 2\mu_\ell \nabla \cdot \mathcal{D}_\ell + \rho_\ell \mathbf{g}, \quad \nabla \cdot \mathbf{u}_\ell = 0, \quad \mathbf{x} \in \text{the liquid}, \\ \rho_g \frac{D\mathbf{u}_g}{Dt} &= -\nabla p_g + 2\mu_g \nabla \cdot \mathcal{D}_g + \rho_g \mathbf{g}, \quad \nabla \cdot \mathbf{u}_g = 0, \quad \mathbf{x} \in \text{the gas},\end{aligned}\quad (15)$$

where  $\mathbf{u}$  is the velocity,  $p$  is the pressure,  $\rho$  is the density, and  $\mu$  is the viscosity of the fluid. The subscripts  $\ell$  and  $g$  denote the liquid and the gas phase, respectively.  $D/Dt$  is the material derivative,  $\mathcal{D}$  is the rate of deformation tensor, and  $\mathbf{g}$  is the acceleration due to gravity. The boundary conditions at the interface,  $\Gamma$ , between the phases are:

$$(2\mu_\ell \mathcal{D} - 2\mu_g \mathcal{D}) \cdot \mathbf{n} = (p_\ell - p_g + \sigma \kappa) \mathbf{n} \quad \text{and} \quad \mathbf{u}_\ell = \mathbf{u}_g, \quad \mathbf{x} \in \Gamma, \quad (16)$$

where  $\mathbf{n}$  is the unit normal of the interface drawn outward from the gas to the liquid,  $\kappa = \nabla \cdot \mathbf{n}$  is the curvature of the interface, and  $\sigma$  is the coefficient of surface tension. For more details see, for example, Batchelor (1967).

Now we make two definitions, namely,

$$\mathbf{u} = \begin{cases} \mathbf{u}_\ell & \mathbf{x} \in \text{the liquid} \\ \mathbf{u}_g & \mathbf{x} \in \text{the gas}, \end{cases} \quad \text{and} \quad \rho = \begin{cases} \rho_\ell & \mathbf{x} \in \text{the liquid} \\ \rho_g & \mathbf{x} \in \text{the gas}. \end{cases}$$

$\mu$  is defined in analogous fashion. The system of equations given by Equation 15 and the boundary condition (Equation 16) can be combined into the following:

$$\rho \frac{D\mathbf{u}}{Dt} = -\nabla p + \nabla \cdot (2\mu \mathcal{D}) - \sigma \kappa \delta(d) \mathbf{n} + \rho \mathbf{g}, \quad \nabla \cdot \mathbf{u} = 0, \quad \mathbf{x} \in \Omega, \quad (17)$$

where  $\Omega$  is the domain containing both fluids and  $\delta$  is the Dirac delta function.  $d$  is the signed-distance function from the interface, which is defined as follows: at a point  $\mathbf{x}$  in liquid,  $d$  is the distance to the closest point on the interface. In the gas,  $d$  is the negative of this quantity. The idea of incorporating surface tension as a force concentrated on the interface appears to be due to Peskin (1977). The form above, however, comes from Unverdi & Tryggvason (1992). A derivation of Equation 17 can be found in Chang et al. (1996) and Smereka (1996).

## Density-Weighted Divergence-Free Projection

In order to enforce the incompressibility condition, we must introduce the density-weighted divergence-free projection operator. To begin, we let  $\rho(\mathbf{x})$  be a density function and  $\mathbf{f}(\mathbf{x})$  be an arbitrary vector field defined on  $\Omega$ . Then the weighted divergence-free projection of  $\mathbf{f}$ , denoted  $\mathbf{u}$ , is defined as

$$\mathbf{u} = \frac{1}{\rho} \nabla p - \mathbf{f}, \quad (18)$$

with  $\mathbf{u} \cdot \mathbf{n} = 0$  on  $\partial\Omega$ . Since  $\nabla \cdot \mathbf{u} = 0$ ,  $p$  must then satisfy the following elliptic equation:

$$\nabla \cdot \left( \frac{1}{\rho} \nabla p \right) = \nabla \cdot \mathbf{f}, \quad \text{with} \quad \frac{\partial p}{\partial n} = \mathbf{f} \cdot \mathbf{n} \text{ on } \partial\Omega. \quad (19)$$

We denote the weighted projection by  $P_\rho$ ; therefore  $\mathbf{u} = P_\rho(\mathbf{f})$ . We observe that  $P_\rho(\frac{1}{\rho} \nabla q) = 0$  where  $q$  is any scalar field. It is then clear that we can eliminate the pressure from Equation 17 by applying the weighted divergence-free projection operator.

## Level Set Formulation

We introduce the level set function  $\phi$ , the zero-level set of which is the gas-liquid interface:

$$\Gamma = \{\mathbf{x} | \phi(\mathbf{x}, t) = 0\}.$$

We also take  $\phi < 0$  in the gas region and  $\phi > 0$  in the liquid region. As discussed earlier, the unit normal and curvature on the interface liquid can be easily expressed in terms of  $\phi(\mathbf{x}, t)$ . The density and viscosity are constant in each fluid and take on two different values depending on the sign of  $\phi$ ; hence, we may write

$$\rho(\phi) = \rho_g + (\rho_\ell - \rho_g)H(\phi) \quad \text{and} \quad \mu(\phi) = \mu_g + (\mu_\ell - \mu_g)H(\phi), \quad (20)$$

where  $H(\phi)$  is the Heaviside function given by

$$H(\phi) = \begin{cases} 0 & \text{if } \phi < 0 \\ \frac{1}{2} & \text{if } \phi = 0 \\ 1 & \text{if } \phi > 0. \end{cases}$$

Because the interface moves with the fluid particles, the evolution of  $\phi$  is then given by

$$\frac{\partial \phi}{\partial t} + \mathbf{u} \cdot \nabla \phi = 0. \quad (21)$$

## Thick Interfaces

The sharp changes in  $\rho$  across the front can present numerical difficulties. To alleviate these problems, we give the interface a fixed thickness proportional to the spatial-mesh size. This allows us to replace  $\rho(\phi)$  by a smoothed density,  $\rho_\varepsilon(\phi)$ , which is given by Equation 20 with  $H$  replaced by

$$H_\varepsilon(\phi) = \begin{cases} 0 & \text{if } \phi < -\varepsilon \\ \frac{1}{2} \left[ 1 + \frac{\phi}{\varepsilon} + \frac{1}{\pi} \sin(\pi \phi / \varepsilon) \right] & \text{if } |\phi| \leq \varepsilon \\ 1 & \text{if } \phi > \varepsilon. \end{cases} \quad (22)$$

In this way the interface now has a thickness of approximately  $\frac{2\varepsilon}{|\nabla \phi|}$ . The smoothed or mollified delta function is

$$\delta_\varepsilon(\phi) = \frac{dH_\varepsilon}{d\phi}. \quad (23)$$

If we replace  $\rho$ ,  $\mu$ , and  $\delta$  by their smoothed counterparts, then Equation 17 becomes

$$\frac{D\mathbf{u}}{Dt} = \frac{1}{\rho_\varepsilon(\phi)} (-\nabla p + \nabla \cdot (2\mu_\varepsilon(\phi)\mathcal{D}) - \sigma \kappa \delta_\varepsilon(\phi) \nabla \phi) + \mathbf{g}. \quad (24)$$

The Navier-Stokes equations for two-fluid flows was written in similar form by Unverdi & Tryggvason (1992). The form of the surface tension we use here is due to Brackbill et al. (1992) and Chang et al. (1996).

In our algorithm, the front must have a uniform thickness; consequently, we must have  $|\nabla \phi| = 1$  when  $|\phi| \leq \varepsilon$ . A function that has this property is a signed-distance function near the front. It is clear that we can initialize  $\phi$  in this way, but under the evolution of Equation 21, it will not remain so. Therefore, one must reinitialize  $\phi$  so that it remains a distance function near the front as the computation proceeds. For more details, the reader is referred to Sussman et al. (1994, 1998, 1999), Sussman & Smereka (1997), and Sethian & Yu (2002).

## Numerical Issues

There are three main numerical issues when computing these equations. They are the projection step, spatial discretization, and time discretization.

**THE PROJECTION OPERATOR** One crucial step in the numerical simulation of incompressible flows is the computation of the projection step. This entails enforcing

the incompressibility condition ( $\nabla \cdot \mathbf{u} = 0$ ). Projection methods, introduced by Chorin (1968), are well-studied techniques. Computing the projection step entails first solving an elliptic equation with Neumann boundary conditions (Equation 19) and then computing a gradient (Equation 18). In Chorin's formulation (Chorin 1968), pressure and velocity are defined at nodes and central differences are used. Chorin then chooses the stencil for Equations 18 and 19 so that the velocity field is exactly discretely divergence free; hence, this is called an exact projection. The stencil for this exact projection is an expanded five-point stencil. This can give rise to numerical difficulties. One way to remove some of these difficulties is to replace the expanded five-point stencil by the regular five-point stencil (Lai 1993). The resulting velocity field is only approximately discretely divergence free. This method is found to work well except when there are very large differences in density between the two phases as in air and water (M. Sussman, personal communication).

Another approach is to use the marker and cell (MAC) projection (Harlow & Welch 1965). In this formulation, the pressure is defined at cell centers and velocities are defined at cell edges. Therefore, the different velocity components are defined on different grids. In this approach, the velocity field can be made discretely divergence free. However, as pointed out by Almgren et al. (1996), because the velocity components are on different grids the implementation of high-order upwind methods for the convection terms is difficult.

Bell et al. (1989) introduced a projection method that is an exact projection, has a compact stencil, and has velocity variables on the same grid. This projection method was extended to variable-density flows by Bell & Marcus (1992). In the context of level set computations, Sussman et al. (1994, 1998) and Sussman & Smereka (1997) used this formulation for two-dimensional and three-dimensional axisymmetric flows. This projection method was found to behave extremely well. Its disadvantage is that it is based on a stream-function formulation and consequently becomes more expensive in three dimensions. This is because one needs to use a vector potential and solve three elliptic equations. Nevertheless, given the advantages that this approach offers, it might be worth exploring this method for three-dimensional two-phase flow problems.

Almgren et al. (1996) and Puckett et al. (1997) introduced a new approach for computing the projection operator. In this approach, the pressure is defined at the cell corners and the velocities are defined at the cell centers. The authors used an approximate projection method resulting in a compact nine-point stencil for the Laplacian. Since the velocities are defined on the same grid, with relative ease one can develop high-order upwind methods for the convection terms. This approach also has advantages when using adaptive mesh refinement (Almgren et al. 1998). Sussman et al. (1999) and Sussman & Puckett (2000) have adopted this method for their computations.

**SPATIAL DISCRETIZATION** There are several different types of terms that need to be discretized. First, we consider the convective terms given by  $\mathbf{u} \cdot \nabla \mathbf{u}$  and  $\mathbf{u} \cdot \nabla \phi$ .

The basic strategy is upwinding; one simple upwind approach is given by

$$c \frac{\partial u}{\partial x} = \begin{cases} c \frac{u_{i-1} - u_i}{h} & \text{if } c > 0 \\ c \frac{u_{i+1} - u_i}{h} & \text{if } c < 0. \end{cases} \quad (25)$$

The above algorithm is stable; unfortunately, it is only first order accurate. One successful approach to providing high order accurate approximations for these convective terms is to use techniques from numerical algorithms for conservation laws. The essential idea is to use a larger stencil to gain accuracy while ensuring that the conservation property and upwinding are maintained. In addition these schemes are designed to minimize unphysical oscillations. See, for example, Colella (1985, 1990), Osher & Sethian (1988), Osher & Shu (1991), Shu & Osher (1988, 1989), Harten et al. (1987), Harten & Osher (1987). Even though there is no shock formation in incompressible fluids, these schemes have been found to be quite useful in level set computations. In particular they suppress unphysical oscillations that can occur near the interface.

Both the viscosity and surface tension terms are approximated using central difference approximations. Additionally, we note that the projection of a delta function is required in the evaluation of the surface tension term. The most singular part of this term is a gradient term, which indicates that it should be naturally eliminated by the projection operator. There are two ways to make sure this happens correctly. The first approach is to rewrite the surface tension term and explicitly remove the gradient term (Sussman et al. 1994, 1998). The second approach is to make sure that the discrete form of the projection operator eliminates discrete gradient terms.

**TEMPORAL DISCRETIZATION** There are two basic methods to perform time advancement. The first is to apply the projection operator to Equation 24, thereby eliminating the pressure term, view it as large system of ordinary differential equations (ODE), and use standard ODE solvers. This was the approach taken by Sussman et al. (1994, 1997, 1998). Its advantage is that one can obtain high-order methods (in time) easily. The disadvantage is that, if the viscosity is large enough, the method can become stiff, and one must use small time steps to maintain stability. Another approach is to use a fractional-step method (Chorin 1969, Kim & Moin 1985) and solve the viscous term implicitly. This approach can lead to second-order accurate schemes, but it seems difficult to extend them to higher order. A new fractional step was developed by Bell et al. (1989) to allow the incorporation of second-order Godunov methods. Their approach was adopted by Puckett et al. (1997), Sussman et al. (1999), and Sussman & Puckett (2000).

## Recent Developments


Zhao et al. (1996) developed level set technique for multiphase flows where the equations of motion can be deduced from a variational formulation. The fact that



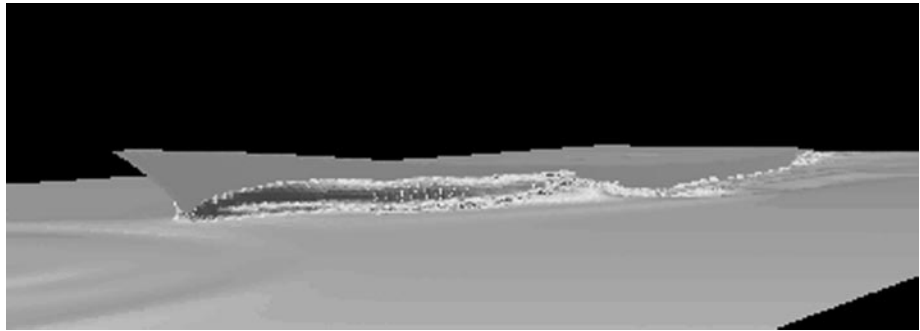
the two phases cannot occupy the same physical location was incorporated as a constraint. This idea was used to study the behavior of bubbles and drops by Zhao et al. (1998). The authors considered only surface-tension effects, and the time evolution of the bubbles and drops are valid only if the surface-tension effects dominate all other physical effects such as fluid inertia, viscosity, and internal circulation; nevertheless, the obtained equilibrium shapes are physically accurate.

In the area of incompressible two-phase flows, there have been some interesting recent developments. One of these concerns mass loss. One of the problems faced with level set methods for incompressible two-phase flows is that they tend to lose mass, despite serious efforts (Sussman et al. 1998, 1999). One recent improvement in this direction is the development of a coupled level set/volume-of-fluid method by Bourlioux (1995) and Sussman & Puckett (2000). An example of two rising bubbles from Sussman & Puckett (2000) is shown in Figure 2. This method seems to conserve mass almost as well as volume-of-fluid methods without the creation of artificial drops and bubbles (called flotsam by the volume-of-fluid practitioners, see, for example, the review article by Scardovelli & Zaleski 1999). In addition, owing to the level set representation of the interface, surface tension effects are much easier to incorporate. Overall this seems to be an extremely promising method. This method has been used to simulate droplet formation in inkjet printers by Aleinov et al. (1999) and compute the wake of a ship by Sussman & Dommermuth (2000). Examples of this work are shown in Figures 3 and 4.

Another development is attributed to Kang et al. (2000). In their formulation, they do not smooth the density or viscosity. Instead, they keep the interface sharp and are thus faced with a more difficult elliptic problem; this is then solved with a boundary condition capturing method developed by Liu et al. (2000), whose work is closely related to work by Mayo (1992) and Hou et al. (1997). Level set methods have been developed for two-fluid flows where one of the fluids is compressible and the other is incompressible by Caiden et al. (2001) and M. Sussman (submitted



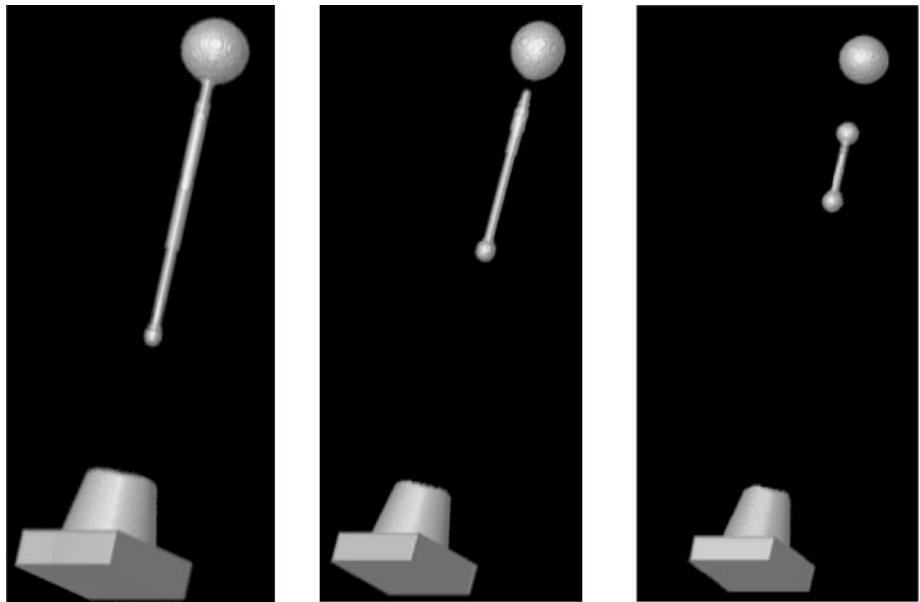
**Figure 2** Evolution of two bubbles. From Sussman & Puckett (2000).



**Figure 3** Computation of a ship wake. From Sussman & Dommermuth (2000).

for publication). In addition, Son & Dhir (1998) have developed a level set method for boiling liquids.

Enright et al. (2001) have introduced the particle–level set method where in addition to the level set function, the authors also solve for the motion of a large number of particles that have been “released” near the interface. Because these particles move with the same velocity as the the level set function, they should



$t=52$  microseconds.

$t=69$  microseconds.

$t=81$  microseconds.

**Figure 4** Evolution of an inkjet. From Aleinov et al. (1999).

not cross the zero-level set. By checking for particles that cross owing to numerical inaccuracies, the authors reconstruct the level set function. Considerable improvement in mass conservation is obtained.

## Compressible Two-Phase Flows

In many applications, two different compressible fluids are separated by a sharp interface; in most cases, the two fluids will have different equations of state. There has been considerable work in this direction using front tracking; see, for example, Chern & Colella (1987), Glimm et al. (1981, 1998, 2000, 2001), and LeVeque & Shyu (1996). As examples, Glimm et al. (1998, 2000) have presented some very impressive three-dimensional calculations of the compressible Rayleigh-Taylor instability. Near the interface, Glimm and coworkers introduce ghost cells and solve a Riemann problem at the interface, which is then used to fill the ghost cells on either side of the interface. We refer the reader to the references for a series of calculations using these techniques.

Level set methods for compressible flow include the early work by Mulder et al. (1992); the authors used the compressible Euler equations with the equation of state for an ideal gas. A sharp interface was assumed, which separated gases with two different adiabatic exponents, and the Euler equations were amended to include a level set equation written in conservation form. Karni (1994, 1996) showed that this algorithm produces unphysical oscillations. She showed that these oscillations arise because discretizations in conservation form fail to give the correct jump conditions at the interface between the two gases. In the case of the compressible Euler equation, the pressure should be continuous at the interface; however, any discrete conservative formulation will disrupt this jump condition and cause oscillations (see also Abgrall & Karni 2001a).

To eliminate these oscillations, Karni (1994, 1996) made the bold move of giving up the conservative form of the finite-difference scheme at the interface between the two gases. The conservation form was maintained elsewhere, thus ensuring that shock waves will be computed correctly. Quirk & Karni (1996) used this method to compute the interaction of a shock wave in air with a helium bubble.

An important development that also circumvented these problems is called the ghost-fluid method (Fedkiw 1999, Fedkiw et al. 1999a). The basic idea of this method is based on the observation (for the compressible Euler equations) that at the interface between the two gases, the normal velocity and pressure are continuous, whereas the entropy can be discontinuous. In the ghost-fluid method, one introduces ghost fluids on either side of the interface. Because pressure and normal velocity are continuous across the interface, the ghost fluids have the same pressure and normal velocity of the actual fluid. The entropy of the ghost fluid is determined by extrapolating the entropy across the interface. One then solves the equations of motion using any standard method for conservation laws for both the actual fluid and the ghost fluid. Because the interface is tracked using a level set function, one can use it to determine which fluid is real and which is

ghost. In this approach, the entropy is not smeared across the interface; hence, pressure oscillations are prevented. We note that this method also does not satisfy conservation near the interface.

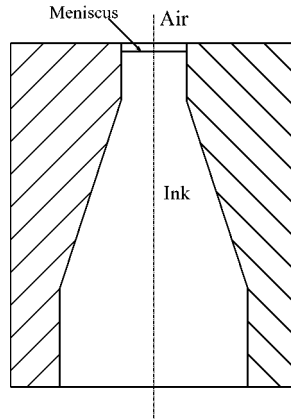
Advantages of the ghost-fluid method include that it is easy to implement, appears to be robust, and can handle fluid mixtures with extremely different equations of state. The method extends easily to higher space dimensions because one can use velocity-extension methods to fill the ghost cells with the ghost fluid. We note that rather than solve a Riemann problem at the interface, which is then used to fill ghost cells, as was done by Glimm et al. (1981, 2001) and discussed above, the ghost-fluid method uses extrapolation based on the jump condition at the interface. This extrapolation procedure is easy because the interface has a level set representation; however, the solution of the Riemann problem is not as simple. It should be noted that the application of the ghost-fluid method in Fedkiw et al. (1999b) requires the solution of a Riemann problem, not to fill ghost cells, but instead to compute shock speeds.

The ghost-fluid method has been extended to problems relating to deflagration and combustion by Fedkiw et al. (1999b), and more recently Abgrall & Karni (2001b) developed a different approach that has some similarities to the ghost-fluid method and also has been incorporated in a level set framework. Additionally, we note that in its simplest implementation, one must have two copies of the solution everywhere. However, all that is really needed is a ghost fluid in a few cells on either side of the interface. This can be accomplished by using narrow-band methods (see Adalsteinsson & Sethian 1995a and Peng et al. 1999a).

Finally, we note that there has been a series of combustion calculations using level set methods. In fact, the first coupling of level set methods to projection methods was the cold-flame calculations of Zhu & Sethian (1992); here, a single-step premixed flame model was assumed in which flame propagation affected the underlying hydrodynamics through expansion, but fluid mechanical effects were not allowed to alter the flame speed. These were followed by the flame-holder calculations of Rhee et al. (1995), in which the volume expansion along the burning flame front affected the fluid velocity in a chamber through an elliptic source term, which in turn created a pressure field and hydrodynamic field that affected the combustion dynamics. Other level set combustion calculations include the work of Zhu & Ronney (1995).

## Example Application: The Design of Inkjet Printheads

As an example of the applicability of these techniques, we discuss in some detail recent work on using two-phase level set calculations to simulate the fluid dynamics of inkjet printheads. The first such calculation, using a combination of level set methods and projection methods in droplet formation in inkjet printers, is due to Aleinov et al. (1999); there, axisymmetric three-dimensional simulations were performed of the jetting process, and we refer the reader to that work.



**Figure 5** The cross-section view of an inkjet nozzle.

Here, we discuss in some detail the work of Sethian & Yu (2002) on this problem. As motivation, in Figure 5 we show a schematic design of the nozzle associated with an inkjet printhead; both the geometry and the actual calculation are in fact axisymmetric and the figure is not drawn to scale. Ink is stored in a bath reservoir and driven through the nozzle in response to a pressure jump at the lower boundary. The dynamics of incompressible flow through the nozzle, coupled to surface-tension effects along the air-fluid interface and boundary conditions along the wall, act to determine the shape of the interface as it moves. A negative pressure at the lower boundary induces a backflow that causes the bubble to break off, separating and moving through the domain.

The goal is to model this process, capturing the dynamics of the interface motion, the bubble breakage, ejection, downstream motion, and formation of satellites. The underlying algorithms should be able to accurately capture two-phase flow through an axisymmetric nozzle, handle the complicated topology change of ink droplets, reasonably conserve mass, and work with external models that simulate the ink cartridge, supply channel, and actuator.

The model is based on the Navier-Stokes equations for two-phase incompressible flow in the presence of surface tension and density jumps across the interface separating ink and air, coupled to an electric circuit model that describes the driving mechanism behind the process, and a macroscale contact model that describes the air-ink-wall dynamics. It is important in this simulation that the effects of corners in the body geometry be handled correctly. Consequently, Sethian & Yu (2002) have developed an axisymmetric quadrilateral mesh implementation of the second-order projection method, following the implementation formulation given by Bell & Szymczak (1994) and Trebotich & Colella (2001), with some care taken for the viscosity term; for details, see Sethian & Yu (2002).

**BOUNDARY CONDITIONS AND MODELS** On solid walls, Sethian & Yu (2002) assume that both the normal and tangential components of the velocity vanish (this must be amended at the triple point, which is discussed below). At both inflow and outflow, the formulation allows them to provide either velocity or pressure-boundary conditions. Time-dependent inflow conditions are provided by an equivalent circuit model that mimics the charge-driven mechanism that forces ink from the bath into the nozzle.

At the triple point where air and ink meet at the solid wall, several choices are available for the boundary conditions. First, one can choose to enforce the no-slip condition, in which case the triple point will remain fixed. Alternatively, one can choose to enforce some sort of condition that restricts the allowable critical angle; this will cause the triple point to move. A third option is to relax the no-slip condition in the neighborhood of the triple point once the critical angle is exceeded; the idea here is to allow the local flow at the triple point to quickly accelerate whenever the critical angle is exceeded (see, for example, Bertozzi 1998).

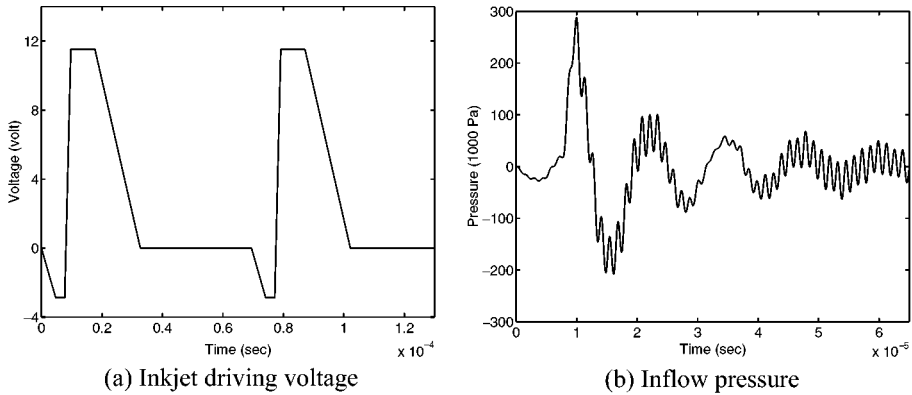
This leads to a macroscopic contact model based on the level set concept, namely,

$$\mathbf{u} \cdot \mathbf{t} = W(\phi)G(\theta, \theta_a, \theta_r, \mathbf{u}_\Delta \cdot \mathbf{t}), \quad (26)$$

where  $\mathbf{t}$  is the unit tangent vector,  $\theta$  is the contact angle made by the liquid-air interface and the liquid-solid boundary, and  $\theta_a, \theta_r$  are the advancing and receding critical-contact angles. The contact angle  $\theta$  is measured at a distance  $\delta l$  from the contact point. The advancing critical-contact angle is the maximum angle for the contact point to stay fixed. If  $\theta \geq \theta_a$ , the contact point is allowed to slide toward the air side; the opposite is applied to the receding critical-contact angle  $\theta_r$  (usually  $\theta_a > \theta_r$ ). Finally,  $W$  is a weighting function that sets the the slipping velocity equal to zero outside a range of  $\epsilon_{cnt}$  from the contact point and makes the transition from no-slip to slipping condition smoothly, whereas the function  $G$  sets the slipping velocity to be bigger than the tangential velocity at a distance from the contact point whenever the critical angles are exceeded. This will provide a restoring force to accelerate the contact point so that the contact angle will return sooner to the critical angle.

To drive the fluid dynamics, the formation of an ink droplet in a piezo inkjet printhead is controlled by a piece of piezoelectric (PZT) actuator that pushes and then pulls the ink. Because only the input voltage is known, suitable boundary conditions are provided by an electric-circuit model whose input is the driving voltage and output is the inflow velocity or pressure to the nozzle. A typical driving-voltage pattern and a typical inflow pressure are as shown in Figure 6.

**RESULTS OF NUMERICAL SIMULATION** For the inkjet simulation, consider a typical nozzle as in Figure 5. The diameter is 26 microns at the opening and 65 microns at the bottom. The length of the nozzle-opening part, where the diameter is



**Figure 6** Electric circuit model.

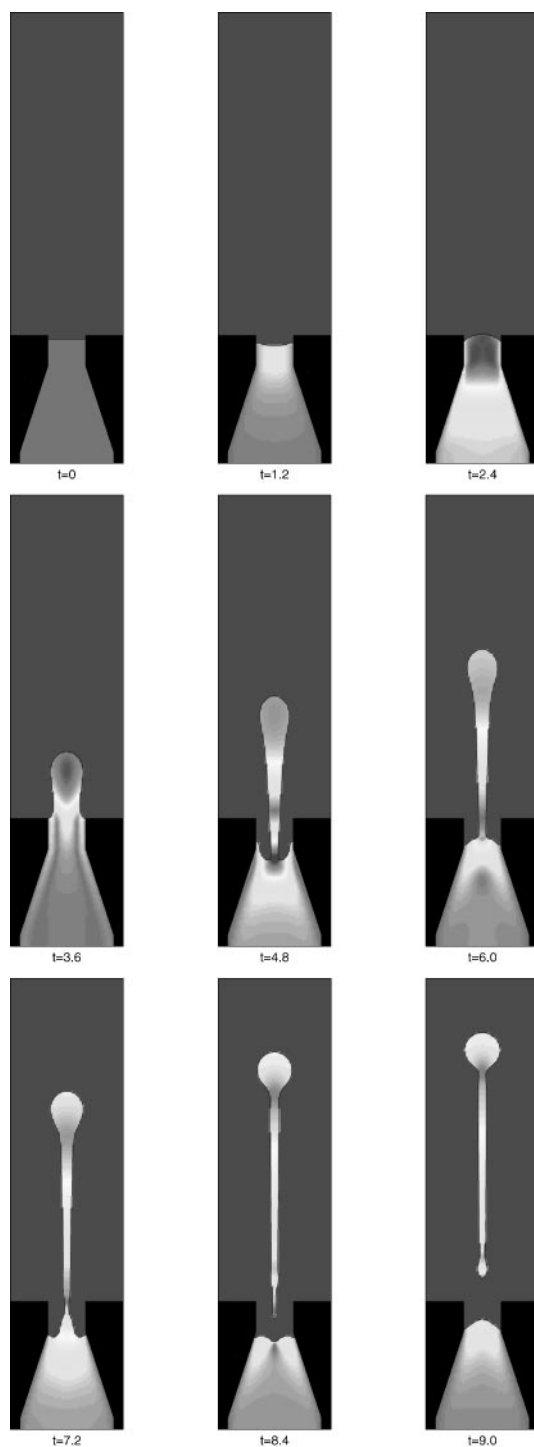
26 microns, is 20.8 microns. The slant part is 59.8 microns and the bottom part is 7.8 microns.

The inflow pressure is given by an equivalent circuit, which simulates the effect of the ink cartridge, supply channel, vibration plate, PZT actuator, applied voltage, and the ink inside the channel and cartridge. The input voltage is given by Figure 6a. The corresponding inflow pressure is as shown in Figure 6b. The outflow pressure at the top of the solution domain is set to zero.

The solution domain was chosen to be  $\{(r, z) | 0 \leq r \leq 39 \mu\text{m}, 0 \leq z \leq 312 \mu\text{m}\}$ . The contact angle was assumed to be  $90^\circ$  all the time, and the initial meniscus is assumed to be flat and 2.6 microns under the nozzle opening. For the purpose of normalization, the nozzle-opening diameter (26 microns) is chosen to be the length scale and 6 m/sec to be the velocity scale. Hence, the normalized solution domain is  $\{(r, z) | 0 \leq r \leq 1.5, 0 \leq z \leq 8\}$ . Because the density, viscosity, and surface tension of ink are approximately  $\rho_1 = 1070 \text{ Kg/m}^3$ ,  $\mu_1 = 3.34 \times 10^{-3} \text{ Kg/m} \cdot \text{sec}$ , and  $\sigma = 0.032 \text{ Kg/sec}^2$ , respectively, this yields the nondimensional parameters  $Re = 50$  and  $We = 31.3$ . Simulation results are shown in Figure 7; see Sethian & Yu (2002) for details and additional calculations.

## PROBLEMS IN MATERIAL SCIENCE

In addition to fluid-mechanics calculations, level set methods have been applied to many problems in material science. As examples, solidification problems modeled by the Stefan problem have been computed using level set methods by Sethian & Strain (1992), Chen et al. (1997), Kim et al. (2000), Gibou et al. (2002), and Ji et al. (2002). In addition, the spiral mode of crystal growth has been studied by Smereka (2000). Chopp & Sethian (1999) and Smereka (2002) have developed level set methods for motion by surface diffusion. In addition, problems relating to etching, deposition, and lithography have been put into a level set framework



**Figure 7** Ejection of an ink droplet.



by Adalsteinsson & Sethian (1995b,c; 1997) and Baumann et al. (2001). Continuum models for island dynamics in epitaxial growth have been implemented using level set methods by Caflisch et al. (1999), Chen et al. (2000), and Chopp (2000). Sukumar et al. (2001) have combined finite-element methods with level set ideas to develop computational tools to study defects in materials. Below, we examine a problem concerning growth of faceted polycrystalline thin films where level set methods have also been quite useful.

### Example Application: Faceted Polycrystalline Thin Films

In many situations, thin films are neither single crystals nor amorphous; instead, they are composed of a mixture of tiny perfect crystals. Each crystal is different from the others in the film only by its orientation. These thin films are called polycrystalline and are used in a large number of applications. Typically, the orientations have two out-of-plane angles and an in-plane angle. The out-of-plane angles measure how much the crystal normal tilts from the substrate normal, and the in-plane angle records the amount of in-plane rotation.

A polycrystalline film with a narrow distribution of out-of-plane angles and a very broad distribution of in-plane angles is said to have a good or strong fiber texture. Biaxial texture refers to both the in-plane and out-of-plane grain-orientation distributions. A polycrystalline film with good biaxial texture will have narrow-distribution functions for both in-plane and out-of-plane orientations. A polycrystalline film with good biaxial texture could be thought of as almost a single crystal film.

One of the simplest models used to understand texture evolution was developed by van der Drift (1967). In this model, the polycrystalline thin film is composed of completely faceted crystals. Each crystal has a prescribed set of normals and normal speeds. When two crystals grow into each other, their common interface stops growing. The texture evolution is determined by the complex interaction between the crystals. This model has been implemented in two-space dimensions (see, for example, Paritosh et al. 1999) using front-tracking ideas, but its extension to three-space dimensions seems completely intractable. Using level set methods, Russo & Smereka (2000a) have been able to provide a numerical algorithm to solve the van der Drift model in three dimensions. In this problem, the main advantage of level sets is not that they handle topological changes, but that they are particularly adept at computing geometric quantities.

Let us now outline the derivation of this model. We assume the speed of the interface is a known function of the normal direction; the location of the interface can then be determined from

$$\dot{\mathbf{x}} = \gamma(\mathbf{n})\mathbf{n}. \quad (27)$$


This equation has a long history and the reader is referred to the articles by Taylor et al. (1992) and Peng et al. (1999b) and the references therein. The important discovery made by Wulff (1901) and Frank (1958) is that if  $\gamma(\mathbf{n})$  is smooth and

convex, then an initial smooth curve will remain smooth. On the other hand, if it is not convex, then corners and facets develop. In both cases, the asymptotic shape is given by the Wulff shape, which is the Legendre transform of  $\gamma$ , or equivalently the inner convex hull of  $\gamma$ . This was proved by Soravia (1994) and Osher & Merriman (1997). As pointed out by Sethian (1982) and Peng et al. (1999b), the development of a facet is analogous to the formation of a shock. The level set version of Equation 27 is


$$\frac{\partial \phi}{\partial t} + \gamma \left( \frac{|\nabla \phi|}{|\nabla \phi|} \right) |\nabla \phi| = 0. \quad (28)$$

Osher & Merriman (1997) prove that as  $t \rightarrow \infty$  the zero-level set of  $\phi$  will tend to the Wulff shape of  $\gamma$ . Peng et al. (1999b) compute numerical solutions to Equation 28.

In order to use Equation 28 for the van der Drift model, two hurdles need to be overcome. First, for a given set of normals and normal velocities, we must find  $\gamma$ . This is a type of inverse Legendre transform problem. Second, we need to develop a method to enforce the constraint which requires that where two crystals have grown into each other (a grain boundary), the interface does not move. This was accomplished by Russo & Smereka (2000a). In this approach, each crystal needs to have its own level set function. For problems with a large number of seeds this becomes very expensive in terms of both computer time and memory; to this end, G. Russo & P. Smereka (manuscript in preparation) developed a narrow-band method with dynamic memory allocation for multiple level set functions. In addition, the narrow band has an active part and an inactive part. The active part is where the crystals are growing, and the inactive part is where the crystals



**Figure 8** The growth of a diamond film. Here, the diamond grows with a cubic structure. The figure on the *left* is at an early time, whereas the figure on the *right* is at a later time. From P. Smereka, X. Li, G. Russo, & D.J. Srolovitz (manuscript in preparation).



**Figure 9** The growth of a diamond film. Here, the diamond grows as a 14-sided polyhedron. The figure on the *left* is at an early time, whereas the figure on the *right* is at a later time. From P. Smereka, X. Li, G. Russo, & D.J. Srolovitz (manuscript in preparation).

have grown into each other and no further growth occurs. The inactive parts are removed from memory and stored on the hard drive. In this way, one can compute problems with over 200 level set functions on grids as big as  $350 \times 350 \times 1200$ .

P. Smereka, X. Li, G. Russo, & D.J. Srolovitz (manuscript in preparation) have used this method to study diamond films. Depending on growth conditions, a diamond can grow as a cube, an octahedron, or a 14-sided polyhedron (a cube with the corners replaced by facets) In Figure 8, results are shown for the growth of diamond film when the diamond crystals are growing in the cubic mode. As the film grows, the corners dominate. Figure 9 presents results in the case when the diamond crystals are 14-sided. In this case, the (001) facets of diamond begin to dominate. In both cases, the film develops a strong fiber texture.

## CONCLUSIONS

We note the obvious: No review can be complete, and reluctantly, much valuable work has been omitted. We refer the reader to the reviews listed earlier for a more complete view of this evolving field.

## ACKNOWLEDGMENTS

J.S. thanks D. Adalsteinsson, D. Chopp, R. Fedkiw, R. Malladi, M. Minion, G. Tryggvason, and A. Vladimirsky for helpful discussions and acknowledges support from the Applied Mathematical Science subprogram of the Office of Energy Research, U.S. Department of Energy, under Contract number DE-AC03-76SF00098, and the Division of Mathematical Sciences, National Science

Foundation (NSF). P.S. thanks R. Fedkiw, S. Karni, and M. Sussman for helpful discussions and acknowledges support from NSF through a Career award and NSF and DARPA through the VIP initiative.

**The Annual Review of Fluid Mechanics is online at <http://fluid.annualreviews.org>**

## LITERATURE CITED

- Abgrall R, Karni S. 2001a. Computation of compressible multifluids. *J. Comput. Phys.* 169:594–623
- Abgrall R, Karni S. 2001b. Ghost fluids for the poor: a single fluid algorithm for multifluids. *Int. Conf. Hyperbolic Probl. Theory Numer. Appl., 8th, Magdeburg, 2000*, ed. H Freistühler, G Warnecke. Berlin: Birkhäuser
- Adalsteinsson D, Sethian JA. 1995a. A fast level set method for propagating interfaces. *J. Comput. Phys.* 118:269–77
- Adalsteinsson D, Sethian JA. 1995b. A unified level set approach to etching, deposition and lithography I: algorithms and two-dimensional simulation. *J. Comput. Phys.* 120:128–44
- Adalsteinsson D, Sethian JA. 1995c. A unified level set approach to etching, deposition and lithography II: three-dimensional simulations. *J. Comput. Phys.* 122:348–66
- Adalsteinsson D, Sethian JA. 1997. A unified level set approach to etching, deposition and lithography III: complex simulations and multiple effects. *J. Comput. Phys.* 138:193–223
- Adalsteinsson D, Sethian JA. 1999. The fast construction of extension velocities in level set methods. *J. Comput. Phys.* 148:2–22
- Aleinov I, Puckett EG, Sussman M. 1999. Formation of droplets in micro-scale jetting devices. *Proc. ASME/JSME Joint Fluids Eng. Conf., 3rd, 1999, San Francisco, CA*. New York: ASME
- Almgren AS, Bell JB, Colella P, Howell L, Welcome M. 1998. A conservative adaptive projection method for the variable density incompressible Navier-Stokes equations. *J. Comput. Phys.* 142:1–46
- Almgren AS, Bell JB, Szymczak WB. 1996. A numerical method for the incompressible Navier-Stokes equations based on an approximate projection. *SIAM J. Sci. Comput.* 17:358–69
- Batchelor GK. 1967. *An Introduction to Fluid Dynamics*. Cambridge, UK: Cambridge Univ. Press
- Baumann FH, Chopp DL, de la Rubia TD, Gilmer GH, Greene JE, et al. 2001. Multi-scale modeling of thin-film deposition: applications to Si device processing *MRS Bull.* 26:182–89
- Bell JB, Szymczak WG. 1994. A projection method for viscous incompressible flow on quadrilateral grids. *AIAA J.* 32:1961–69
- Bell JB, Colella P, Glaz HM. 1989. A second-order projection method for incompressible Navier-Stokes equations. *J. Comput. Phys.* 85:257–83
- Bell JB, Marcus DL. 1992. A second-order projection method for variable density flows. *J. Comput. Phys.* 101:334–48
- Bertozzi A. 1998. The mathematics of moving contact lines in thin liquid films. *Not. Am. Math. Soc.* June/July:689
- Bourlioux A. 1995. A coupled level-set volume-of-fluid for tracking material interfaces. In *Proc. Int. Symp. Comput. Fluid Dyn., 6th, Lake Tahoe*, pp. 15–25
- Brackbill JU, Kothe DB, Zemach C. 1992. A continuum method for modeling surface tension. *J. Comput. Phys.* 100:335–54
- Burchard P, Cheng LT, Merriman B, Osher S. 2001. Motion of curves in three spatial dimensions using a level-set approach. *J. Comput. Phys.* 170:720–41
- Caffisch RE, Gyure MF, Merriman B, Osher SJ, Ratsch C, et al. 1999. Island dynamics and the

- level set method for epitaxial growth. *Appl. Math. Lett.* 12:13–22
- Caiden R, Fedkiw R, Anderson C. 2001. A numerical method for two phase flow consisting of separate compressible and incompressible regions. *J. Comput. Phys.* 166:1–27
- Chang YC, Hou TY, Merriman B, Osher SJ. 1996. A level set formulation of Eulerian interface capturing methods for incompressible fluid flows. *J. Comput. Phys.* 124:449–64
- Chen S, Merriman B, Kang M, Caflisch RE, Ratsch C, et al. 2000. Level set method for thin film epitaxial growth. *J. Comput. Phys.* 167:475–500
- Chen S, Merriman B, Osher S, Smereka P. 1997. A simple level set method for solving Stefan problems. *J. Comput. Phys.* 135:8–29
- Chern IL, Colella P. 1987. A conservative front tracking method for hyperbolic conservation laws. *LLNL Rep. UCRL-97200*, Lawrence Livermore Natl. Lab., Livermore, Calif.
- Chopp DL. 1993. Computing minimal surfaces via level set curvature flow. *J. Comput. Phys.* 106:77–91
- Chopp DL. 2000. A level-set method for simulating island coarsening. *J. Comput. Phys.* 162:104–22
- Chopp DL. 2001. Some improvements of the fast marching method. *SIAM J. Sci. Comput.* 23:230–44
- Chopp DL, Sethian JA. 1999. Motion by intrinsic Laplacian of curvature. *Interfaces Free Bound.* 1:107–23
- Chorin AJ. 1968. Numerical solution of the Navier-Stokes equations. *Math. Comput.* 22:745–62
- Chorin AJ. 1969. On convergence of discrete approximations to Navier-Stokes equations. *Math. Comput.* 23:341–53
- Colella P. 1985. A direct Eulerian MUSCL scheme for gas dynamics. *SIAM J. Sci. Stat. Comput.* 6:104–17
- Colella P. 1990. A multidimensional second-order Godunov scheme for conservation laws. *J. Comput. Phys.* 87:171–200
- Crandall MG, Lions PL. 1983. Viscosity solutions of Hamilton–Jacobi equations. *Trans. Am. Meteorol. Soc.* 277:1–43
- Crandall MG, Lions PL. 1984. Two approximations of solutions of Hamilton–Jacobi equations. *Math. Comput.* 167:1–19
- Enright D, Fedkiw RP, Ferziger J, Mitchell I. 2001. A hybrid particle level-set method for improved interface capturing. *J. Comput. Phys.* In press
- Fedkiw R. 2001. The ghost fluid method for discontinuities and interfaces. In *Godunov Methods*, ed. EF Toro, pp. 309–17. New York: Kluwer
- Fedkiw RP, Aslam T, Merriman B, Osher SJ. 1999a. A non-oscillatory Eulerian approach to interfaces in multimaterial flows (the ghost fluid method). *J. Comput. Phys.* 152:457–92
- Fedkiw RP, Aslam T, Xu SJ. 1999b. The ghost fluid method for deflagration and detonation discontinuities. *J. Comput. Phys.* 154:393–427
- Frank FC. 1958. On the kinematic theory of crystal growth and dissolution processes. In *Growth and Perfection of Crystals*, ed. RH Doremus, BW Roberts, D Turnbull. New York: Wiley
- Gibou F, Fedkiw R, Cheng LT, Kang M. 2002. A second-order accurate symmetric discretization of the Poisson equation on irregular domains. *J. Comput. Phys.* 176:205–27
- Glimm J, Grove JW, XL Li, Shyue KM, Zeng Y, Zhang Q. 1998. Three-dimensional front tracking. *SIAM J. Sci. Comput.* 19:703–27
- Glimm J, Grove JW, XL Li, Tan DC. 2000. Three-dimensional front tracking. *SIAM J. Sci. Comput.* 21:2240–56
- Glimm J, Marchesin D, McBryan O. 1981. A numerical-method for 2 phase flow with an unstable interface. *J. Comput. Phys.* 39:179–200
- Glimm J, Xiao LL, Liu Y, Zhao N. 2001. Conservative front tracking and level set algorithms. *Proc. Natl. Acad. Sci.* 98:14198–201
- Harlow F, Welch J. 1965. Numerical calculation of time-dependent viscous incompressible flow of fluids with free surfaces. *Phys. Fluid* 8:2182–89
- Harten A, Engquist B, Osher S, Chakravarthy S. 1987. Uniformly high-order accurate

- essentially non-oscillatory schemes III. *J. Comput. Phys.* 71:231–303
- Harten A, Osher SJ. 1987. Uniformly high-order accurate non-oscillatory schemes I. *SIAM J. Numer. Anal.* 24:279–303
- Helmsen J, Puckett EG, Colella P, Dorr M. 1996. Two new methods for simulating photolithography development. *SPIE Int. Symp. Microlithogr.* 2726:253–61
- Hou TY, Li ZL, Osher S, Zhao HK. 1997. A hybrid method for moving interface problems with application to the Hele-Shaw flow. *J. Comput. Phys.* 134:236–52
- Ji H, Chopp DL, Dolbow JE. 2002. A hybrid extended finite element/level set method for modeling phase transitions. *Int. J. Numer. Methods Eng.* 54:1209–33
- Kang M, Fedkiw R, Liu LD. 2000. A boundary condition capturing method for multiphase incompressible flow. *J. Sci. Comput.* 15:323–60
- Karma A, Rappel WJ. 1998. Quantitative phase-field modeling of dendritic growth in two and three dimensions. *Phys. Rev. E* 57:4323–49
- Karni S. 1994. Multi-component flow calculations by a consistent primitive algorithm. *J. Comput. Phys.* 112:31–43
- Karni S. 1996. Hybrid multifluid algorithms. *SIAM J. Sci. Comput.* 17:1019–39
- Kim J, Moin P. 1985. Application of a fractional-step method to incompressible Navier-Stokes equations. *J. Comput. Phys.* 59:308–323
- Kim YT, Goldenfeld N, Dantzig J. 2000. Computation of dendritic microstructures using a level set method. *Phys. Rev. E* 62:2471–74
- Kimmel R, Sethian JA. 1998. Fast marching methods on triangulated domains. *Proc. Natl. Acad. Sci.* 95:8431–35
- Lafaurie B, Nardone C, Scardovelli R, Zaleski S, Zanetti G. 1994. Modeling merger and fragmentation in multiphase flows with SURFER. *J. Comput. Phys.* 113:134–47
- LeVeque RJ, Shyu KM. 1996. 2-dimensional front tracking based on high-resolution wave propagation methods. *SIAM J. Comput. Phys.* 128:354–77
- Lai MF. 1993. *A projection method for reacting flow in the zero Mach number limit*. PhD thesis. Univ. Calif., Berkeley
- Liu XD, Fedkiw R, Kang M. 2000. A boundary condition capturing method for Poisson's equation on irregular domains. *J. Comput. Phys.* 160:151–78
- Lowengrub J, Truskinovsky L. 1998. Quasi-incompressible Cahn-Hilliard fluids and topological transitions. *Proc. R. Soc. London Ser. A* 454:2617–54
- Malladi R, Sethian JA, Vemuri BC. 1995. Shape modeling with front propagation: a level set approach. *IEEE Trans. Pattern Anal. Mach. Intell.* 17:158–75
- Mayo A. 1992. The rapid evaluation of volume integrals of potential theory on general regions. *J. Comput. Phys.* 100:236–45
- Merriman B, Bence J, Osher SJ. 1994. Motion of multiple junctions: a level set approach. *J. Comput. Phys.* 112:334–63
- Mulder W, Osher SJ, Sethian JA. 1992. Computing interfaces in compressible gas dynamics. *J. Comput. Phys.* 100:209–28
- Osher SJ, Fedkiw RP. 2001. Level set methods: an overview and some recent results. *J. Comput. Phys.* 169:463–502
- Osher SJ, Merriman B. 1997. The Wulff shape as the asymptotic limit of a growing crystalline interface. *Asian J. Math.* 1:560–71
- Osher SJ, Sethian JA. 1988. Fronts propagating with curvature dependent speed: algorithms based on Hamilton-Jacobi formulations. *J. Comput. Phys.* 79:12–49
- Osher SJ, Shu CW. 1991. High-order essentially nonoscillatory schemes for Hamilton-Jacobi equations. *SIAM J. Numer. Anal.* 28:907–22
- Paritosh DJ, Srolovitz DJ, Battaile CC, Li X, Butler JE. 1999. Simulation of faceted film growth in two-dimension: microstructure morphology, and texture. *Acta Mater.* 47:2269–81
- Peng DP, Merriman B, Osher S, Zhao HK, Kang MJ. 1999a. A PDE-based fast local level set method. *J. Comput. Phys.* 155:410–38
- Peng D, Osher SJ, Merriman B, Zhao HK. 1999b. The geometry of Wulff crystal shapes

- and its relations with Riemann problems. *Contemp. Math.* 238:251–303
- Peskin CS. 1977. Numerical analysis of blood flow in the heart. *J. Comput. Phys.* 25:220–52
- Puckett EG, Almgren AS, Bell JB, Marcus DL, Rider WJ. 1997. A high-order projection method for tracking fluid interfaces in variable density incompressible flows. *J. Comput. Phys.* 130:269–82
- Quirk J, Karni S. 1996. On the dynamics of a shock-bubble interaction. *J. Fluid Mech.* 318:129–63
- Rhee C, Talbot L, Sethian JA. 1995. Dynamical Study of a premixed V flame. *J. Fluid Mech.* 300:87–115
- Russo G, Smereka P. 2000a. A level set method for the evolution of faceted interfaces. *SIAM J. Sci. Comput.* 6:2073–95
- Russo G, Smereka P. 2000b. A remark on computing distance functions. *J. Comput. Phys.* 163:51–67
- Scardovelli R, Zaleski S. 1999. Direct numerical simulation of free-surface and interfacial flow. *Annu. Rev. Fluid Mech.* 31:567–603
- Sethian JA. 1982. An analysis of flame propagation. *Tech. Rep. 14125*, Lawrence Berkeley Natl. Lab., Dep. Math., Univ. Calif., Berkeley
- Sethian JA. 1985. Curvature and the evolution of fronts. *Commun. Math. Phys.* 101:487–99
- Sethian JA. 1987. Numerical methods for propagating fronts. In *Variational Methods for Free Surface Interfaces*, ed. P Concus, R Finn. New York: Springer-Verlag
- Sethian JA. 1994. Curvature flow and entropy conditions applied to grid generation. *J. Comput. Phys.* 115:440–54
- Sethian JA. 1996a. A fast marching level set method for monotonically advancing fronts. *Proc. Natl. Acad. Sci.* 93:1591–95
- Sethian JA. 1996b. A review of the theory, algorithms, and applications of level set methods for propagating interfaces. *Acta Numer.* 309–95
- Sethian JA. 1996c. *Level Set Methods: Evolving Interfaces in Geometry, Fluid Mechanics, Computer Vision, and Materials Sciences*. Cambridge, MA: Cambridge Univ. Press. 1st ed.
- Sethian JA. 1999a. *Level Set Methods and Fast Marching Methods: Evolving Interfaces in Computational Geometry, Fluid Mechanics, Computer Vision and Materials Sciences*. Cambridge, MA: Cambridge Univ. Press. 2nd ed.
- Sethian JA. 1999b. Fast marching methods. *SIAM Rev.* 41:199–235
- Sethian JA. 2001. Evolution, implementation and application of level set and fast marching methods for advancing fronts. *J. Comput. Phys.* 169:503–55
- Sethian JA, Strain J. 1992. Crystal growth and dendrite solidification. *J. Comput. Phys.* 98:231–53
- Sethian JA, Vladimirsky A. 2001. Ordered upwind methods for static Hamilton-Jacobi equations. *Proc. Natl. Acad. Sci.* 98:11069–74
- Sethian JA, Yu JD. 2002. A second-order projection method For two-dimensional/axisymmetric two-fluid flows. *Center Pure Appl. Math., Rep.*, Univ. Calif., Berkeley. Submitted
- Shu CW, Osher SJ. 1988. Efficient implementation of essentially non-oscillatory shock capturing schemes I. *J. Comput. Phys.* 77:439–71
- Shu CW, Osher SJ. 1989. Efficient implementation of essentially non-oscillatory shock capturing schemes II. *J. Comput. Phys.* 83:32–78
- Smereka P. 1996. Level set methods for two-fluid flows. *Lect. Notes INRIA Short Course*. <http://www.math.lsa.umich.edu/~psmerek>
- Smereka P. 2000. Spiral crystal growth. *Phys. D* 138:282–301
- Smith KA, Solis FJ, Chopp DL. 2002. A projection method for motion of triple junctions by level sets. *Interfaces Free Bound.* 4:263–76
- Son G, Dhir VK. 1998. Numerical simulation of film boiling near critical pressures with a level set method. *J. Heat Trans. ASME* 120:183–92
- Soravia P. 1994. Generalized motion of a front propagating along its normal direction: a differential games approach. *Nonlinear Anal. Theory Methods Appl.* 22:1247–62
- Strain J. 1999a. Fast tree-based redistancing

- for level set computations. *J. Comput. Phys.* 152:648–66
- Strain J. 1999b. Semi-Lagrangian methods for level set equations. *J. Comput. Phys.* 151:498–533
- Strain J. 1999c. Tree methods for moving interfaces. *J. Comput. Phys.* 151:616–48
- Sukumar N, Chopp DL, Moes N, Belytschko T. 2001. Modeling holes and inclusions by level sets in the extended finite-element method. *Comput. Method Appl. Math.* 190:6183–200
- Sussman M. 2001. An adaptive mesh algorithm for free surface flows in general geometries. In *Adaptive Method of Lines*, pp. 207–27. Boca Raton, FL: Chapman-Hill/CRC Press
- Sussman M, Almgren AS, Bell JB, Colella P, Howell L, Welcome M. 1999. An adaptive level set approach for incompressible two-phase flows. *J. Comput. Phys.* 148:81–124
- Sussman M, Dommermuth DG. 2000. The numerical simulation of ship waves using Cartesian grid methods. *Proc. Symp. Naval Hydrodyn., 23rd*, Val-De-Reuil, France, pp. 762–79. Washington, DC: Natl. Acad. Press
- Sussman M, Fatemi E. 1999. An efficient interface preserving level set re-distancing algorithm and its application to interfacial incompressible fluid flow. *SIAM J. Sci. Comput.* 20:1165–91
- Sussman M, Fatemi E, Smereka P, Osher S. 1998. An improved level set method of incompressible two-fluid flows. *Comput. Fluids* 27:663–80
- Sussman M, Puckett EG. 2000. A coupled level set and volume-of-fluid method for computing 3D and axisymmetric incompressible two-phase flows. *J. Comput. Phys.* 162:301–37
- Sussman M, Smereka P. 1997. Axisymmetric free boundary problems. *J. Fluid Mech.* 341:269–94
- Sussman M, Smereka P, Osher SJ. 1994. A level set approach to computing solutions to incompressible two-phase flow. *J. Comput. Phys.* 114:146–59
- Taylor JE, Cahn J, Handwerker CA. 1992. Geometrical models of crystal growth. *Acta Metall. Mater.* 40:1443–74
- Trebotich DP, Colella P. 2001. A projection method for incompressible viscous flow on moving quadrilateral grid. *J. Comput. Phys.* 166:191–217
- Tryggvason G, Bunner B, Esmaeeli A, Juric D, Al-Rawahi N, et al. 2001. A front-tracking method for the computations of multiphase flow. *J. Comput. Phys.* 169:708–59
- Tsitsiklis JN. 1995. Efficient algorithms for globally optimal trajectories. *IEEE Trans. Autom. Control* 40:1528–38
- Unverdi SO, Tryggvason G. 1992. A front-tracking method for viscous, incompressible, multi-fluid flows. *J. Comput. Phys.* 100:25–37
- van der Drift A. 1967. Evolutionary selection, a principle governing growth orientation in vapor-deposited layers *Philips Res. Rep.* 22:267–88
- Warren JA, Boettinger WJ. 1995. Prediction of dendritic growth and microsegregation patterns in a binary alloy using the phase field method. *Acta Metall. Mater.* 43:689–703
- Wheeler AA, Murray BT, Schaefer RJ. 1993. Computation of dendrites using a phase field model. *Phys. D* 66:243–62
- Wulff G. 1901. Frage der Geschwindigkeit des Wachstums und der Anflösung der Kristallflächen. *Z. Krystall. Min.* 34:449–530
- Zhao HK, Chan T, Merriman B, Osher SJ. 1996. A variational level set approach to multiphase motion. *J. Comput. Phys.* 127:179–95
- Zhao HK, Merriman B, Osher SJ, Wang L. 1998. Capturing the behavior of bubbles and drops using the variational level set approach. *J. Comput. Phys.* 127:495–518
- Zhu J, Ronney PD. 1995. Simulation of front propagation at large non-dimensional flow disturbance intensities. *Comb. Sci. Tech.* 100:183–201
- Zhu J, Sethian JA. 1992. Projection methods coupled to level set interface techniques. *J. Comput. Phys.* 102:128–38



## CONTENTS

---

STANLEY CORRISIN: 1920–1986, <i>John L. Lumley and Stephen H. Davis</i>	1
AIRCRAFT ICING, <i>Tuncer Cebeci and Fassi Kafyeke</i>	11
WATER-WAVE IMPACT ON WALLS, <i>D. H. Peregrine</i>	23
MECHANISMS ON TRANSVERSE MOTIONS IN TURBULENT WALL FLOWS, <i>G. E. Karniadakis and Kwing-So Choi</i>	45
INSTABILITIES IN FLUIDIZED BEDS, <i>Sankaran Sundaresan</i>	63
AERODYNAMICS OF SMALL VEHICLES, <i>Thomas J. Mueller and James D. DeLaurier</i>	89
MATERIAL INSTABILITY IN COMPLEX FLUIDS, <i>J. D. Goddard</i>	113
MIXING EFFICIENCY IN STRATIFIED SHEAR FLOWS, <i>W. R. Peltier and C. P. Caulfield</i>	135
THE FLOW OF HUMAN CROWDS, <i>Roger L. Hughes</i>	169
PARTICLE-TURBULENCE INTERACTIONS IN ATMOSPHERIC CLOUDS, <i>Raymond A. Shaw</i>	183
LOW-DIMENSIONAL MODELING AND NUMERICAL SIMULATION OF TRANSITION IN SIMPLE SHEAR FLOWS, <i>Dietmar Rempfer</i>	229
RAPID GRANULAR FLOWS, <i>Isaac Goldhirsch</i>	267
BIFURCATING AND BLOOMING JETS, <i>W. C. Reynolds, D. E. Parekh, P. J. D. Juvet, and M. J. D. Lee</i>	295
TEXTBOOK MULTIGRID EFFICIENCY FOR FLUID SIMULATIONS, <i>James L. Thomas, Boris Diskin, and Achi Brandt</i>	317
LEVEL SET METHODS FOR FLUID INTERFACES, <i>J. A. Sethian and Peter Smereka</i>	341
SMALL-SCALE HYDRODYNAMICS IN LAKES, <i>Alfred Wüest and Andreas Lorke</i>	373
STABILITY AND TRANSITION OF THREE-DIMENSIONAL BOUNDARY LAYERS, <i>William S. Saric, Helen L. Reed, Edward B. White</i>	413
SHELL MODELS OF ENERGY CASCADE IN TURBULENCE, <i>Luca Biferale</i>	441
FLOW AND DISPERSION IN URBAN AREAS, <i>R. E. Britter and S. R. Hanna</i>	469

## INDEXES

Subject Index	497
Cumulative Index of Contributing Authors, Volumes 1–35	521
Cumulative Index of Chapter Titles, Volumes 1–35	528

## ERRATA

An online log of corrections to *Annual Review of Fluid Mechanics* chapters may be found at <http://fluid.annualreviews.org/errata.shtml>