



# PIZZA SALES ANALYSIS

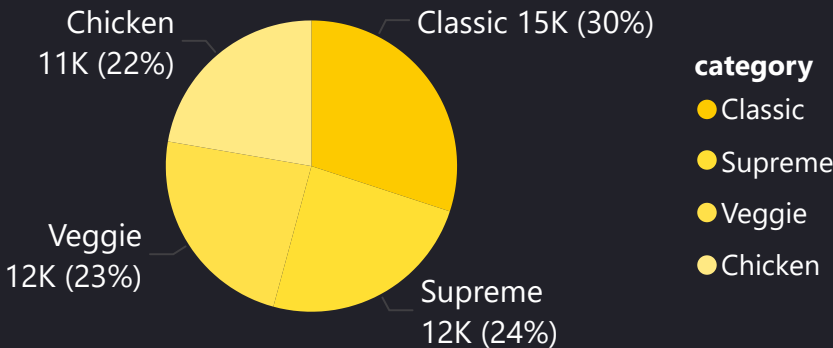
TOTAL SALES

\$818K

TOTAL ORDERS

21.35K

## ORDERS BY CATEGORY



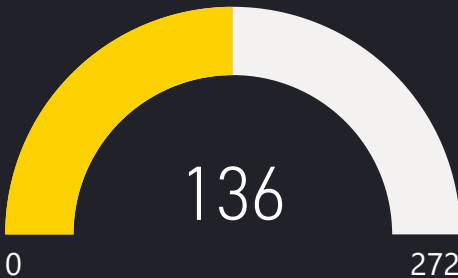
## TOP 5 PIZZA SOLD BY REVENUE

name	Total Sales
The Barbecue Chicken Pizza	\$42,768
The California Chicken Pizza	\$41,410
The Classic Deluxe Pizza	\$38,181
The Spicy Italian Pizza	\$34,831
The Thai Chicken Pizza	\$43,434
Total	\$200,624


## TOP 5 PIZZAS SOLD BY QUANTITY

name	Sum of quantity
The Classic Deluxe Pizza	2453
The Barbecue Chicken Pizza	2432
The Hawaiian Pizza	2422
The Pepperoni Pizza	2418
The Thai Chicken Pizza	2371
Total	12096

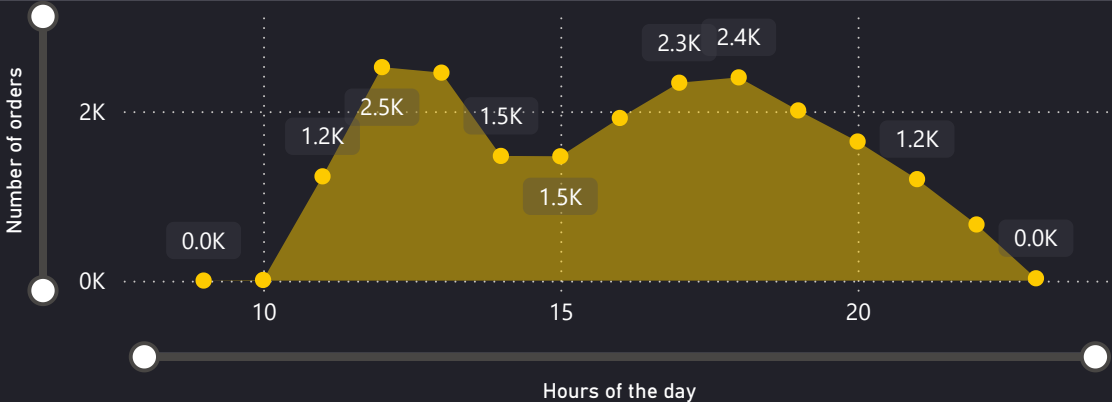
## AVERAGE PIZZA SOLD PER DAY



## PIZZA ORDERED BY SIZE



## DISTRIBUTION OF ORDERS BY HOUR



## Pizza Sales Analysis Summary

- Top Performers:** The top 5 pizzas drive significant revenue.
- Peak Hours:** Sales increase at specific hours, ideal for staffing.
- Size Preference:** Larger pizzas contribute most to revenue.
- Category Variety:** Pizza categories vary in sales, indicating different customer interests.