






Name	BADAL KUMAR PASWAN		
Father's/ Mother's Name	SANJAY KUMAR PASWAN	Please paste your recent passport size photo	
Application Seq. No.	23014246		
Date of Birth	03-02-2003		
PwD	No		

Test Day Details

Date of Test	Sunday, 11-June-2023	Candidate's Signature (In presence of the Invigilator)	
Reporting Time	7:30 AM		
Gate Closure	8:45 AM		
Exam Duration	120 Mins		
Test City	Ranchi		
Test Center Name	iON Digital Zone iDZ Tatisilwai		
Test Center Address	SRS Park, Plot No. 13P, Tatisilwai Industrial Area Phase-1, Khelgaon Road, Ranchi, Jharkhand, India - 835103		
Login Id	23014246	Invigilator's Signature (After verification)	
Password	03022003		

INSTRUCTIONS

- Candidates should bring the admit card along with any one of the following valid photo ID proof. (Aadhaar Card/Voter ID Card/PAN Card/Valid college ID Card/Passport/Driving License/Employee ID Card).
- Candidate Must bring one recent passport size photograph on examination day.
- In case of any discrepancy in the photograph, candidate should bring one recent passport size photograph.
- The admit card with original ID card as mentioned in point no. 1 is valid only on the exam date and time.
- Request for change of test center will not be considered.
- Candidates will not be allowed to enter the test center after the gate closure time (08:45 AM).
- Your candidature for the entrance examination is "PURELY PROVISIONAL". In case, it is found that the candidate does not full fill the eligibility criteria, candidature of such candidate is liable to be rejected at later stage.
- Possession and use of electronic devices/jewelry/jackets/calculators/watch or items containing metal are strictly prohibited inside the test center premises.
- At test center entry you have to undergo a mandatory frisking activity, objectionable item (if any) is identified, you would be requested to leave it behind before entering the test center. Candidates showing non-cooperation may get barred from appearing for the test.
- Candidates will be allowed to login to their respective system 10 minutes prior to the exam commencement. The candidate can go through the instructions during this duration.
- Guardians/relatives/friends accompanying the candidates are not allowed inside the test center.
- Rough sheets will be provided to the candidates inside the examination lab.
- Please submit the admit card, rough sheets to the invigilator after the exam.
- Decision of venue officials will be final.

ALL THE BEST !

IMPORTANT INSTRUCTIONS FOR CANDIDATES ON COVID-19

1. Candidates must maintain social distancing starting from point of entry in the exam venue till his/her exit from the exam venue.
2. Candidate must bring their own Mask, Gloves, personal hand sanitizer (50ml), transparent water Bottle, a simple pen and the exam related documents (Admit Card, ID Card etc.). No other items will be permitted inside exam venue.
3. A Candidate must have Aarogya Setu App installed on his mobile phone. The Aarogya Setu dashboard must show candidate's risk factor. A candidate will have to show this dashboard to the Security Guard at the entry into the exam venue. THIS IS MANDATORY. In case a candidate does not have a smart phone, he/she will have to bring in a signed declaration to this effect (declaration is provided along with this Admit Card) and show the same to the Security Guard at the entry into the exam venue.
4. Candidates showing COVID symptoms WILL NOT be allowed entry into the exam venue.
5. Entry of Candidates will be given as per Time Slot given on Hall ticket to maintain Social Distancing at the Centre.
6. Temperature of a candidates will be checked at the entry to the exam venue via a Thermo Gun. Only those candidates will be allowed inside the exam venue whose temperature is within the acceptability limits as approved by competent authorities.
7. Mapping of 'Application Seq. No. and the Lab Number' will NOT be displayed outside the exam venue, but the same will be provided to the candidates individually at the time of entry of the candidate to the exam venue and post their Admit Card and ID verification.
8. Candidates needs to follow directions given by representatives & need to stand in the circles draw at the entry points
9. At registration desk, the candidate will be directed to sanitize his / her hands using provided sanitizer. Photograph will be captured during the registration process.
10. Candidates will be under CCTV coverage throughout the exam procedure.
11. Candidate is required to report at the exam venue strictly as per the time slot mentioned in the admit card AND/OR informed via SMS on their registered mobile number prior to exam date. It is expected that candidate strictly adhere to this time slot – as entry into the test center will be provided based upon the individual's time slot ONLY.

Self-Declaration

We are concerned about your health, safety & hygiene. In the interest of your well-being and that of everyone at the venue, you are requested to declare if you have any of the below listed symptoms by using a ✓ (Yes, I have) or ✗ (No, I do not have).

Cough ☐ Fever ☐

Cold / Runny Nose ☐ Breathing Problem ☐

I'm asked to fill this Self-Declaration, since I do not have "Aarogya Setu" App on my mobile phone.

I'm certifying that I've NOT tested Positive for the Coronavirus or identified as a potential carrier of the COVID-19 virus.

Candidate Name : _____

Application Seq. No. : _____

Date of Exam : _____

Exam Center Name : _____

Signature of Candidate : _____