

blinkit

India's Last Minute App

Outlet Location Type

All

Outlet Size

All

Item Type

All

TOTAL SALES

\$1.20M



AVG SALES

\$141



NO OF ITEMS

9K

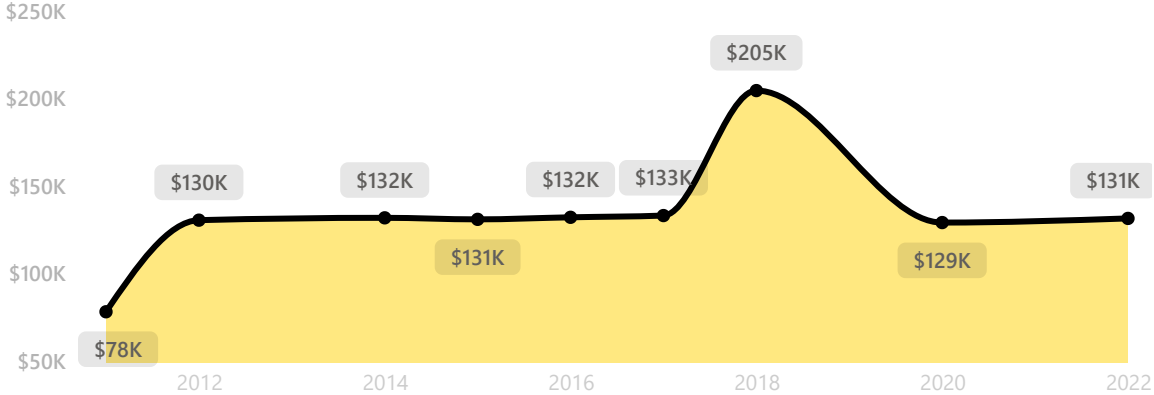


AVG RATING

4

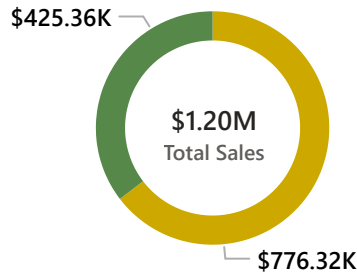


OUTLET ESTABLISHMENT



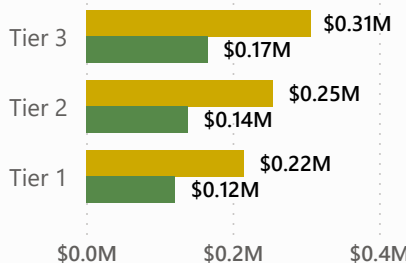
FAT CONTENT

Low Fat Regular

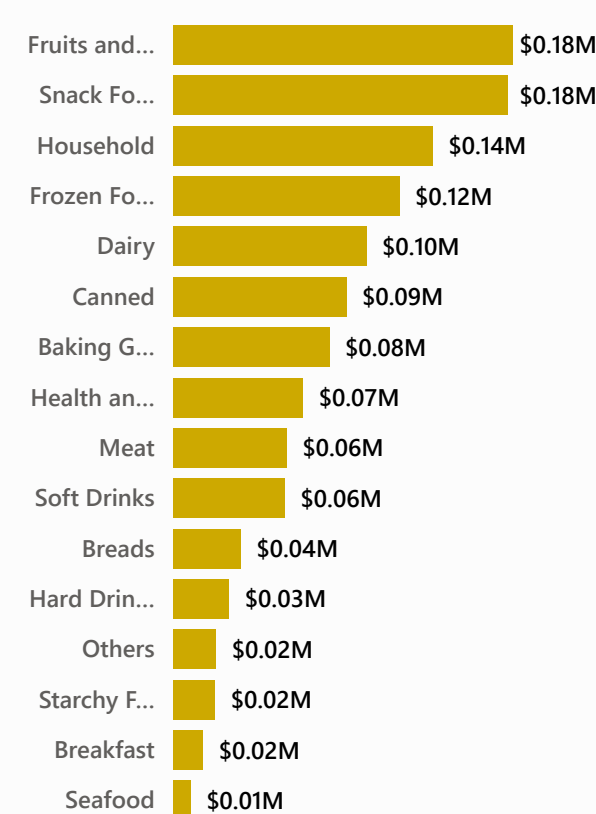


FAT BY OUTLET

Low Fat Regular

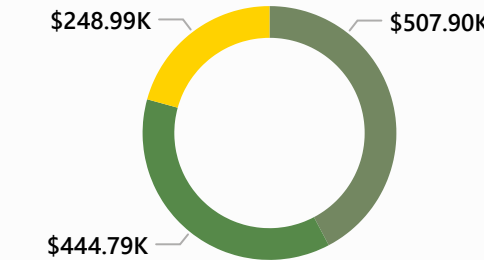


ITEM TYPE

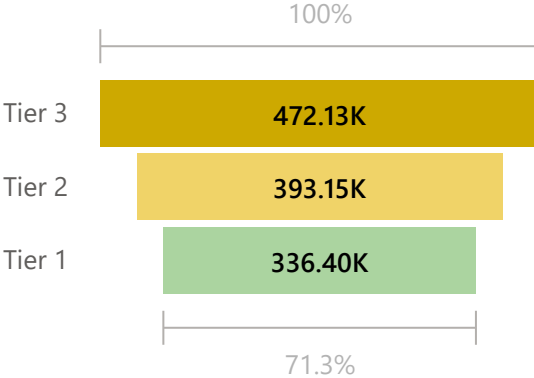


OUTLET SIZE

Medium Small High



OUTLET LOCATION



OUTLET TYPE

Outlet Type	Total Sales	No of items	Avg Sales	Avg Rating	Item Visibility
Supermarket Type3	\$130.71K	935	\$140	4	0.06
Supermarket Type1	\$787.55K	5577	\$141	4	0.06
Supermarket Type2	\$131.48K	928	\$142	4	0.06
Grocery Store	\$151.94K	1083	\$140	4	0.10