

# HR Dashboard

Full Insight

Total Employees

1,470



Male

882  
60%



Female

588  
40%

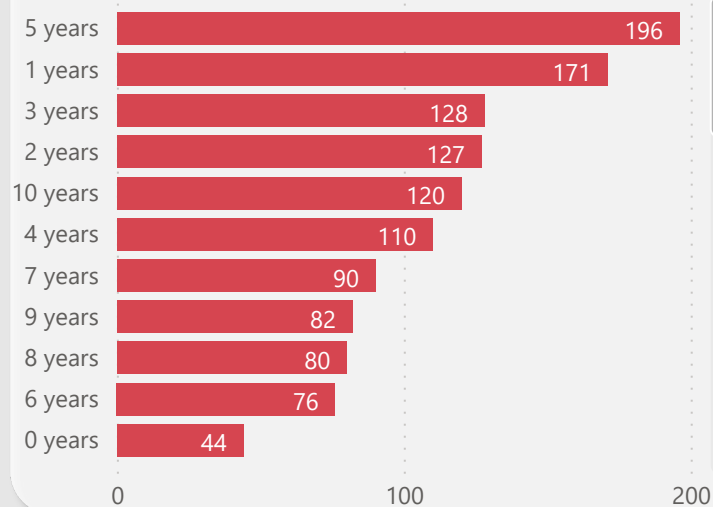
Due for promotion

72  
4.9%

Not due

1,398  
95.1%

Total Emp by Service year



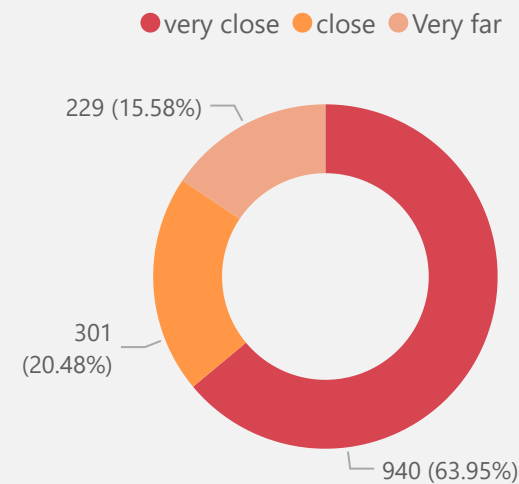
On service

1353  
92%

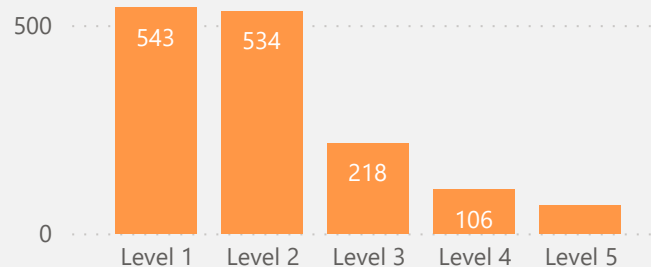
Will be laid off

117  
8%

Total Emp by Distance status



Total Emp by Job Levels



# HR Dashboard

## Full Insight

Total Employees

1,470



Male

882  
60%



Female

588  
40%

Employee name	Due for promotion
Abbey Schindler	0
Abe J Macleod	0
Abe Morales	0
Abe X Paro	0
Abram Q Keffer	0
Abram S Manrique	0
Adalberto W Creek	0
Adam B Katzer	0
Adelaide L Harrop	1
Adele M Burnam	0
Adelia Abbas	0
Adelia U Villagomez	0
Adell W Trower	0
Adella U Foushee	0
Adelle E Brunner	0
Adria M Melendrez	0
Adriana O Medved	0
Agnes Blow	0
Agnes D Doud	0
Ahmad V Lynde	0
Ahmed C Minch	0
总计	72

Employee name	Will be laid off
Zoila X Nair	0
Zenia D Owings	0
Zella Renn	0
Zane J Hurdle	0
Zana G Ordonez	0
Zackary G Parkins	0
Zack H Mumaw	0
Zachery Barna	0
Zachary Velasquez	0
Zachary U Breeden	0
Zachary S Velasquez	0
Zachary Haugland	0
Yvone Seay	0
Yung G Booher	0
Young W Funes	0
Young Rueb	0
Yong Ramsey	0
Xochitl Luse	0
Xochitl Hogan	0
Wm S Goldschmidt	1
Winona Slape	0
总计	117

### RelationshipSatisfaction and JobSatisfaction by Gender and Job Levels

RelationshipSatisfaction JobSatisfaction

Level 1



Level 2



Level 3

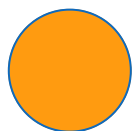
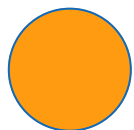
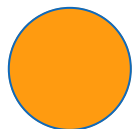


Level 4



Female Male  
Gender

Female Male  
Gender



# HR Dashboard

Full Insight

Total Employees

1,470



Male

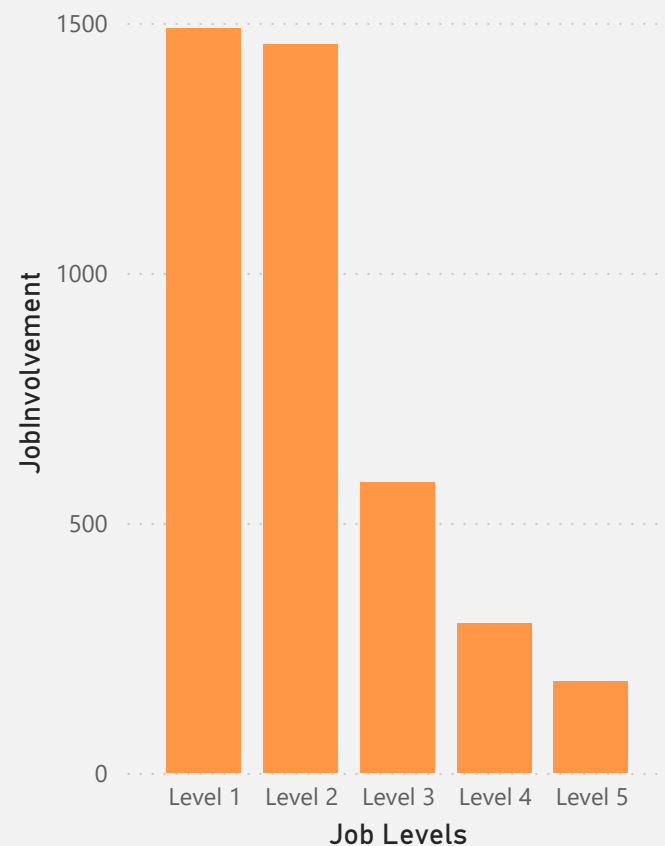
882  
60%



Female

588  
40%

JobInvolvement by Job Levels



MonthlyIncome by Age and Gender

Gender ● Female ● Male

