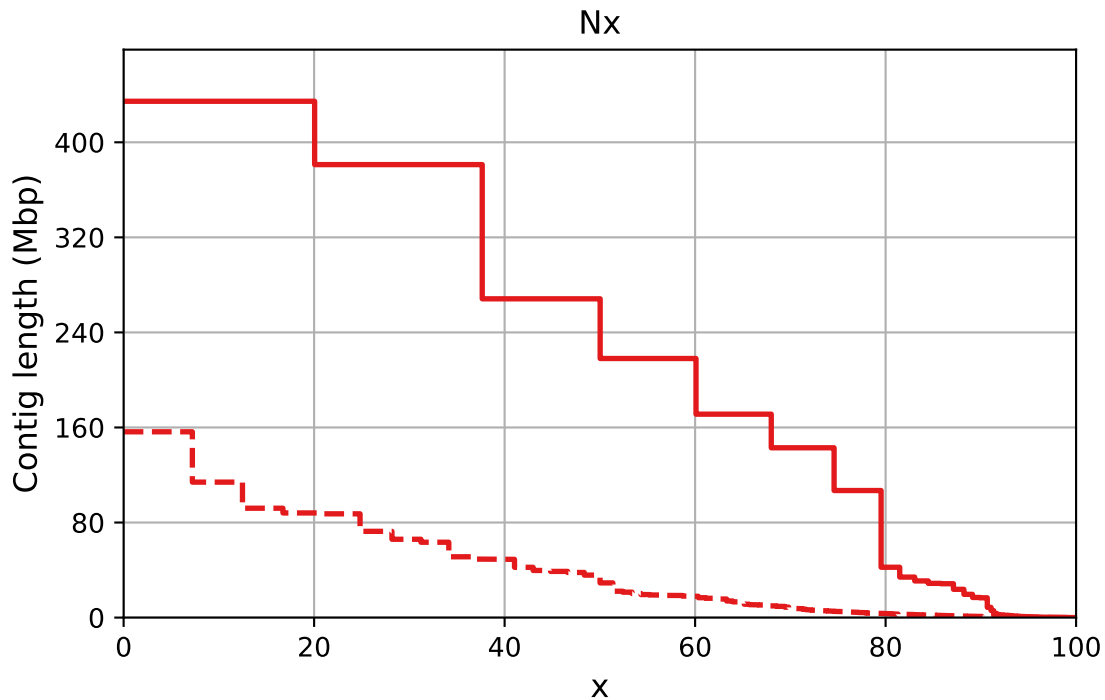


Report

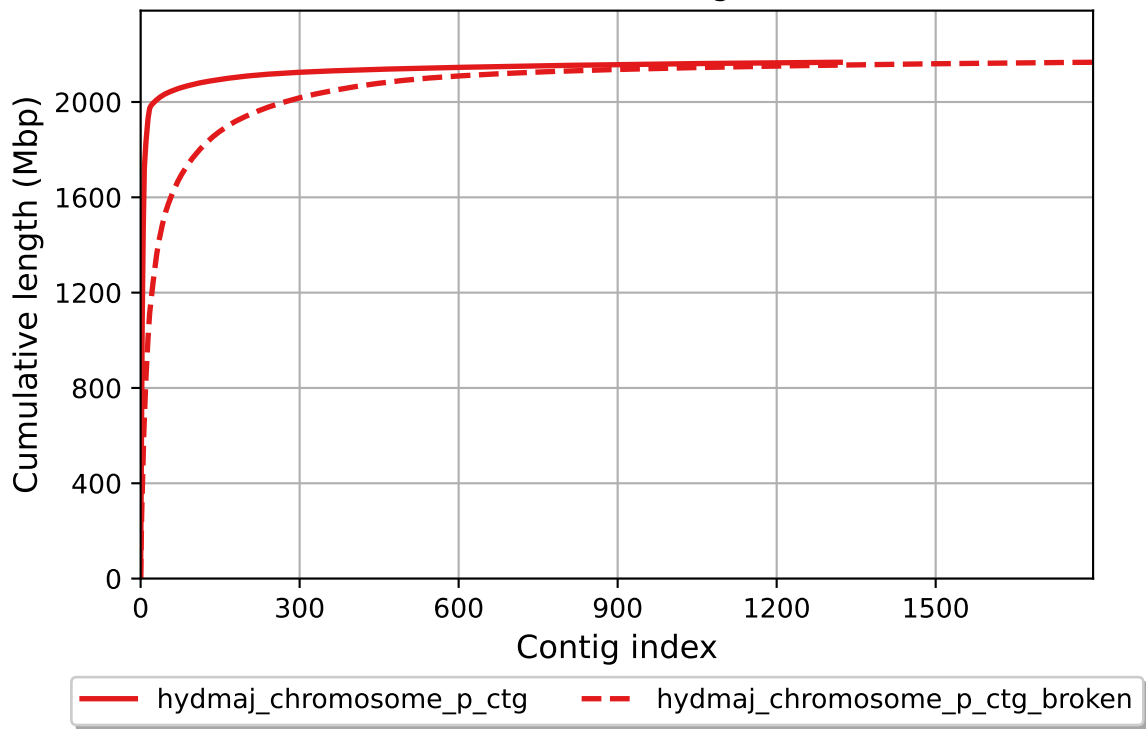
	hyd:maj_chromosome_p_ctg	hyd:maj_chromosome_p_ctg_broken
# contigs (>= 0 bp)	1320	-
# contigs (>= 1000 bp)	1320	1797
# contigs (>= 5000 bp)	1320	1797
# contigs (>= 10000 bp)	1319	1796
# contigs (>= 25000 bp)	1083	1550
# contigs (>= 50000 bp)	560	1000
Total length (>= 0 bp)	2166703382	-
Total length (>= 1000 bp)	2166703382	2166655682
Total length (>= 5000 bp)	2166703382	2166655682
Total length (>= 10000 bp)	2166695555	2166647855
Total length (>= 25000 bp)	2162054054	2161798024
Total length (>= 50000 bp)	2143349717	2142078447
# contigs	1320	1797
Largest contig	434526931	156353921
Total length	2166703382	2166655682
GC (%)	40.50	40.50
N50	268276564	35743180
N75	106938139	5167575
L50	3	16
L75	7	62
# N's per 100 kbp	2.20	0.00

All statistics are based on contigs of size >= 500 bp, unless otherwise noted (e.g., "# contigs (>= 0 bp)" and "Total length (>= 0 bp)" include all contigs).

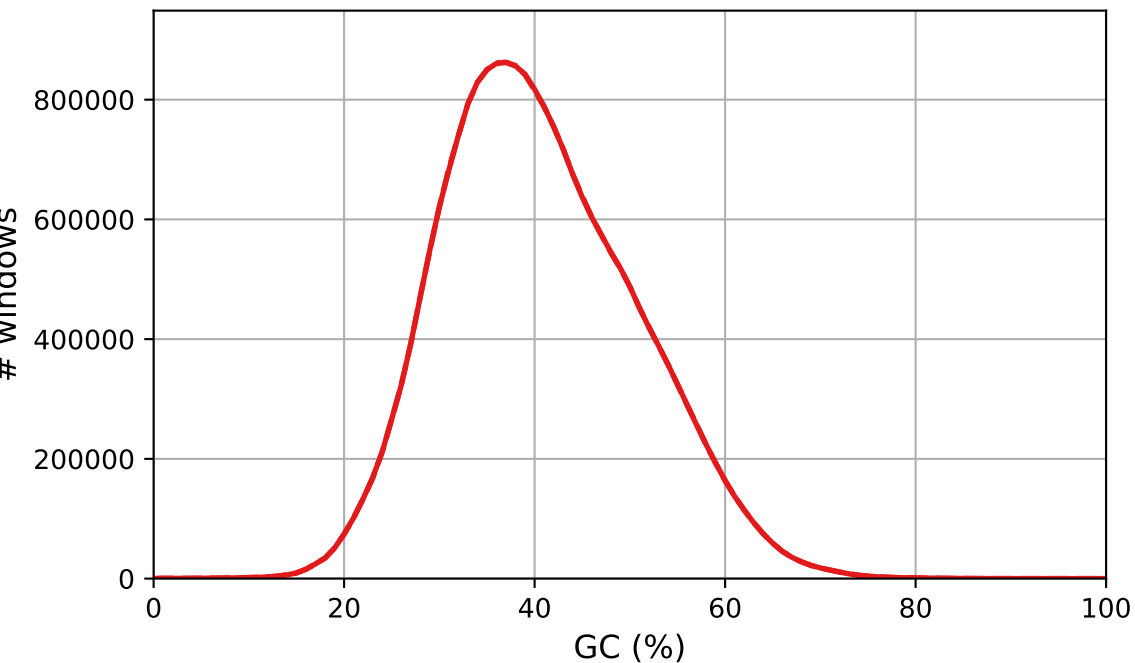


— hyd:maj_chromosome_p_ctg - - - hyd:maj_chromosome_p_ctg_broken

Cumulative length



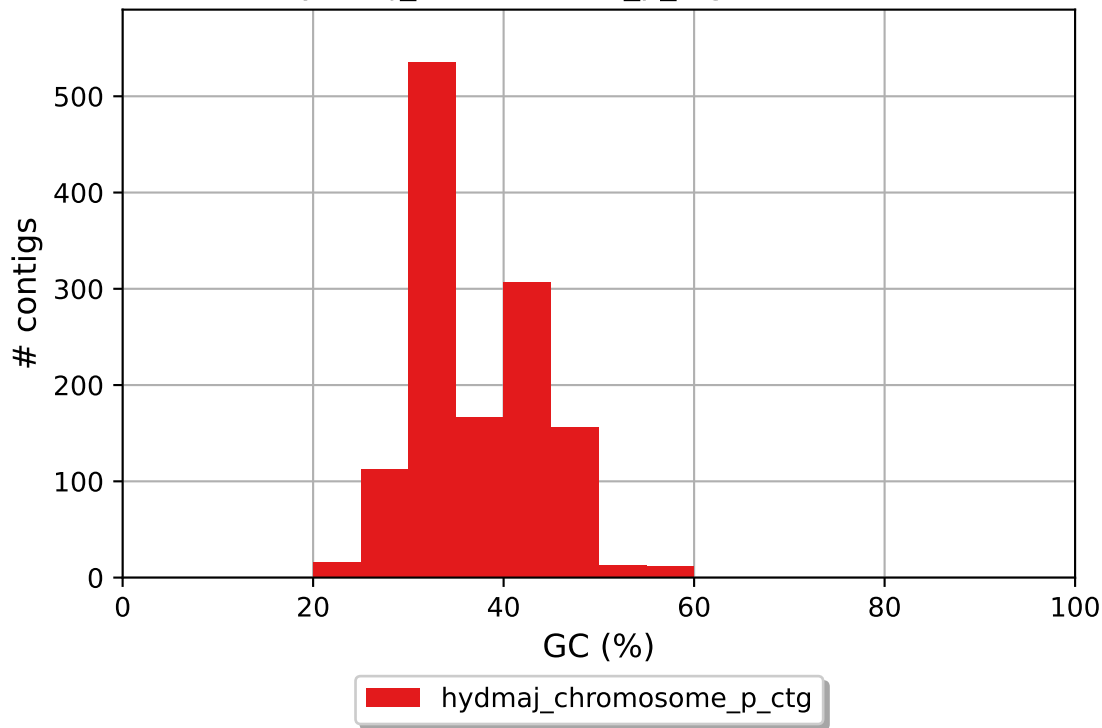
GC content



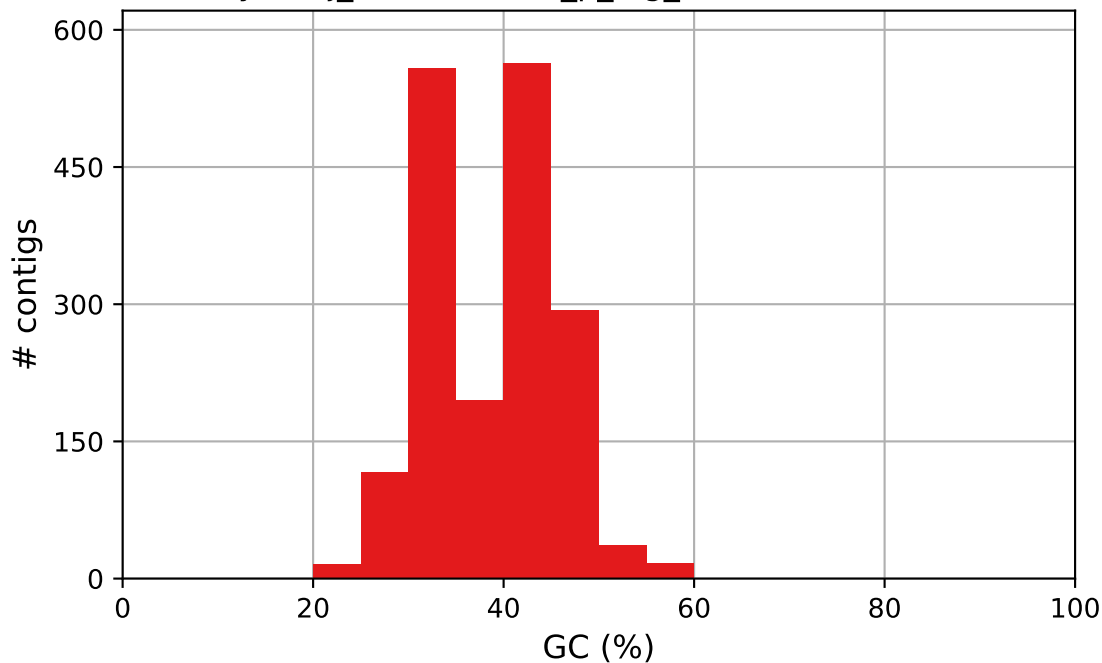
— hydmap_chromosome_p_ctg

- - hydmap_chromosome_p_ctg_broken

hydmaj_chromosome_p_ctg GC content



hydماج_chromosome_p_ctg_broken GC content



hydماج_chromosome_p_ctg_broken