

Petroleum Analysis Dashboard



Reset Filters

\$5.65  
Max Price

\$2.44  
Min Price

\$3.67  
Average Price

Date

1/1/2024

12/30/2024

Region

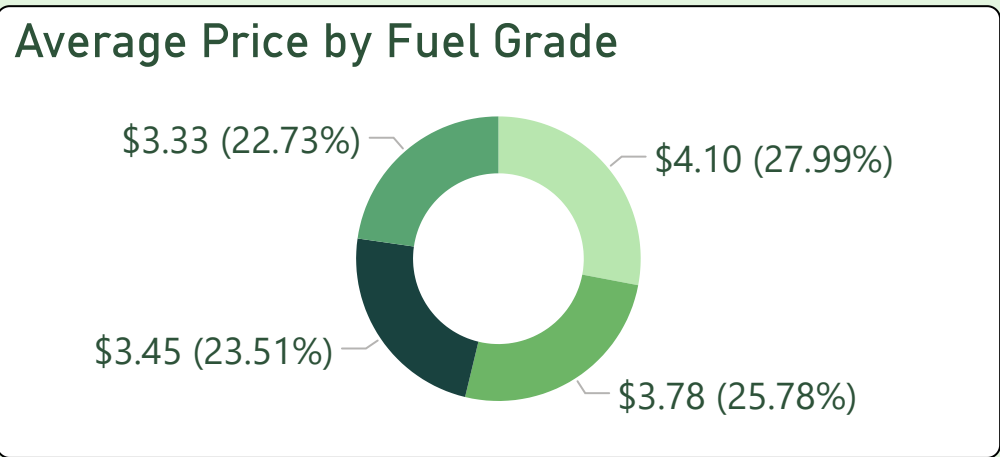
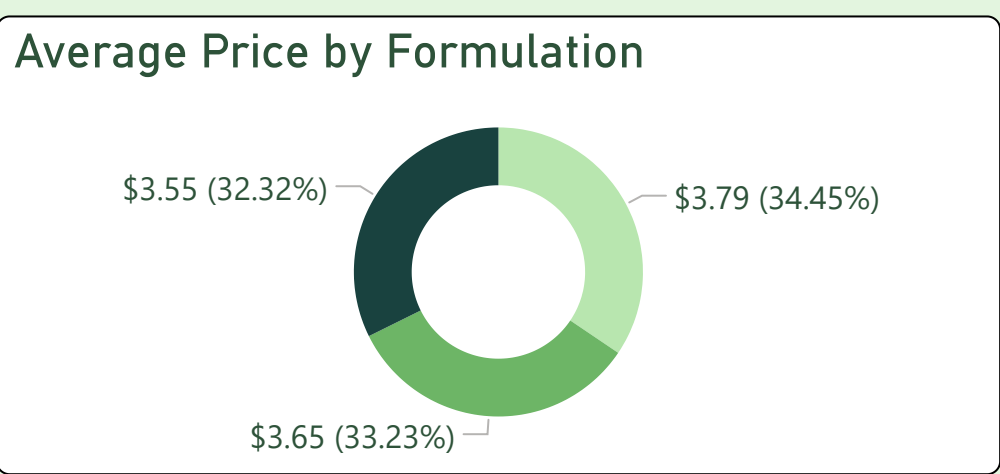
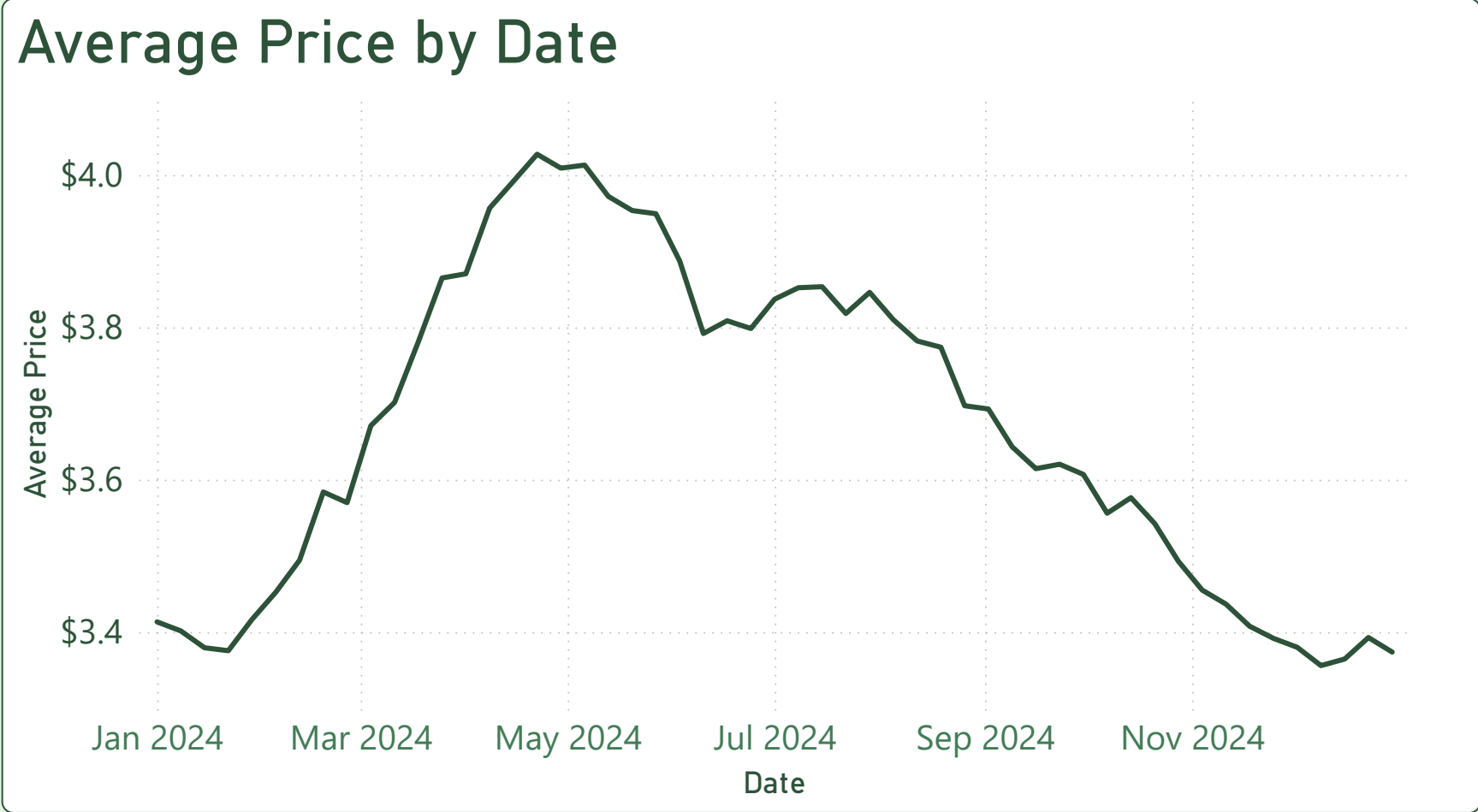
All

Formulation

All

Fuel Type

All



Month	All	Midgrade	Premium	Regular	Total
Apr	\$3.76	\$4.07	\$4.40	\$3.65	\$3.97
All	\$3.75	\$4.07	\$4.40	\$3.64	\$3.97
Conventional	\$3.64	\$3.92	\$4.27	\$3.56	\$3.85
Reformulated	\$3.88	\$4.23	\$4.53	\$3.74	\$4.10
Aug	\$3.55	\$3.88	\$4.20	\$3.43	\$3.77
Dec	\$3.15	\$3.50	\$3.82	\$3.03	\$3.37
Feb	\$3.31	\$3.64	\$3.95	\$3.20	\$3.53
Jan	\$3.18	\$3.51	\$3.83	\$3.07	\$3.40
Jul	\$3.62	\$3.95	\$4.28	\$3.51	\$3.84
Jun	\$3.60	\$3.94	\$4.26	\$3.49	\$3.82
Mar	\$3.54	\$3.86	\$4.18	\$3.43	\$3.75
May	\$3.76	\$4.08	\$4.41	\$3.64	\$3.97
Nov	\$3.20	\$3.54	\$3.87	\$3.08	\$3.42
Oct	\$3.32	\$3.66	\$3.99	\$3.20	\$3.54
Sep	\$3.41	\$3.75	\$4.09	\$3.29	\$3.64
Total	\$3.45	\$3.78	\$4.10	\$3.33	\$3.67

