



\$24,9M

REVENUE

\$10,5M

PROFIT

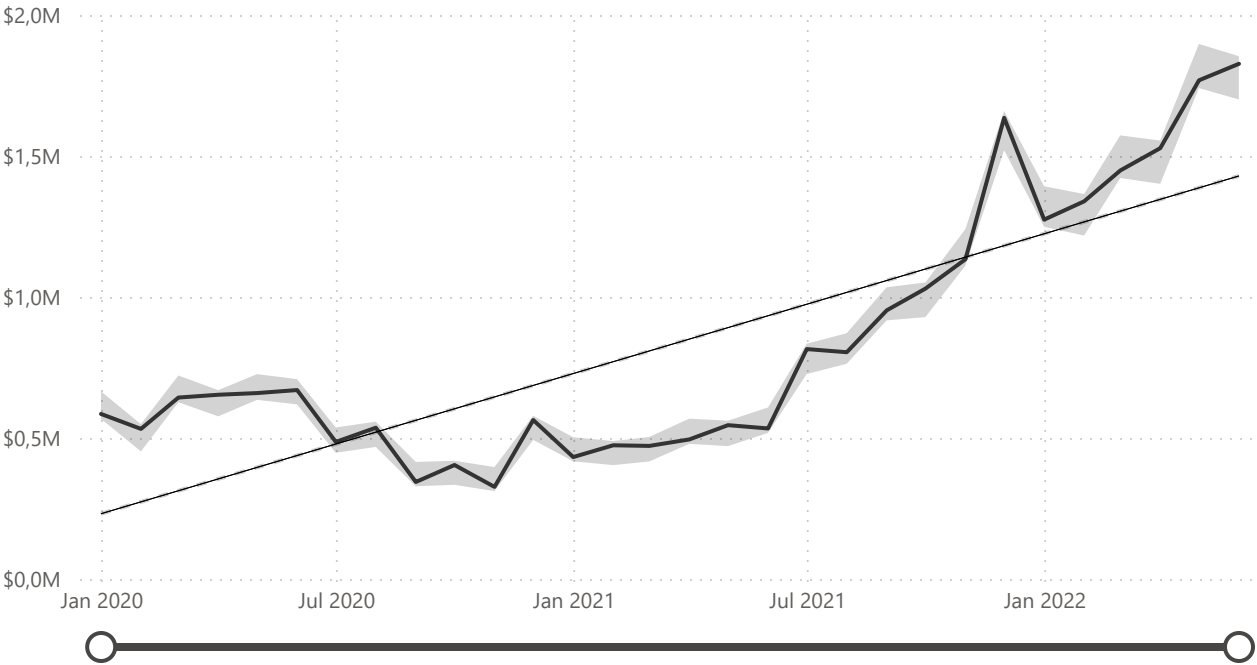
25,2K

ORDERS


2,2 %

RETURN RATE

Revenue Trending



Orders by Category



Top 10 Products

	Orders	Revenue	Return %
AWC Logo Cap	2.062,0	\$35.882	1,11 %
Fender Set - Mountain	1.975,0	\$87.041	1,36 %
Mountain Bottle Cage	1.896,0	\$38.062	2,02 %
Mountain Tire Tube	2.846,0	\$28.333	1,64 %
Patch Kit/8 Patches	2.952,0	\$13.506	1,61 %
Road Tire Tube	2.173,0	\$17.265	1,55 %
Sport-100 Helmet, Black	1.940,0	\$65.270	2,68 %
Sport-100 Helmet, Blue	1.995,0	\$67.120	3,31 %
Sport-100 Helmet, Red	2.099,0	\$73.444	3,33 %
Water Bottle - 30 oz.	3.983,0	\$39.755	1,95 %

Monthly Revenue

\$1,83M✓

Prev Month: \$1,77M (+3.31%)

Monthly Orders

2.146,0!

Prev Month: 2.165 (-0.88%)

Monthly Revenue

166✓

Prev Month: 169 (+1.78%)

Most Ordered Product Type:

Tires and Tubes

Most Returned Product Type:

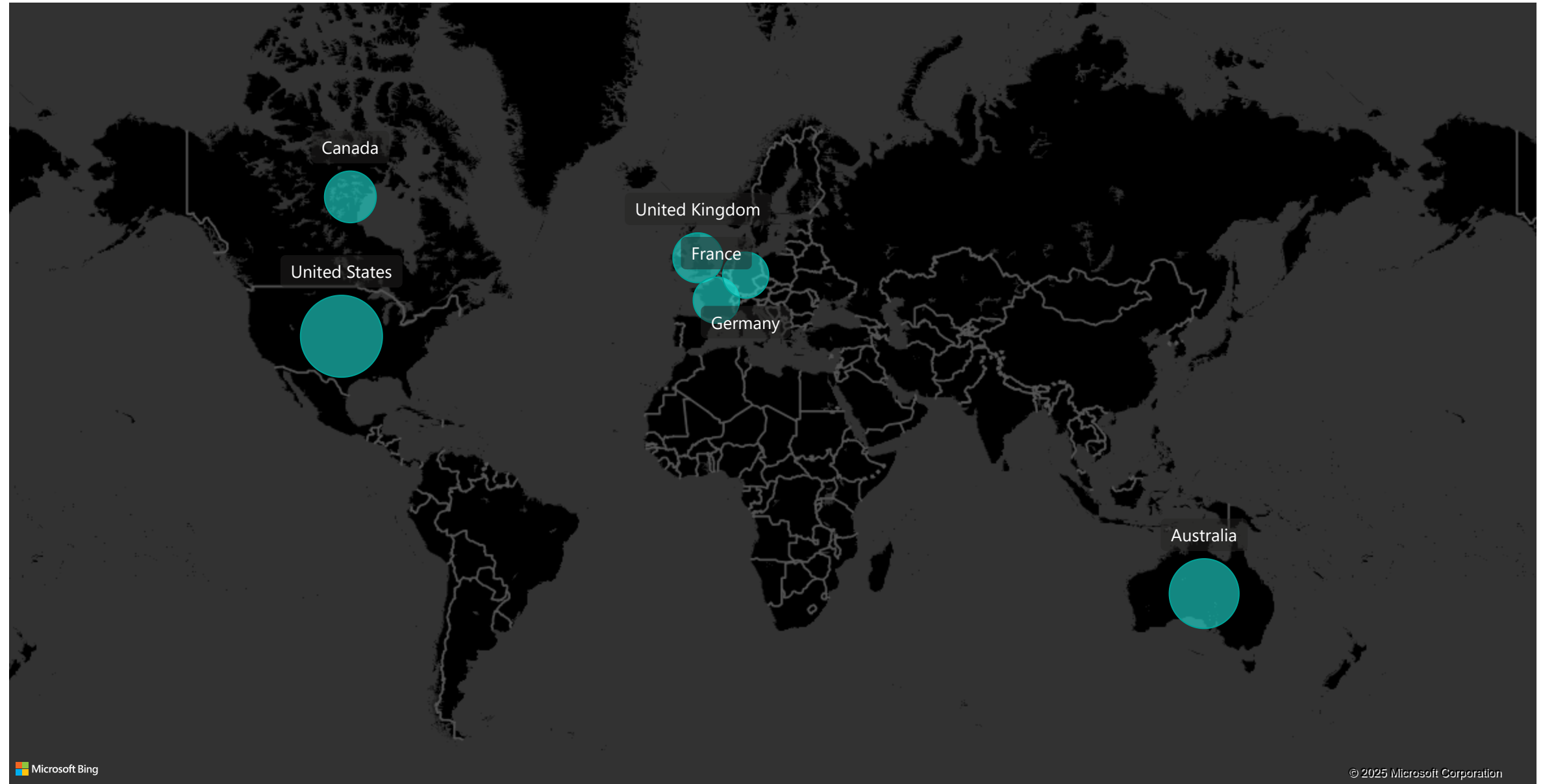
Shorts

Select all

Europe

North America

Pacific



Selected Product

Water Bottle -
30 oz.

Monthly Orders vs. Target



Monthly Revenue vs. Target



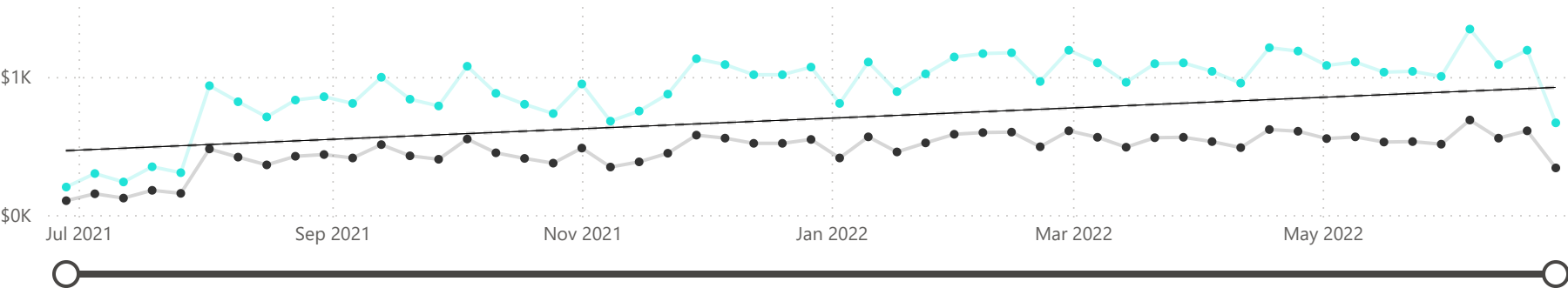
Monthly Profit vs. Target



Price Adjustment

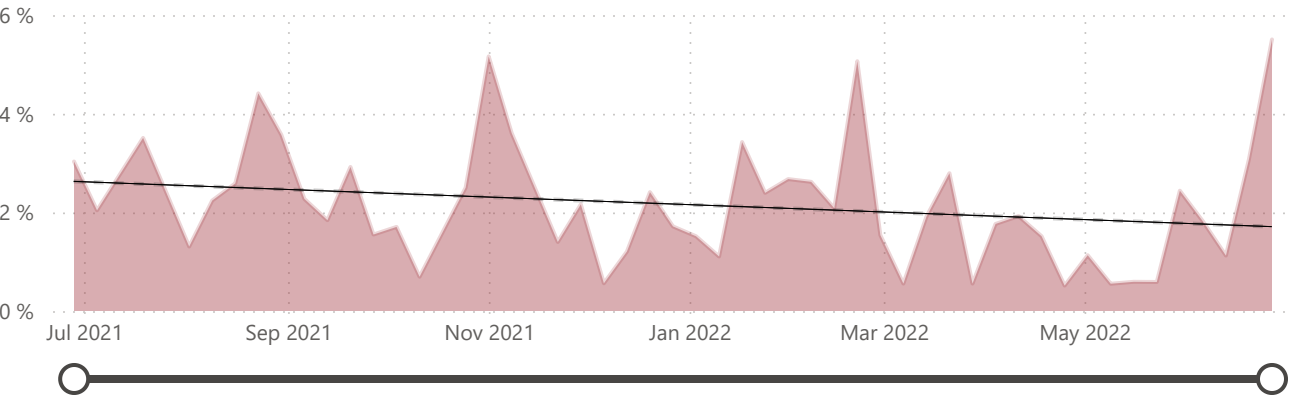
0,60

● Total Profit ● Adjusted Profit



Product Metric Selection

- ☐ Orders
- ☐ Revenue
- ☐ Profit
- ☐ Returns
- ☒ Return %



Report Summary

Total orders for **Water Bottle - 30 oz.** were 404

Adjusted Profit (230,30% increase) and Total Profit (230,30% increase) both trended up between Monday, June 28, 2021 and Monday, June 27, 2022.

Across all metrics, Adjusted Profit had the most interesting recent trend and started trending up on Monday, December 6, 2021,



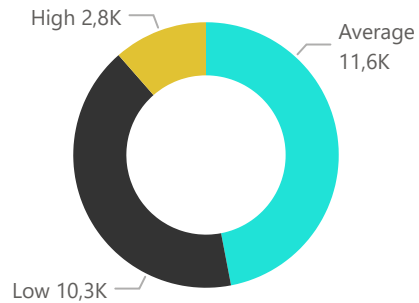
17,4K

UNIQUE CUSTOMERS

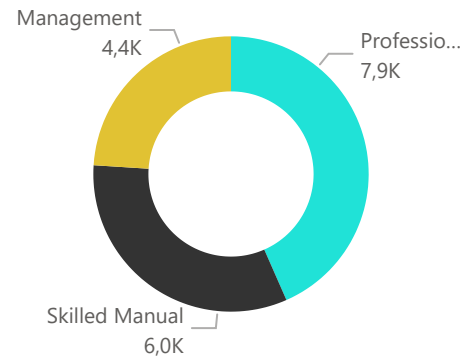
\$1.431

REVENUE PER CUSTOMER

Orders by Income Level

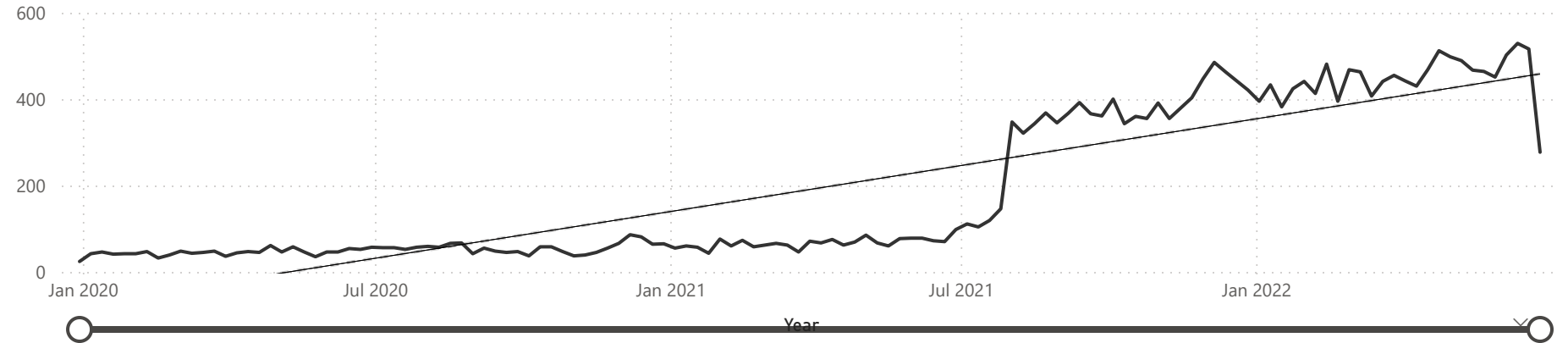


Orders by Occupation



Total Customers

Revenue per Customer



Top 100 Customers

CustomerKey	Full Name	Orders	Revenue
11433	Mr. Maurice Shan	6,0	\$12.408
11439	Mrs. Janet Munoz	6,0	\$12.015
11241	Mrs. Lisa Cai	7,0	\$11.330
11417	Mrs. Lacey Zheng	7,0	\$11.086
11420	Mr. Jordan Turner	7,0	\$11.022
11242	Mr. Larry Munoz	7,0	\$10.852
13263	Mrs. Kate Anand	4,0	\$10.437
12655	Mr. Larry Vazquez	4,0	\$10.395
11425	Mrs. Ariana Gray	6,0	\$10.391
12631	Mr. Clarence Gao	4,0	\$10.332
12650	Mr. Aaron Wright	4,0	\$10.329
13405	Mr. Ethan Bryant	4,0	\$10.309
11429	Mr. Marco Lopez	6,0	\$10.290
12632	Mrs. Bonnie Nath	4,0	\$10.283
11245	Mr. Ricky Vazquez	4,0	\$10.166
11237	Mr. Clarence Anand	4,0	\$10.065
11428	Mrs. Deanna Perez	4,0	\$9.762
11427	Mrs. Desiree Dominguez	4,0	\$9.718
Total		1.272,0	\$615.329

Top Customer (by Revenue):

Mr. Maurice Shan

Orders:

6

Revenue:

\$12,4K



Among customers and skilled manual roles in 2022 Ruben Suarez had the most revenue at \$4.683