


PWM Drawer

Content


- ▶ Types of Displays
- ▶ Graphical LCD
- ▶ PWM generator

Types of Displays

LEDs



LED Matrix




LED Segments



Character Liquid Crystal Display



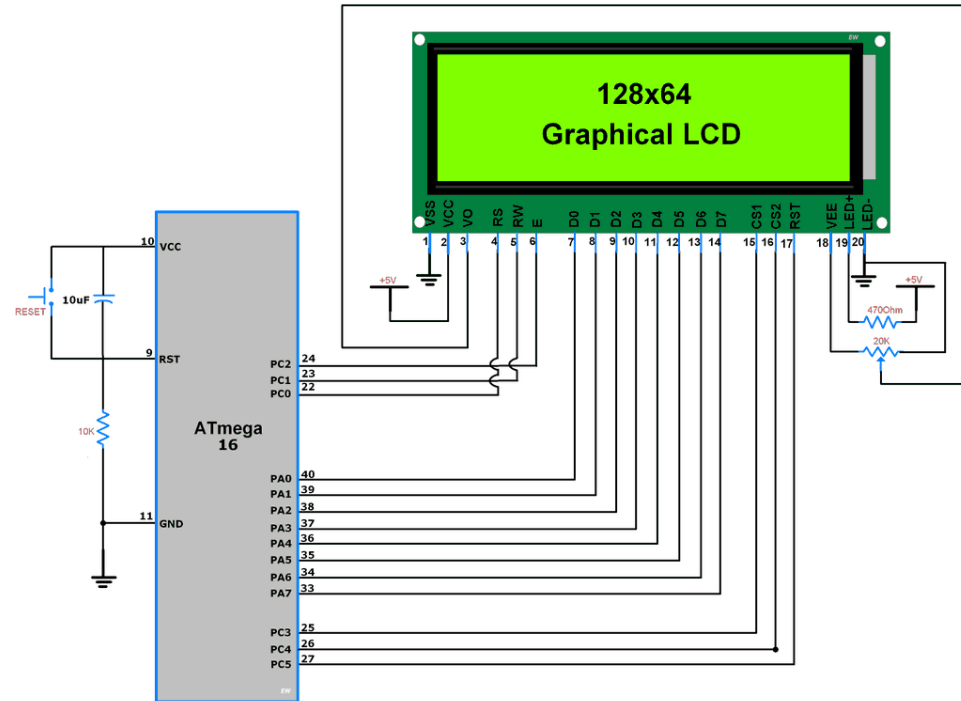
Graphical Liquid Crystal Display



Thin Film Transistor Liquid Crystal Display (TFT LCD)



Graphical LCD



Graphical LCD

► Initialization

- To initialize the display, we need to do the below steps,
- Send Display OFF command i.e. 0x3E
- Send Y address e.g. here 0x40 (Start address).
- Send X address (Page) e.g. here 0xB8 (Page0).
- Send Z address (Start line) e.g. here 0xC0 (from 0th line).
- Now send Display ON command i.e. 0x3F

PWM DRAWER

- ▶ We use the following :
 - Graphical LCD
 - PWM generator
 - External interrupt
 - Timer 0



Thank you