

Detecting Adverse Drug Reactions from Twitter through Domain-Specific Preprocessing and BERT Ensembling

Amy Breden

UC Berkeley School of Information
amy.breden@berkeley.edu

Lee Moore

UC Berkeley School of Information
lee.moore@berkeley.edu

Abstract

The automation of adverse drug reaction (ADR) detection in social media would revolutionize the practice of pharmacovigilance, supporting drug regulators, the pharmaceutical industry and the general public in ensuring the safety of the drugs prescribed in daily practice. Following from the published proceedings of the Social Media Mining for Health (SMM4H) Applications Workshop & Shared Task in August 2019, we aimed to develop a deep learning model to classify ADRs within Twitter tweets that contain drug mentions. Our approach involved fine-tuning BERT_{LARGE} and two domain-specific BERT implementations, BioBERT and Bio + clinicalBERT, applying a domain-specific preprocessor, and developing a max-prediction ensembling approach. Our final model resulted in state-of-the-art performance on both F_1 -score (0.6681) and recall (0.7700) outperforming all models submitted in SMM4H 2019 and during post-evaluation.

1 Introduction

Adverse drug reactions are one of the leading causes of hospitalizations and deaths globally. New pharmaceuticals are approved by the FDA with limited clinical data relative to the size of the populations subsequently prescribed these drugs, making their real-world safety profile uncertain. Current methods for ADR monitoring such as post-marketing surveillance studies do not take advantage of the wealth of information shared by the public on the internet, resulting in an untapped opportunity for automatic detection and extraction of this information from social media platforms such as Twitter. Existing models underperform in this

context due to misspellings and frequent use of idiomatic, ambiguous and sarcastic expressions in social media (Sarker and Gonzalez, 2015).

When considering evaluation criteria it is important to take into account the context of the potential use case. The value of automatic ADR detection in social media for pharmacovigilance will be for (1) identifying novel drug reactions in a wider population not currently identified by more traditional data collection means and (2) increasing the speed by which ADRs are identified. In the context of Twitter, drug use mentions are rare with less than 1% of all tweets even mentioning drug names (Meng et al., 2017) with our dataset further highlighting that less than 10% of these drug-related tweets may represent ADR mentions. For these reasons, we argue that recall is the most important performance metric given the focus on identifying all true ADRs. Whilst precision is relevant, it is not critical since false ADRs can be filtered out in downstream tasks, so there is limited harm in falsely identified ADRs while there is significant public good in correctly identifying ADRs which may not be identified as readily using current methods.

Our study aims to achieve state-of-the-art results, specifically on F_1 -score and recall, on a dataset used as part of an annual competition on classifying Twitter tweets as either reporting an adverse drug reaction or not. We use BERT_{LARGE} as our baseline, with hyperparameters selected based on the 2019 winning team’s model. For our contribution, we fine-tuned two domain-specific BERT implementations, BioBERT (Lee et al., 2019) and Bio + clinicalBERT (Alsentzer et al., 2019), applied a domain-specific preprocessor, and developed a novel ensembling approach.

2 Background

The first notable attempts at classifying ADRs from Twitter were published in 2015 (Sarker and

Table 1: Preprocessor Components, Description and Status Relative to the Dirkson *et al* Approach

Component	Status	Description
Anonymize	Unchanged	Replaces URLs with "-URL-", removes usernames from email addresses while retaining the email domain, and removes copyright and trademark logos
Expand contractions	Removed	Expands contractions (e.g. expand "don't" into "do not")
Expand abbreviations	Removed	Expands domain-specific (patient forum) abbreviations
Sarker normalizer	Removed	Normalizes British English to American English, normalizes slang abbreviations, and removes repeated characters
Spell corrector	Removed	For tokens not in dictionary, updates spelling based on edit distance, similarity, and relative frequency in a biomedical reference dictionary
Replace handles	Modified	Replaces twitter handles with "-TH-" (original code removed handles)
Remove hashtags	Added	If word starts with "#", remove "#" symbol but keep the word
Lowercase	Modified	Converts tokens to lowercase (required for Drug Normalizer step)
Drug normalize	Added	Converts drug brand names to generic names

Gonzalez, 2015) applying natural language processing techniques for feature extraction and traditional machine learning models such as support vector machine classifiers. Following this, an annual meeting entitled Social Media Mining for Health (SMM4H) Applications Workshop & Shared Task arose which has met over four consecutive years, with the latest meeting in August 2019. An annotated corpus of tweets has developed alongside this work, currently consisting of 25,678 labeled tweets available for training and an additional 4,575 tweets used for model evaluation as part of the ongoing competition (Weissenbacher et al., 2019).

The most recent meeting of SMM4H confirmed that techniques used to tackle this task have evolved alongside the developments in deep learning architectures more generally, with the 2018 dominance of convolutional and recurrent neural networks being overtaken in 2019 with neural architectures using word embeddings pretrained with Bidirectional Encoder Representations from Transformers (BERT) (Devlin et al., 2019). The performance on classifying tweets improved from 0.522 F_1 -score (0.442 precision, 0.636 recall) in SMM4H 2018 to 0.646 F_1 -score (0.608 precision, 0.689 recall) in SMM4H 2019 (Weissenbacher et al., 2019). The winning team’s approach involved retraining BERT on a large-scale unlabeled corpus of 1.5 million tweets extracted from Twitter based on the 150 drug names collected from the training set (Chen et al., 2019). While these are the highest scores seen to date on this dataset, there is still room for improvement on this task. One such improvement of the BERT-based models presented at SMM4H 2019 could be the inclusion of domain-specific preprocessing, with one approach by Dirkson *et al* (2019) for lexical normalization of medical social media data achieving a 0.8% re-

duction in out-of-vocabulary terms on spell correction tasks in cancer-related patient forums.

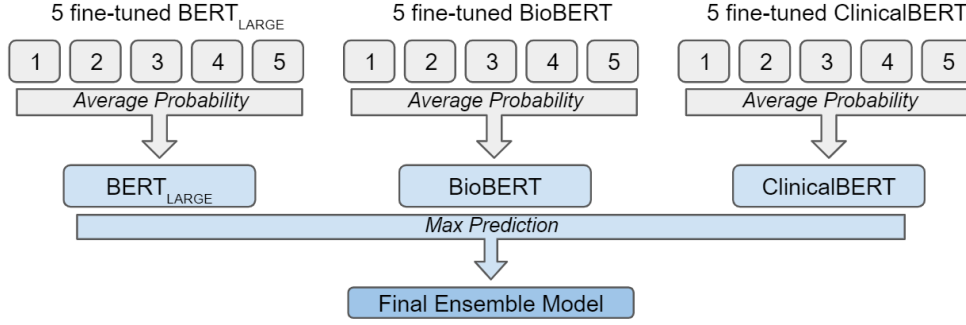
3 Methods

Our models were built using the TensorFlow implementation of BERT with cTPU on Google Colab, loosely based on code published by Dharmendra Choudhary (Choudhary, 2019). Our baseline model uses BERT_{LARGE} with a single additional affine layer and sigmoid for the ADR classification task with hyperparameters selected from the SMM4H 2019 winning team of Chen *et al* (2019). Three BERT-based models were then implemented with identical but alternative hyperparameters selected relative to our baseline model:

- BERT_{LARGE}, uncased
- BioBERT; initialized from BERT_{BASE} and pre-trained on biomedical corpora, including PubMed abstracts (4.5B words) and Pubmed Central/PMC full-text articles (13.5B words)
- Bio + clinicalBERT (known from here onwards just as ClinicalBERT); initialized from BioBERT, then pre-trained on 2M clinical notes

Our preprocessing approach was based on the lexical normalization method proposed by Dirkson *et al* (2019) which featured a spell correction module for medical social media. We tested three variations of the preprocessor on our training data, ultimately finding a simplified normalizer (including drug name normalizer module) without the spell correction module to be the best performing. The addition of the drug normalizer module to convert brand names of drugs to their generic equivalent utilized Dirkson’s DrugNorm method (2019). The full list of modifications made to Dirkson’s preprocessor to create our final preprocessor are described in Table 1.

Notably, despite the success of the spell cor-

Figure 1: Final Ensembling Approach**Table 2:** Examples of Erroneous Alterations Due to Preprocessor Spell Corrector

Original	Altered	Likely Intended Meaning
gerd	germs	Gastroesophageal reflux disease
imigran	migraine	Brand name for Sumatriptan
lovan	prozac	Brand name for Fluoxetine

rector component in reducing out-of-vocabulary terms in previous research, we decided to exclude it from our model due to our determination that an unacceptable number of erroneous alterations to the text were resulting from its use (see Table 2 for examples).

We split our training set 80/20 into training and dev sets for the purposes of fine-tuning our models. Due to the model variability resulting from each fine-tuning run of the training set (described further in the Results & Discussion section), we ran five models for each model type. We then applied an ensembling method that included averaging the predicted probabilities across runs, then using a maximum positive probability ensemble technique, whereby we predicted the positive class for a tweet if any of the three included models predicted the positive class (see Figure 1).

Our final approach was evaluated by fine-tuning our models on the full training set (25,678 tweets) and then evaluating these on a test dataset (4,575 tweets) on the post-evaluation competition platform (SMM4H, 2019). Key performance metrics are consistent with the SMM4H 2019 competition: F_1 -score, precision, and recall. However, we prioritized optimizing recall over precision for reasons described in our Introduction section.

Table 3: Average Prediction on Test set for Baseline BERT

	1	2	3	4	5	Avg	Chen ¹
F_1	0.59	0.63	0.62	0.63	0.62	0.618	0.618
P	0.64	0.66	0.64	0.66	0.67	0.654	0.646
R	0.55	0.61	0.61	0.60	0.57	0.587	0.593

¹ based on Chen 2019’s dev set

4 Results

4.1 Baseline models

Our baseline model, using the SMM4H winning team’s model parameters but without their corpus for retraining, reported as "BERT_noRetrained" (Chen et al., 2019), struggled with convergence for roughly 30% of the models trained, resulting in F_1 -scores of 0, given that it predicted the negative class during evaluation for every test example. We therefore ran the model multiple times and only included the results of the first five models with non-zero scores as our baseline. The results of the five converging baseline models on the test set and their average are presented in Table 3. Notably, the F_1 -score is nearly identical to that reported by Chen et al (2019). Due to this convergence issue, we decreased our learning rate from 5e-5 to 2e-5 for our subsequent models.

Additionally, we discovered that the number of epochs set at 20 was unnecessary for our models, likely due to the relatively small size of our dataset. While the loss after the first epoch ranged between 0.001 and 1.0, by the fourth epoch our training loss would consistently drop below 0.001 (see Figure 2). We consequently reduced this hyperparameter to 8 to reducing training time.

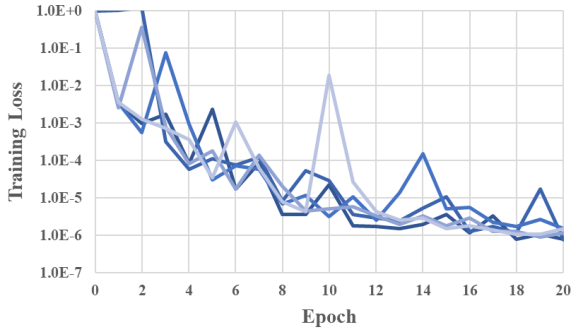
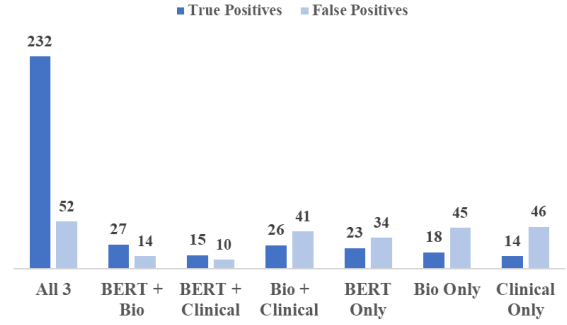
4.2 Model variability analysis

We hypothesized that the variability in predictions observed as part of our baseline model were due either to the relatively small training set or due

Table 4: Standard Deviations from 5 Runs on Scenarios Aimed to Reduce Variability in Performance

Index	Scenario	BERT _{LARGE} ¹		BioBERT	
		F_1 StDev	Recall StDev	F_1 StDev	Recall StDev
0	Original	0.014	0.017	0.007	0.015
1	Training set with 3x positive examples	0.010	0.024	0.011	0.011
2	Batch size = 128	0.013	0.022	0.004	0.011
3	Loss with 2x positive weights	0.007	0.013	0.011	0.017
4	Dropout = 0.2	0.012	0.022	0.007	0.006
5	1&2 combined	0.007	0.009	0.012	0.013
6	1&2&3&4: All combined	0.008	0.011	0.007	0.020

¹ This version of BERT_{LARGE} also included additional preprocessing which was not ultimately included in our final models

Figure 2: Training Loss After Each Epoch for 5 Runs on BioBERT with Preprocessor**Figure 3:** Sources of False Positives and True Positives: Max Ensemble on Dev Set with Preprocessor

to the general rarity of positive examples in our corpus. Four alternative model specifications, and some combinations of these four alternatives, were evaluated to determine if we could minimize this variability. These four changes included:

1. Altering the training set by making two additional copies of each positive-label example (i.e. those labeled as an ADR)
2. Increasing the batch size from 32 to 128
3. Adjusting our loss function to weigh positive weights three times higher than negative weights
4. Increasing the dropout rate from 0.1 to 0.2

Each scenario was run 5 times on our dev set with the output metric being the standard deviation for both F_1 -score and recall. These were run over both BERT_{LARGE} and BioBERT models and presented in Table 4.

This analysis did not uncover any consistent themes on approaches that could reduce the variability observed within the model predictions. Furthermore, given that no other model outputs showed cause for concern, we accepted this variability as a consequence of our particular task and managed this issue by taking the average prediction from five model runs for each of our final BERT models.

4.3 Final models

The average prediction results, based on five runs of each model, for each of our six model types (BERT_{LARGE}, BioBERT, ClinicalBERT with and without our preprocessor) are presented in Table 5. BERT_{LARGE} outperformed BioBERT and ClinicalBERT on all performance metrics when no preprocessor was applied with F_1 -scores of 0.65, 0.59, and 0.58 respectively. However, the difference in performance lessened considerably when the preprocessor was applied, with ClinicalBERT in particular observing improved predictions, with F_1 -score increasing from 0.58 to 0.62 and recall increasing from 0.55 to 0.61.

Despite the poorer performance of BioBERT and ClinicalBERT, ensemble methods demonstrate that these alternative representations capture additional information which BERT_{LARGE} does not. This is demonstrated in Figure 3 where 16.3% of true positives in our dev set with preprocessor ensemble were captured by either BioBERT or ClinicalBERT but not BERT_{LARGE}. Our best performing model resulted from ensembling the three BERT models with preprocessor as seen in Table 5 with F_1 -score increasing by 0.02 and recall increasing by a substantial 0.16 points relative

Table 5: Average Prediction for BERT_{LARGE}, BioBERT, ClinicalBERT and Max Ensemble Results with and without Preprocessor

<i>No preprocessor</i>	BERT	BioBERT	ClinicalBERT	Max Ensemble
F_1 -score	0.6446	0.5915	0.5809	0.6378
Precision	0.6695	0.6200	0.6180	0.5663
Recall	0.6214	0.5655	0.5479	0.7300
<i>Preprocessor</i>	BERT PP	BioBERT PP	ClinicalBERT PP	Max Ensemble PP
F_1 -score	0.6475	0.6153	0.6212	0.6681
Precision	0.6907	0.6577	0.6360	0.5900
Recall	0.6097	0.5793	0.6076	0.7700

to our BERT_{LARGE} model.

5 Discussion

Our research suggests that ensembling various BERT implementations (general domain BERT_{LARGE} and domain-specific BioBERT and ClinicalBERT) and applying a simple domain-specific preprocessing technique can improve predictions for ADR classification in social media. Our best ensemble model has a recall of 0.770 compared to baseline of 0.587 and F_1 -score of 0.668 compared to baseline of 0.618. This model outperformed the best results on both metrics presented at the August 2019 meeting of SMM4H as well as exceeded all results submitted on the competition platform since the meeting in post-evaluation (as of Dec 7, 2019).

Notably, our BERT_{LARGE} model with preprocessor performed as well as the SMM4H 2019 winning team’s model, which involved retraining BERT_{LARGE} on a sizable Twitter corpus. This suggests that simple preprocessing techniques are still valuable to implement in the context of state-of-the-art representation models such as BERT. Of all components in our preprocessor, we believe the drug normalizer, which translates brand names of drugs into generic names, is the most important. After examining the outputs of models with no preprocessor, we noticed that many of the false negative examples contained the brand name of a drug, rather than the generic name. The generic names of drugs often contain similar suffixes for drugs in the same family, so when the BERT tokenizer is applied it is able to create more meaningful tokens from the generic drug names. For example, quetiapine (que ##tia ##pine) and olanzapine (o ##lan ##za ##pine) both share the same last token (##pine), while their brand name equivalents, Seroquel (se ##ro ##quel) and Zyprexa (z ##y ##p ##re ##xa), have no tokens in common. We hypothesize this ability to create more meaningful, generalizable tokens is why the addition of

the drug normalizer improved the F_1 -score and recall for models pretrained on biomedical corpora (BioBERT and ClinicalBERT) by 2.4% - 10.9%. While the preprocessor did not have a similar effect on F_1 -score and recall for BERT_{LARGE}, this is expected as brand names of drugs are often more commonly used outside of biomedical corpora.

Despite our efforts to identify a way to minimize the variability in model predictions, each of our final models continue to have a standard deviation of approximately 0.01 which we attribute to the skewness of the classification task at hand and the limited amount of training data available. It is likely that other researchers who developed BERT-based models for this task may have suffered from similar challenges. It was due to this variability that our ensembling approach begins by taking an average prediction of 5 trained models for each of our three BERT models, which effectively operates as a majority vote for each classification. Ensembling according to the max prediction across the resulting BERT_{LARGE}, BioBERT and ClinicalBERT ensembled models ensured we maximized recall by taking information distinctly gleaned from each of these three model.

Our contribution has been the development of a deep learning model combining improved preprocessing and ensembling which has resulted in state-of-the-art results for this ADR classification task. Despite our success in developing this model, we identified two main limitations associated with this work in the context of its ideal use case: real time monitoring of social media platforms for ADRs. Firstly, such a large ensemble model would not be realistic to put into production and indeed alternative methods such as simpler single-layer BiLSTM distilled from BERT-based models (Tang et al., 2019) may be more suited to a real-time task. Secondly, this classification task only represents the first task that should be automated, with ADR mention extraction and normalization also required. The performance of ex-

isting models to perform these downstream tasks have considerable room for improvement (Weissenbacher et al., 2019) and should be the focus of further research.

References

- Emily Alsentzer, John Murphy, William Boag, Wei-Hung Weng, Di Jindi, Tristan Naumann, and Matthew McDermott. 2019. [Publicly available clinical BERT embeddings](#). In *Proceedings of the 2nd Clinical Natural Language Processing Workshop*, pages 72–78, Minneapolis, Minnesota, USA. Association for Computational Linguistics.
- Shuai Chen, Yuanhang Huang, Xiaowei Huang, Haoming Qin, Jun Yan, and Buzhou Tang. 2019. [HITSZ-ICRC: A report for SMM4H shared task 2019-automatic classification and extraction of adverse effect mentions in tweets](#). In *Proceedings of the Fourth Social Media Mining for Health Applications (#SMM4H) Workshop & Shared Task*, pages 47–51, Florence, Italy. Association for Computational Linguistics.
- Dharmendra Choudhary. 2019. [Bert fine-tuning on quora question pairs](#). Accessed: 2019-09-30. <https://medium.com/@drcjudelhi/bert-fine-tuning-on-quora-question-pairs-b48277787285>.
- Jacob Devlin, Ming-Wei Chang, Kenton Lee, and Kristina Toutanova. 2019. [BERT: Pre-training of deep bidirectional transformers for language understanding](#). In *Proceedings of the 2019 Conference of the North American Chapter of the Association for Computational Linguistics: Human Language Technologies, Volume 1 (Long and Short Papers)*, pages 4171–4186, Minneapolis, Minnesota. Association for Computational Linguistics.
- Anne Dirkson. 2019. Normalizing drug names to a single generic drug name. <https://github.com/AnneDirkson/DrugNorm>. Accessed on 2019-10-26.
- Anne Dirkson, Suzan Verberne, Abeed Sarker, and Wessel Kraaij. 2019. [Data-Driven Lexical Normalization for Medical Social Media](#). *Multimodal Technologies Interact*.
- Jinhyuk Lee, Wonjin Yoon, Sungdong Kim, Donghyeon Kim, Sunkyu Kim, Chan Ho So, and Jaewoo Kang. 2019. [BioBERT: a pre-trained biomedical language representation model for biomedical text mining](#). *Bioinformatics*. Bt2682.
- HW Meng, S Kath, D Li D, and QC Nguyen. 2017. [National substance use patterns on twitter](#). *PLoS One*, 12(11):e0187691.
- A Sarker and G Gonzalez. 2015. [Portable automatic text classification for adverse drug reaction detection via multi-corpus training](#). *Journal of Biomedical Informatics*, 53:196–207.
- SMM4H. 2019. Shared task codalab competition. <https://competitions.codalab.org/competitions/20798>. Accessed: 2019-09-30.
- Raphael Tang, Yao Lu, Linqing Liu, Lili Mou, Olga Vechtomova, and Jimmy Lin. 2019. Distilling task-specific knowledge from bert into simple neural networks.
- Davy Weissenbacher, Abeed Sarker, Arjun Magge, Ashlynn Daughton, Karen O’Connor, Michael J. Paul, and Graciela Gonzalez-Hernandez. 2019. [Overview of the fourth social media mining for health \(SMM4H\) shared tasks at ACL 2019](#). In *Proceedings of the Fourth Social Media Mining for Health Applications (#SMM4H) Workshop & Shared Task*, pages 21–30, Florence, Italy. Association for Computational Linguistics.