

Claude

 claude.ai/chat/d2e83aab-21eb-418b-b7c5-7367acdb38be

Claude 3

BY ANTHROPIC

AA

Please explain the following GitHub Actions YAML file line-by-line:

```
" name: GitHub Actions Demo
run-name: ${ github.actor } is testing out GitHub Actions 🚀
on: [push]
jobs:
  Explore-GitHub-Actions:
    runs-on: ubuntu-latest
    steps:
      - run: echo "🎉 The job was automatically triggered by a ${ github.event_name
}} event."
      - run: echo "🐧 This job is now running on a ${ runner.os } server hosted by
GitHub!"
      - run: echo "🔗 The name of your branch is ${ github.ref } and your
repository is ${ github.repository }."
      - name: Check out repository code
        uses: actions/checkout@v4
      - run: echo "💡 The ${ github.repository } repository has been cloned to the
runner."
      - run: echo "💻 The workflow is now ready to test your code on the runner."
      - name: List files in the repository
        run: |
          ls ${ github.workspace }
      - run: echo "🍏 This job's status is ${ job.status }."
"
```

Certainly! Here's an explanation of the provided GitHub Actions YAML file line by line:

name: GitHub Actions Demo

This line sets the name of the workflow to "GitHub Actions Demo".

run-name: \${ github.actor } is testing out GitHub Actions 🚀

This line sets a dynamic name for each run of the workflow, which includes the GitHub username of the actor (the person who triggered the workflow) and the text "is testing out GitHub Actions 🚀".

on: [push]

This line specifies that the workflow will be triggered whenever there is a push event to the repository.

jobs:

This line starts the definition of the jobs in the workflow.

Explore-GitHub-Actions:

This line defines the name of the job as "Explore-GitHub-Actions".

```
runs-on: ubuntu-latest
```

This line specifies that the job will run on the latest version of the Ubuntu Linux operating system provided by GitHub-hosted runners.

```
steps:
```

This line starts the definition of the steps that will be executed in the job.

```
- run: echo "🎉 The job was automatically triggered by a ${github.event_name} event."
```

This step runs the `echo` command to print a message indicating that the job was triggered by the event specified in the `github.event_name` context.

```
- run: echo "🐧 This job is now running on a ${runner.os} server hosted by GitHub!"
```

This step prints a message indicating the operating system of the runner on which the job is running, using the `runner.os` context.

```
- run: echo "🔗 The name of your branch is ${github.ref} and your repository is ${github.repository}."
```

This step prints the name of the branch and the repository using the `github.ref` and `github.repository` contexts, respectively.

```
- name: Check out repository code
  uses: actions/checkout@v4
```

This step uses the `actions/checkout@v4` action to check out the repository code onto the runner.

```
- run: echo "💡 The ${github.repository} repository has been cloned to the runner."
```

This step prints a message indicating that the repository has been cloned to the runner.

```
- run: echo "🖥️ The workflow is now ready to test your code on the runner."
```

This step prints a message indicating that the workflow is ready to test the code on the runner.

```
- name: List files in the repository
  run: |
    ls ${GITHUB_WORKSPACE}
```

This step lists all the files in the repository by running the `ls` command in the `github.workspace` directory, which is the path to the checked-out repository code on the runner.

```
- run: echo "🍏 This job's status is ${JOB_STATUS}."
```

This step prints the status of the job using the `job.status` context.

This YAML file defines a workflow named "GitHub Actions Demo" that is triggered by push events to the repository. It runs a single job called "Explore-GitHub-Actions" on the latest Ubuntu Linux runner provided by GitHub. The job consists of multiple steps that print various messages and information about the workflow and the repository, checks out the repository code, and lists the files in the repository.



Claude does not have the ability to run the code it generates yet.

AA

How would I create multiple jobs and manage which ones get run?

To create multiple jobs in a GitHub Actions workflow and manage which ones get run, you can use the `jobs` section in your YAML file and define conditions or dependencies for each job.

Here's an example of how you can define multiple jobs and manage their execution:

```
name: Multiple Jobs

on: [push]

jobs:

  job1:
    runs-on: ubuntu-latest

    steps:
      - name: Run job 1
        run: echo "This is job 1"

  job2:
    runs-on: ubuntu-latest

    steps:
      - name: Run job 2
        run: echo "This is job 2"

  job3:
    needs: [job1, job2]
    runs-on: ubuntu-latest

    steps:
      - name: Run job 3
        run: echo "This is job 3"

  job4:
    if: github.event.pull_request.draft == false
    runs-on: ubuntu-latest

    steps:
      - name: Run job 4
        run: echo "This is job 4"
```

In this example:

1. **job1** and **job2** will run in parallel, without any conditions or dependencies.
2. **job3** has a **needs** section that lists **job1** and **job2** as dependencies. This means **job3** will only run after both **job1** and **job2** have completed successfully.
3. **job4** has an **if** condition that checks if the event that triggered the workflow is a non-draft pull request. If the condition is true, **job4** will run; otherwise, it will be skipped.

You can combine **needs** and **if** conditions to create complex job execution flows based on your requirements.

Additionally, you can use matrix strategies to run a job with different configurations or environments. For example:

```
job5:
  strategy:
    matrix:
      node-version: [12.x, 14.x]
      os: [ubuntu-latest, windows-latest]
  runs-on: ${ matrix.os }

  steps:
    - name: Setup Node.js
      uses: actions/setup-node@v3
      with:
        node-version: ${ matrix.node-version }
    - run: npm ci
    - run: npm test
```

In this case, **job5** will run four times, with different combinations of Node.js versions (12.x and 14.x) and operating systems (Ubuntu and Windows).

By using these features, you can create complex and flexible workflows that run the necessary jobs based on specific conditions or requirements.



Claude does not have the ability to run the code it generates yet.

AA

What other options are there for the 'on: ' parameter

The **on** parameter in a GitHub Actions workflow file specifies the events that will trigger the workflow to run. In addition to **push** events, which you've already seen, there are several other options you can use for the **on** parameter:

1. **pull_request**: Triggers the workflow when a pull request is opened, synchronized, or reopened.
2. **schedule**: Triggers the workflow at a scheduled time, using the cron syntax (**cron: '0 2 * * *'** for example, which runs at 2 AM UTC every day).
3. **release**: Triggers the workflow when a release is created, published, or updated.
4. **workflow_dispatch**: Triggers the workflow manually from the GitHub Actions UI or via the GitHub API.

5. **fork**: Triggers the workflow when a branch is created, deleted, or updated in a forked repository.
6. **issue_comment**: Triggers the workflow when an issue comment is created, edited, or deleted.
7. **check_suite**: Triggers the workflow when a check suite is requested, rerequested, or completed.
8. **create**: Triggers the workflow when a branch or tag is created.
9. **delete**: Triggers the workflow when a branch or tag is deleted.
10. **deployment**: Triggers the workflow when a deployment is created, deleted, or updated.
11. **deployment_status**: Triggers the workflow when a deployment status is updated.
12. **discussion**: Triggers the workflow when a discussion is created, edited, or deleted.
13. **discussion_comment**: Triggers the workflow when a discussion comment is created, edited, or deleted.
14. **label**: Triggers the workflow when a label is created, edited, or deleted.
15. **milestone**: Triggers the workflow when a milestone is created, closed, opened, edited, or deleted.
16. **page_build**: Triggers the workflow when a GitHub Pages site is built or rebuilt.
17. **project**: Triggers the workflow when a project card or project column is created, updated, or deleted.
18. **project_column**: Triggers the workflow when a project column is created, updated, or deleted.
19. **public**: Triggers the workflow when a repository is made public.
20. **pull_request_target**: Triggers the workflow when a pull request is opened, synchronized, or reopened against the current repository.
21. **push**: Triggers the workflow when a push event occurs in the repository.
22. **registry_package**: Triggers the workflow when a package is published or updated.
23. **repository_dispatch**: Triggers the workflow when a custom event is sent to the repository.
24. **status**: Triggers the workflow when a Git commit status is updated.
25. **watch**: Triggers the workflow when a user stars, watches, or unwatches a repository.

You can also combine multiple events using the `||` operator, like `on: [push, pull_request]` to trigger the workflow on both push and pull request events.

Additionally, you can filter the events further by specifying specific branches, tags, or paths in the repository. For example:

```
on:
  push:
    branches: [main, dev]
    paths:
      - 'src/**'
```

This will trigger the workflow only when there is a push event on the `main` or `dev` branches, and the changes involve files in the `src/` directory.



Claude does not have the ability to run the code it generates yet.

AA

Now explain what this github pages automation does:

"


```

name: 🏗️ Build and Deploy GitHub Pages

on:
  push:
    branches:
      - main # Set a branch to deploy

jobs:
  deploy:
    runs-on: ubuntu-22.04
    steps:
      - name: 🔄 Check Out Source Repository
        uses: actions/checkout@v3.5.1
        with:
          submodules: true # Fetch Hugo themes (true OR recursive)
          fetch-depth: 0 # Fetch all history for .GitInfo and .Lastmod

      - name: ⚙️ Initialize Hugo Environment
        uses: peaceiris/actions-hugo@v2.6.0
        with:
          hugo-version: "0.123.4"
          extended: true

      - name: 🏗️ Compile Hugo Static Files
        run: hugo -D --gc --minify

      - name: 🚀 Publish to GitHub Pages
        uses: peaceiris/actions-gh-pages@v3.9.3
        with:
          github_token: ${ secrets.GITHUB_TOKEN }
          publish_branch: gh-pages
          user_name: "github-actions[bot]"
          user_email: "github-actions[bot]@users.noreply.github.com"
          ## NOTE: uncomment below if using a custom domain
          ## cname: mydomain.com

```

This GitHub Actions workflow is designed to build and deploy a website to GitHub Pages using the Hugo static site generator. Here's a breakdown of what each section does:

name: 🏗️ Build and Deploy GitHub Pages

This sets the name of the workflow.

```


on:
  push:
    branches:
      - main

```


This section specifies that the workflow will be triggered whenever code is pushed to the **main** branch of the repository.

```
jobs:
  deploy:
    runs-on: ubuntu-22.04
```


This defines a job named **deploy** that will run on an Ubuntu 22.04 runner.

```
steps:
  - name:  Check Out Source Repository
    uses: actions/checkout@v3.5.1
    with:
      submodules: true
      fetch-depth: 0
```

This step checks out the repository code, including submodules (e.g., Hugo themes), and fetches the entire commit history (required for certain Hugo features).


```
- name:  Initialize Hugo Environment
  uses: peaceiris/actions-hugo@v2.6.0
  with:
    hugo-version: "0.123.4"
    extended: true
```

This step sets up the Hugo environment by installing the specified version (**0.123.4**) of Hugo with the extended feature set enabled.

```
- name:  Compile Hugo Static Files
  run: hugo -D --gc --minify
```

This step runs the **hugo** command to compile the static website files. The flags used are:

- **-D**: Includes content marked as draft
- **--gc**: Enables garbage collection to remove unused cached resources
- **--minify**: Minifies the HTML, CSS, and JavaScript files

```
- name:  Publish to GitHub Pages
  uses: peaceiris/actions-gh-pages@v3.9.3
  with:
    github_token: ${ secrets.GITHUB_TOKEN }
    publish_branch: gh-pages
    user_name: "github-actions[bot]"
    user_email: "github-actions[bot]@users.noreply.github.com"
```

This step publishes the compiled website files to the `gh-pages` branch of the repository, which is where GitHub Pages looks for content to serve. It uses a GitHub Actions bot user for the commit author details.

```
## NOTE: uncomment below if using a custom domain
## cname: mydomain.com
```

This commented-out line allows you to specify a custom domain for your GitHub Pages site, if desired.

In summary, this workflow checks out the repository code, sets up the Hugo environment, compiles the static website files, and then publishes those files to the `gh-pages` branch of the repository, effectively deploying the website to GitHub Pages. The deployment is triggered whenever code is pushed to the `main` branch.



Claude does not have the ability to run the code it generates yet.

AA

does the 'with' line downloads hugo onto the virtual github machine?

No, the `with` line under the `Initialize Hugo Environment` step does not download or install Hugo itself. It specifies the version of Hugo to use and whether to use the extended version or not.

The actual installation of Hugo is handled by the `peaceiris/actions-hugo` action, which is a reusable workflow step developed and maintained by the GitHub user `peaceiris`.

The `uses: peaceiris/actions-hugo@v2.6.0` line tells GitHub Actions to use the `actions-hugo` action from the `peaceiris` repository, specifically version `v2.6.0`.

This action is designed to automatically install the specified version of Hugo on the GitHub Actions runner (the virtual machine provided by GitHub to execute the workflow steps).

So, in this case, the `peaceiris/actions-hugo` action will handle downloading and installing the Hugo binary (`hugo`) with the version `0.123.4` and the extended feature set enabled, as specified in the `with` section:

```
- name: 🛠 Initialize Hugo Environment
  uses: peaceiris/actions-hugo@v2.6.0
  with:
    hugo-version: "0.123.4"
    extended: true
```

The **actions-hugo** action takes care of the installation process, ensuring that the correct version of Hugo is available on the runner for the subsequent steps in the workflow to use.



Claude does not have the ability to run the code it generates yet.



Claude can make mistakes. Please double-check responses.