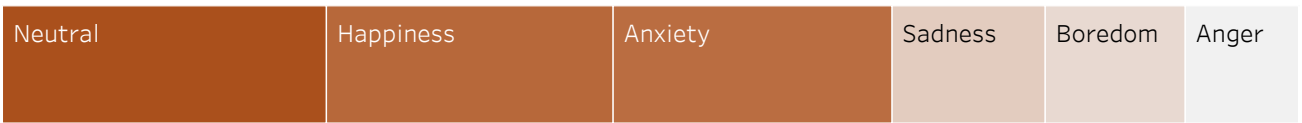


# Social Media Usage and Emotional Well-Being

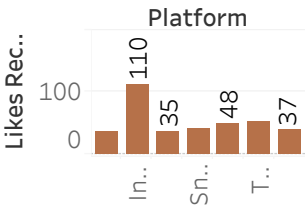
## Correlation between Usage Time and Emotional Well-Being



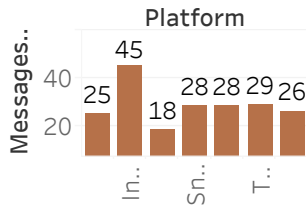
## Daily Usage Time by Platform



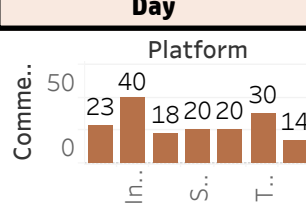
## Likes\_Received\_Per\_Day



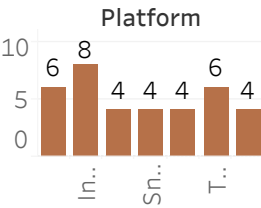
## Messages\_Sent\_Per\_Day



## Comments\_Received\_Per\_Day



## Posts by Platform



## Dominant Emotion Distribution



## Age and Gender Distribution

