



## BANK LOAN REPORT | SUMMARY

Total Loan Applications

**38.6K**

MTD

4.3K

MoM

6.9%

Total Funded Amount

**\$435.8M**

MTD

\$54.0M

MoM

13.0%

Total Amount Received

**\$473.1M**

MTD

\$58.1M

MoM

15.8%

Avg Interest Rate

**12.05%**

MTD

12.4%

MoM

3.5%

Avg DTI

**13.33%**

MTD

13.7%

MoM

2.7%

Summary

Overview

Details

State

All

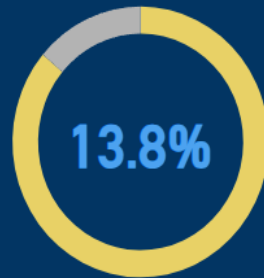
Grade

All

Purpose

All

### GOOD LOAN ISSUED



Good Loan Applications

**33.2K**

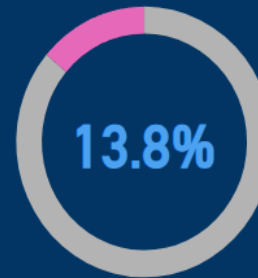
Good Loan Funded Amount

**\$370.2M**

Good Loan Total Received

**\$435.8M**

### BAD LOAN ISSUED



Bad Loan Applications

**5.3K**

Bad Loan Funded Amount

**\$65.5M**

Bad Loan Total Received

**\$37.3M**

### LOAN STATUS

Loan Status	Total Loan Applications	Total Funded Amount	Total Amount Received	MTD Funded Amount	MTD Amount Received	Avg Interest Rate	Avg DTI
Fully Paid	32145	\$35,13,58,350	\$41,15,86,256	\$4,13,02,025	\$4,78,15,851	11.64%	13.17%
Current	1098	\$1,88,66,500	\$2,41,99,914	\$39,46,625	\$49,34,318	15.10%	14.72%
Charged Off	5333	\$6,55,32,225	\$3,72,84,763	\$87,32,775	\$53,24,211	13.88%	14.00%
Grand Total	38576	\$43,57,57,075	\$47,30,70,933	\$5,39,81,425	\$5,80,74,380	12.05%	13.33%



Summary

Overview

Details

Select Measure

Total Loan Applications

State

All

Grade

All

Good v Bad Loan

All

## BANK LOAN REPORT | OVERVIEW

Total Loan Applications

38.6K

MTD

4.3K

MoM

6.9%

Total Funded Amount

\$435.8M

MTD

\$54.0M

MoM

13.0%

Total Amount Received

\$473.1M

MTD

\$58.1M

MoM

15.8%

Avg Interest Rate

12.05%

MTD

12.4%

MoM

3.5%

Avg DTI

13.33%

MTD

13.7%

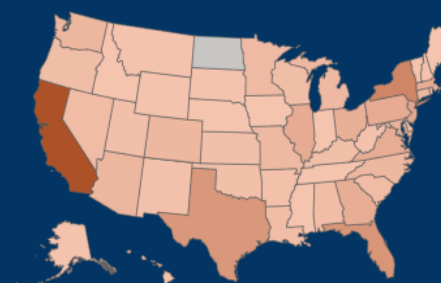
MoM

2.7%

Total Loan Applications by Month

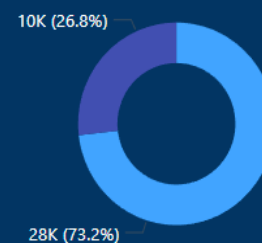


Total Loan Applications by State

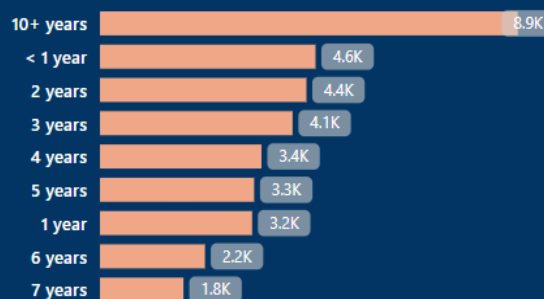


Total Loan Applications by term

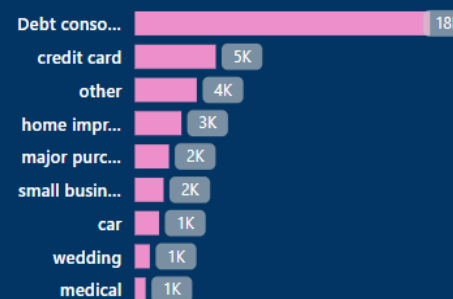
36 months 60 months



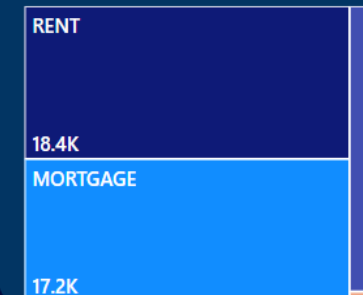
Total Loan Applications by Employee Length



Total Loan Applications by purpose



Total Loan Applications by Home Ownership





## BANK LOAN REPORT | DETAILS

Total Loan Applications

**38.6K**

MTD  
4.3K

MoM  
6.9%

Total Funded Amount

**\$435.8M**

MTD  
\$54.0M

MoM  
13.0%

Total Amount Received

**\$473.1M**

MTD  
\$58.1M

MoM  
15.8%

Avg Interest Rate

**12.05%**

MTD  
12.4%

MoM  
3.5%

Avg DTI

**13.33%**

MTD  
13.7%

MoM  
2.7%

Summary

Overview

Details

State

All

Grade

All

Good v Bad Loan

All

ID	Purpose	Home Ownership	Grade	Sub Grade	Issue Date	Funded Amount	Int Rate	Sum of installment	Amount Collection
54734	Debt consolidation	RENT	B	B4	09 August 2021	\$25,000	11.89%	\$829.1	\$29,330
55742	credit card	RENT	B	B5	08 May 2021	\$7,000	10.71%	\$228.2	\$8,216
57245	Debt consolidation	OWN	C	C2	10 March 2021	\$1,200	13.11%	\$40.5	\$1,458
57416	Debt consolidation	RENT	C	C3	09 November 2021	\$10,800	13.57%	\$366.9	\$13,208
58915	Debt consolidation	RENT	B	B3	08 April 2021	\$7,500	10.08%	\$162.3	\$5,844
59006	credit card	MORTGAGE	C	C5	09 September 2021	\$3,000	14.26%	\$102.9	\$3,705
61390	credit card	MORTGAGE	A	A5	10 February 2021	\$4,000	7.88%	\$125.1	\$4,452
61419	Debt consolidation	RENT	D	D2	10 February 2021	\$5,600	14.96%	\$194.0	\$6,475
62102	Debt consolidation	RENT	B	B1	10 April 2021	\$3,200	9.88%	\$103.1	\$3,414
65426	car	MORTGAGE	B	B1	09 August 2021	\$4,000	11.14%	\$131.2	\$2,755
65640	home improvement	MORTGAGE	C	C2	08 May 2021	\$5,000	11.34%	\$87.2	\$3,154
66431	Debt consolidation	RENT	B	B5	09 February 2021	\$2,525	12.21%	\$84.1	\$3,028
66749	Debt consolidation	MORTGAGE	C	C4	08 December 2021	\$10,625	13.47%	\$360.4	\$12,975
66943	Debt consolidation	RENT	B	B4	10 August 2021	\$2,800	11.49%	\$61.6	\$3,144
66964	Debt consolidation	MORTGAGE	D	D3	08 June 2021	\$7,500	13.24%	\$253.6	\$9,129
67503	Debt consolidation	MORTGAGE	A	A4	09 October 2021	\$10,000	8.59%	\$316.1	\$11,280
68163	small business	MORTGAGE	A	A3	10 February 2021	\$3,000	7.14%	\$92.8	\$3,342