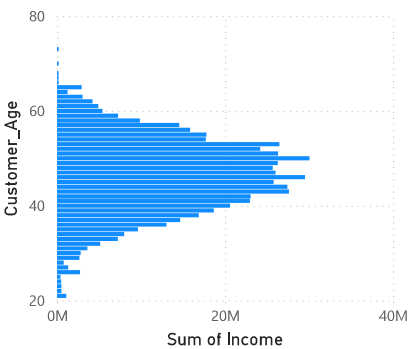
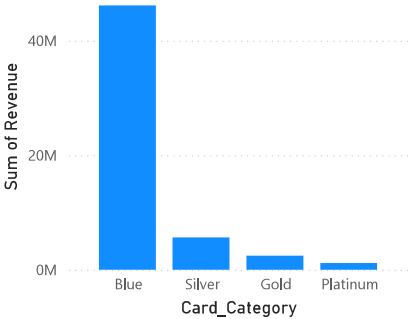


Sum of Income by Customer_Age



Week_Num2	Current_Week_Revenue	Previous_Week_Revenue	Wow_Revenue
52	933134	1070439	-12.8%
51	1070439	1026549	4.3%
50	1026549	980152	4.7%
49	980152	1008777	-2.8%
48	1008777	1047120	-3.7%

Sum of Revenue by Card_Category



Credit Card Transaction Report



Week_Start_Date

All

55.32M

Sum of Revenue

45M

Sum of Total_Tr...

7.84M

Sum of Interest_...

12K

Sum of Total_Tran...

F

M

Silver

Blue

Gold

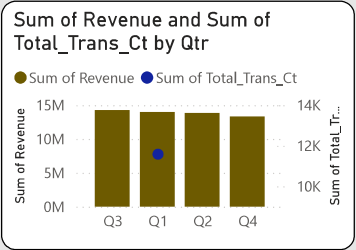
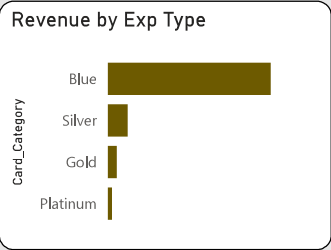
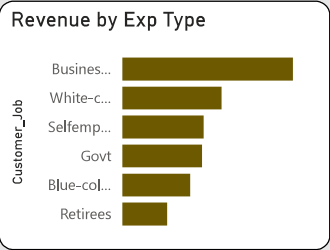
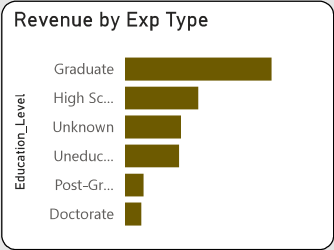
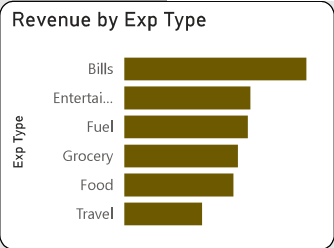
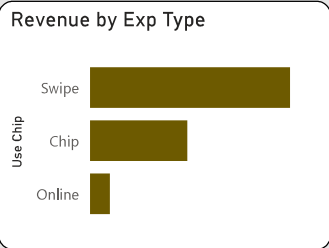
Platinum

Low

Med

High

Card_Category	Sum of Revenue	Sum of Total_Trans_Amt	Sum of Interest_Earned
Silver	55,86,332.28	4586746	8,12,081.28
Platinum	11,35,608.05	953314	1,61,629.05
Gold	24,54,072.16	2024078	3,73,784.16
Blue	4,61,39,397.74	36957875	64,95,887.74
Total	5,53,15,410.23	44522013	78,43,382.23



Credit Card Customer Report

Revenue
55.32M

Income
576M

Total interest
8M

CSS
3.19

Q4

Q3

Q2

Q1

Week_Start_Date

All

M

30M

F

25M

Silver

Blue

Gold

Platinum

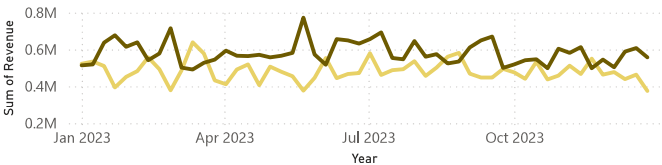
Swipe

Online

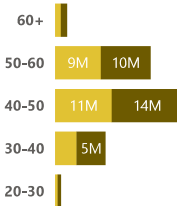
Chip

Revenue by Week

Gender ● F ● M

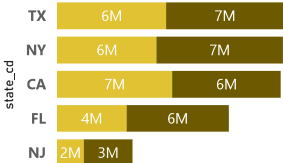


Revenue by Age Group

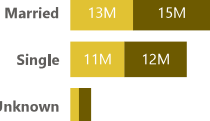


Customer_Job	Sum of Revenue	Sum of Income	Sum of Interest_Earned
Blue-collar	69,04,278.57	72262158	9,52,800.57
Businessman	1,73,87,832.31	186959919	25,39,390.31
Govt	81,11,701.37	88773989	11,60,016.37
Retirees	45,35,184.24	48675030	6,30,359.24
Selfemployed	82,61,757.81	75313288	11,19,741.81
Total	5,53,15,410.23	575914439	78,43,382.23

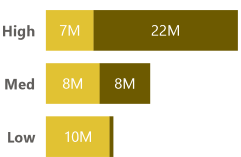
Top 5 states



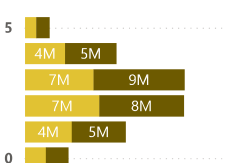
Revenue by Marital Status



Revenue by Income group



Revenue by Dependent



Revenue by Education

