





Vagrant

VM Automation

Vagrant Manages/ Automates VM Lifecycle







VM Management Problems

- OS Installations
- Time Consuming
- Manual setup
- Tough Replication for Multi VM
- Documentations for Multi VM

Vagrant for VM's



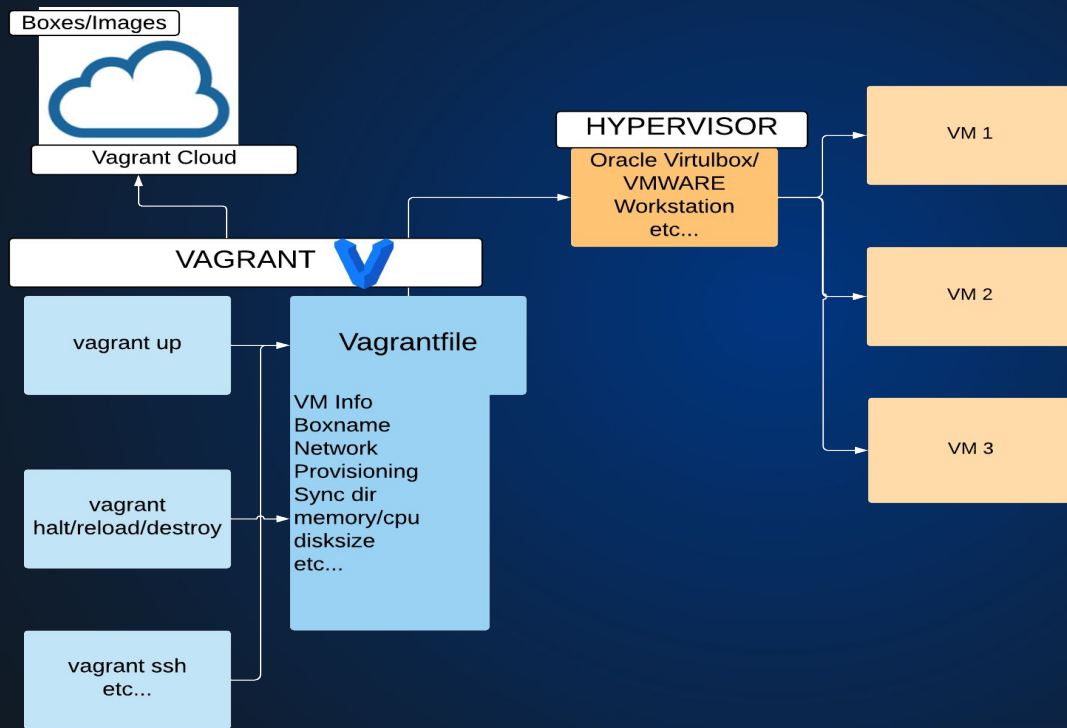
- No OS Installations
- VM Setup through Images(vagrant boxes)
- Images/Boxes available in Vagrant cloud
- Manage VM's with a file (Vagrantfile)




Vagrant for VM's

- VM changes automatic through Vagrantfile
- Vagrant commands to manage VM's
- Provisioning VM/Executing commands & scripts
- Etc...


Vagrant Architecture



Vagrant Setup



- VT (Virtualization Technology) Enabled in BIOS
- Vagrant tool
- Hypervisor like Oracle Virtualbox
- CLI (Command Line Interface) like GIT Bash, Cygwin, CMD prompt etc...



VM SETUP WITH VAGRANT

- Vagrant Box Name from <https://app.vagrantup.com/boxes/search>
- Project Directory (Folder/Directory at any location of your choice)
- Vagrantfile in Project Directory
- Vagrant commands like "vagrant up"
- Login with "vagrant ssh" command for Linux vm's.