

Credit Card Transaction Report

Revenue

55M

Transaction Amount

45M

Interest Earned

7.84M

Transaction Volume

656K

Q4

Q3

Q2

Q1

Week_Start_Date

All

Silver

Blue

Gold

Platinum

F

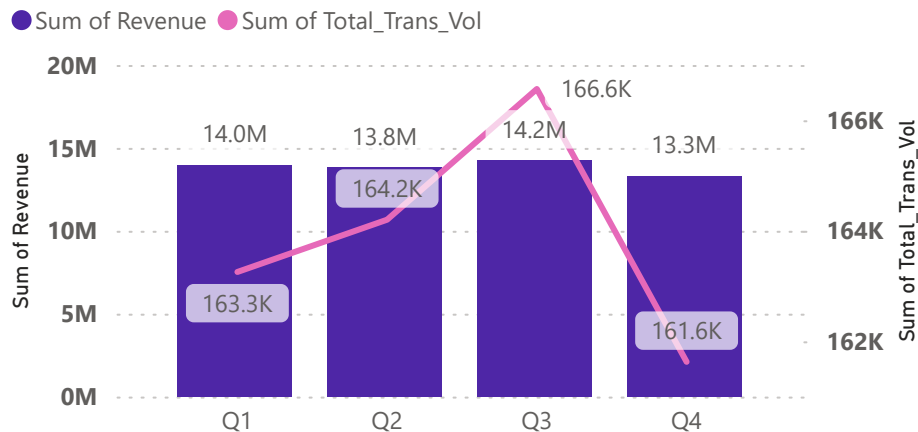
M

Medium

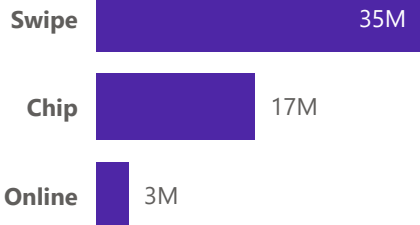
Low

High

QTR Revenue and Total Trans. Volume

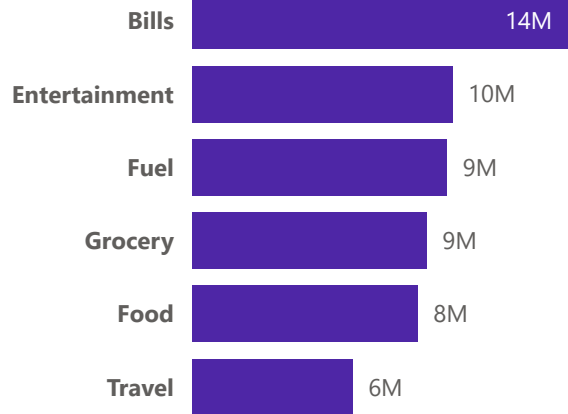


Revenue by Chip

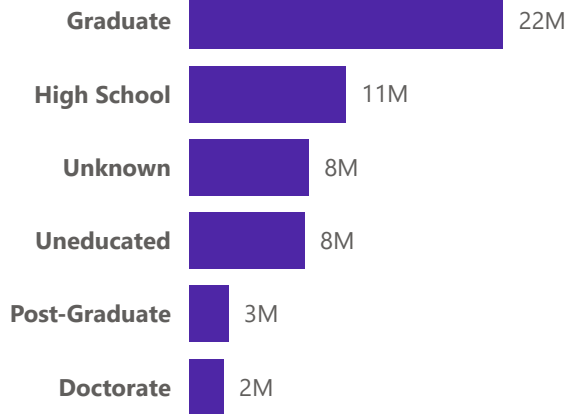


Card_Category	Sum of Revenue	Sum of Total_Trans_Amt	Sum of Interest_Earned
Blue	46139398	36957875	64,95,887.74
Gold	2454072	2024078	3,73,784.16
Platinum	1135608	953314	1,61,629.05
Silver	5586332	4586746	8,12,081.28
Total	55315410	44522013	78,43,382.23

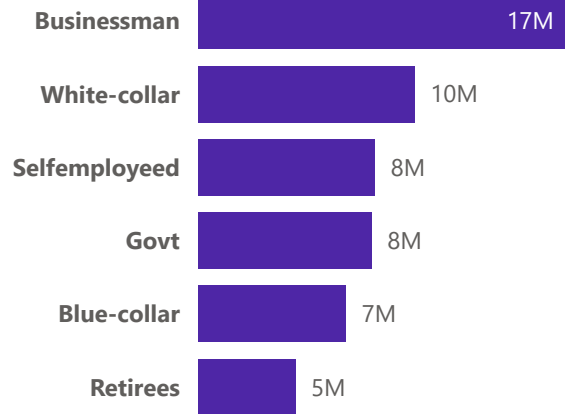
Revenue by Exp. Type



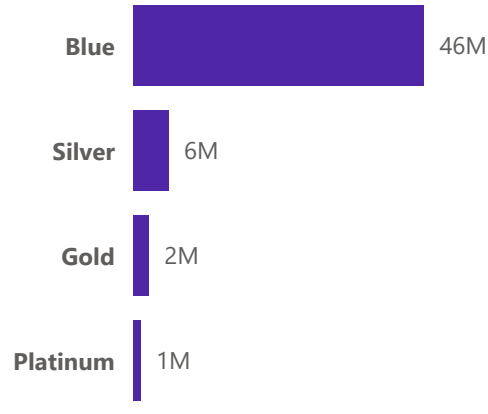
Revenue by Education Level



Revenue by Customer Job



Revenue by Card Category



Credit Card Customer Report

Q4

Q3

Q2

Q1

Week_Start_Date

All

Revenue

55M

ACS

3.2

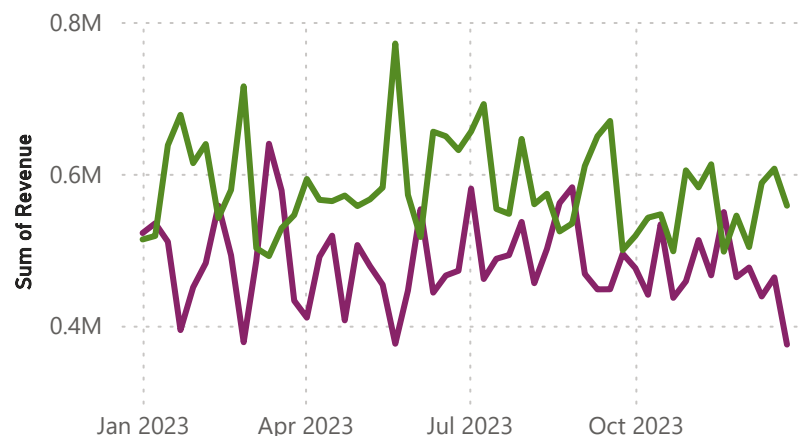
Interest

7.84M


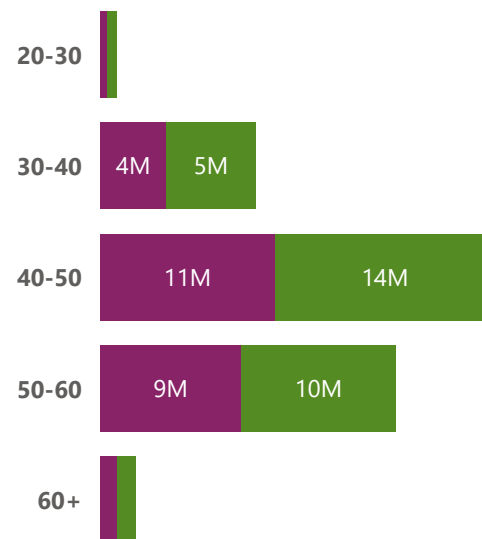
Income

576M

Revenue by Week



Revenue by Age Group



Silver

Blue

Gold

Platinum

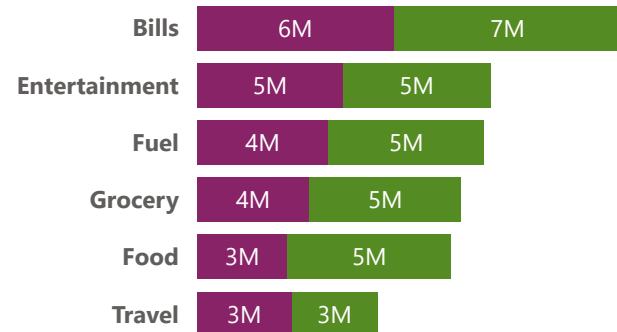
Swipe

Online

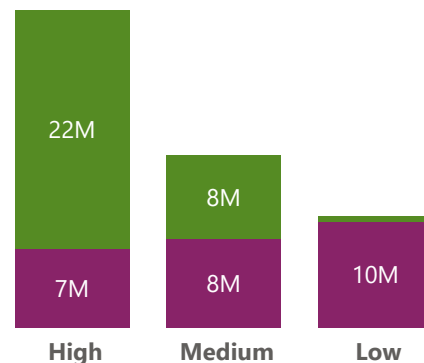
Chip

Customer_Job	Sum of Income	Sum of Revenue	Sum of Interest_Earned
Blue-collar	72262158	6904279	9,52,800.57
Businessman	186959919	17387832	25,39,390.31
Govt	88773989	8111701	11,60,016.37
Retirees	48675030	4535184	6,30,359.24
Selfemployeed	75313288	8261758	11,19,741.81
White-collar	103930055	10114656	14,41,073.93
Total	575914439	55315410	78,43,382.23

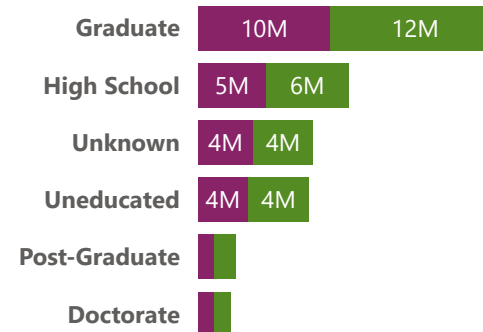
Revenue by Exp. Type



Revenue by Income Group



Revenue by Education Level



Revenue by State

