

explainer

Dashboard

Have you ever had to explain a model?

Input



Prediction


explainer
Dashboard is an interactive Machine Learning library to help professional at all levels understand AI

Easy to use!

- Easy for data scientist to explain their models using a dashboard
- Easily deploy dashboards whenever you want to inspect mode
- Understand models without a technical background

What can the dashboard show?


Feature Importance



What If...




Model Performance



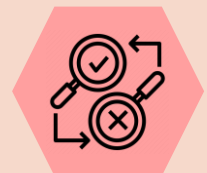
Feature Dependence



Individual Predictions



Feature Interactions

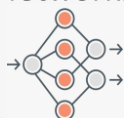


There's so much you can do with it

Decision
Trees



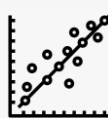
Neural
Networks



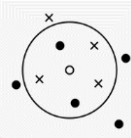
SVMs



Linear
Regression



KNN



Random
Forest



And many more!

Managers

Explain
models to
leadership



Analysts

Visualize &
understand
the model



Useful
For



Internal Regulators

Ensure
fairness of
algorithms



External Regulators

Audits –
SOC2/ OCC

Why you need it?

- 1 Just Two Lines of Code
- 2 More Trust in your Model
- 3 Increase Transparency
- 4 Customizable
- 5 Downloadable and Shareable

Contact 'Know Thy Model' Team

Aakriti Aneja | aneja006@umn.edu

Maria Moy | moy00023@umn.edu

Lakshit Bajaj | bajaj043@umn.edu

Pranvi Setia | setia028@umn.edu

Narae Kang | kang0234@umn.edu

Check out more
examples

