

MOVIE WEBSITE QA MANUAL TESTING DOCUMENTATION

Description of the Movie Website

1. User can view the list of the movies with their title, description and release date.
2. User can filter the list of the movies.
3. User can add, edit and delete a movie to the database.

Website Screenshots

- Test cases to enter phone number

Here the user has to enter their mobile number for registration in the website.

Type in your 10 digit mobile number

Case1: When number input is in acceptable format, then submit option is shown to the user.

Form accepts only 10 digit numbers.

[Submit](#)

Case2: It is not accepting only zeros

Type in your 10 digit mobile number

Case3: After writing as many zeros as we want we can write 10 digit numbers then only it will accept the input

[Submit](#)

[Submit](#)

Case4: For the form to accept our input we have to enter atleast one non zero digit number.

1000000000

[Submit](#)

Case5: On clicking submit button we are directed to the home page

9988776655

[Submit](#)

[Movies](#) [Add Movies](#) [Change User](#)

Name Description Release Date

- Test cases to add movies to the website.

[Movies](#) [Add Movies](#) [Change User](#)

Name:

Description:

release Date: dd-mm-yyyy



Reset

Add Movie

Case1: All the values are kept empty and add movie option is selected

No prompt is shown to the user whether the input is valid or not and whether the empty record has been created or not. **(THIS IS A BUG)**

Case2: Only name column has been provided and add movie option is selected

No prompt is shown to the user whether the input is valid or not and whether the empty record has been created or not. **(THIS IS A BUG)**

[Movies](#) [Add Movies](#) [Change User](#)

Name:

abc

Description:

release Date: dd-mm-yyyy



Reset


Add Movie

Case3: only description input is provided

[Movies](#) [Add Movies](#) [Change User](#)

Name:

Description:

release Date: 


No prompt is shown to the user whether the input is valid or not and whether the empty record has been created or not. **(THIS IS A BUG)**

Case4: only release date is provided

[Movies](#) [Add Movies](#) [Change User](#)

Name:

Description:

release Date: 


No prompt is shown to the user whether the input is valid or not and whether the empty record has been created or not. **(THIS IS A BUG)**

Case5: name and release date entered.

[Movies](#) [Add Movies](#) [Change User](#)

Name:

Description:

release Date: 

No prompt is shown to the user whether the input is valid or not and whether the empty record has been created or not. **(THIS IS A BUG)**

Case6: enter valid/correct data.

Correct data:

Name: ABC


Description: this is a movie description about ABC.

Release date: 28-05-2043

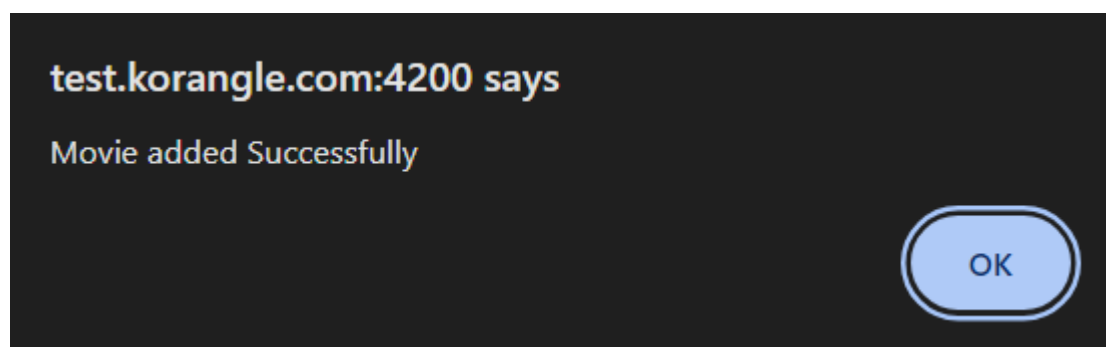
[Movies](#) [Add Movies](#) [Change User](#)

Name:

Description:

release Date: 

Add movie option is selected. On entering valid data the success msg is shown to the user:



After conducting all the test cases we select the “Movies” option and following page is displayed which includes the details of the recent data added to the website:

[Movies](#) [Add Movies](#) [Change User](#)

Name	Description	Release Date
ABC	this is a movie description about ABC.	2043-05-28

The name of the movie is provided as a link which will show the details of the movie data and provides option to edit or delete the details.


- Test cases for 'edit', 'reset' and 'delete' option.

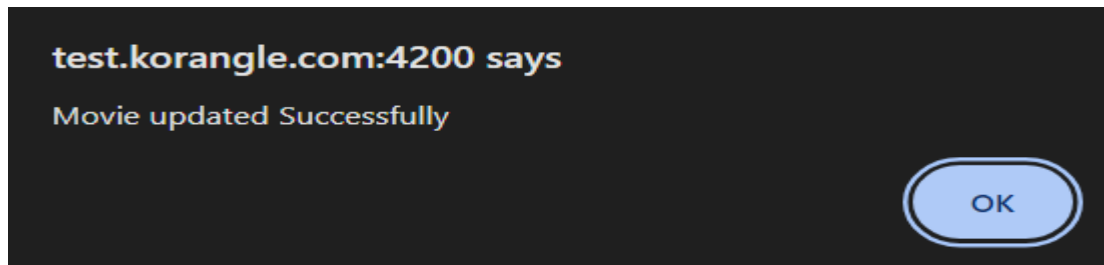
Case1: edit option - Here we edited name of the movie and select edit option

[Movies](#) [Add Movies](#) [Change User](#)

Name:

Description:

Release Date: 



[Movies](#) [Add Movies](#) [Change User](#)

<input type="text"/>		
Name	Description	Release Date
ABC part 3	this is a movie description about ABC.	2043-05-28

Case2: reset option

Reset option is not working. **(THIS IS A BUG)** – some alert should be provided to the user.

Case3: delete option

Delete option is not working **(THIS IS A BUG)** – the data is not deleted after selecting the option.