






















	S4 18°	575w			
	S4 28°	575w		ALTMAN 6X12	575w
	S4 36°	575w		ALTMAN 6X9	575w
	S4 50°	575w			 6° FRESNEL
	S4 36°DD	550w		PAR64 WFL	1kw
	S4 50°DD	550w			 MINI TEN

	S4 LUS+R w/CYC ADAPATER	167w
	CITY THEATRICAL AUTOYOKE w/FORERUNNER SCROLLER	575w
	STUDIO BEAM	700w

	6.25" EYELASH		6.25" DONUT
	6.25" SHORT 1/2 HAT		B-SIZE TEMPLATE HOLDER
	6.25" 1/2 HAT		TEMPLATE
	7.5" 1/2 HAT		BEAMBENDER
	7.5" BARNDOOR		7.5" FORERUNNER

ALL BOOM MEASUREMENTS ARE FROM STAGE FLOOR TO
SIDEARM / PIPE.

ALL UNITS DIMENSIONED FROM CENTER LINE UNLESS NOTED

**PLEASE SEE HOOKUP FOR COLOR AND ACCESSORY
INFORMATION.**

PLEASE DROP ALL COLOR AND ACCESSORIES PRIOR TO
FOCUS.

PLEASE PROVIDE **NEW** HEATSHIELD FOR CYC UNITS.

PLEASE PROVIDE **NEW** COLOR FOR CYC.

PLEASE ORIENT ALL STUDIO BEAMLED SCREENS **ONSTAGE**

1	LOAD IN	TC	10/14/15
2	LOAD IN, SPRING	TC	02/09/16

These drawings represent visual concepts and construction and rigging suggestions only. The designer is unqualified to determine structural appropriateness of this design and will not assume responsibility for improper engineering, construction, rigging, handling or use of this lighting. All materials must comply with the most stringent applicable Federal and Local Fire and Safety Codes.

Lighting Design: SAHOKE-BRAD
TED BOYCE-SMIT
sadclighting@gmail.com

Production Coordinator: Susan Hamberger

Lighting/Sound Supervisor: Mike Voytko

DRAWN: SAHB/TBS APPROVED:
SCALE: 1"=1/2"