

# Credit Card Transaction Report

Revenue

55M

Amount

45M

Total Interest

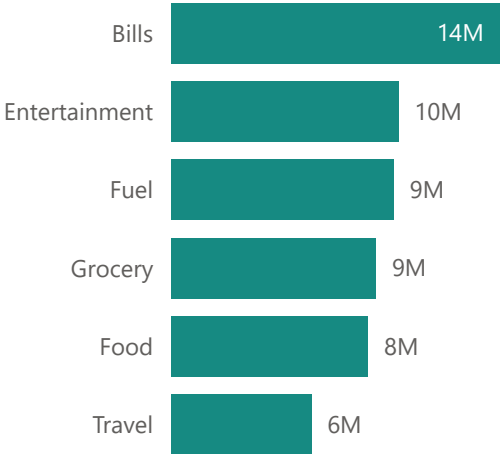
8M

Count

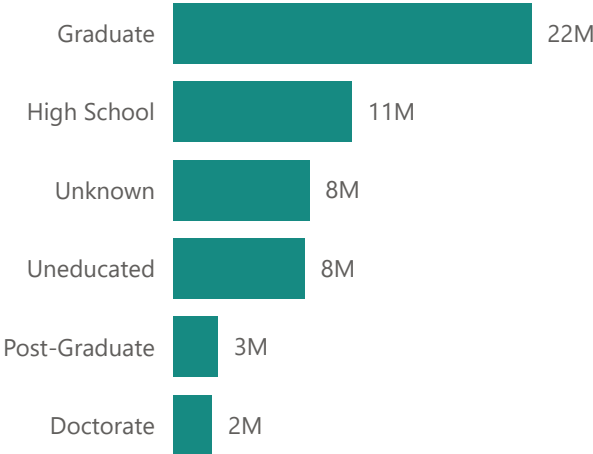
656K

Card_Category	Sum of Revenue	Sum of Total_Trans_Amt	Sum of Interest_Earned
Platinum	1135608	953314	161629
Gold	2454072	2024078	373784
Silver	5586332	4586746	812081
Blue	46139398	36957875	6495888
Total	55315410	44522013	7843382

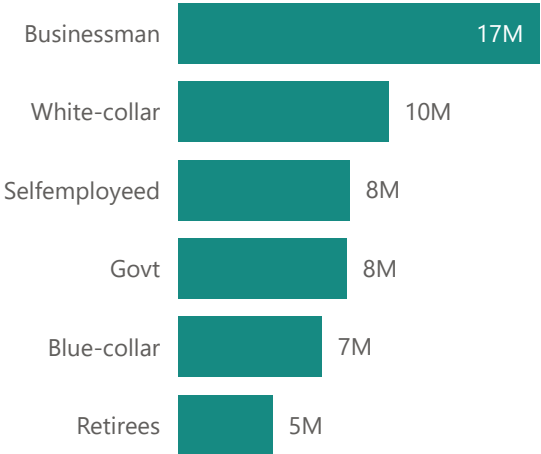
Revenue by Expenditure Type



Revenue by Education level



Revenue by Customer Job



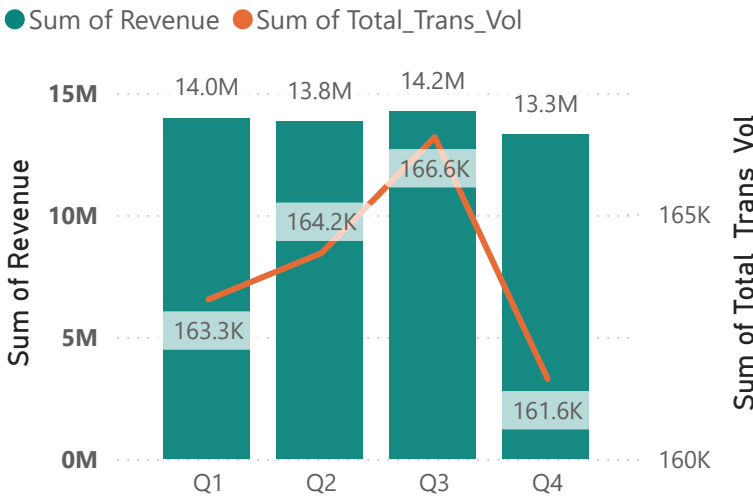
Q4

Q3

Q2

Q1

Sum of Revenue and Sum of Total\_Trans\_Vol by Qtr



Week\_Start\_Date

All

F

M

Silver

Blue

Gold

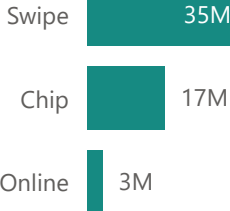
Platinum

Med

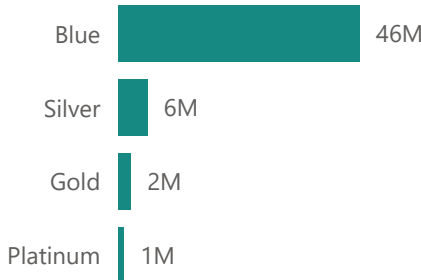
Low

High

Revenue by Use Chip



Revenue by Card Category



# Credit Card Customer Report

Revenue  
55M

Income  
576M

Total Interest  
8M

CSS  
3.19

Q4

Q3

Q2

Q1

Week\_Start\_Date

All

Silver

Blue

Gold

Platinum

Swipe

Online

Chip

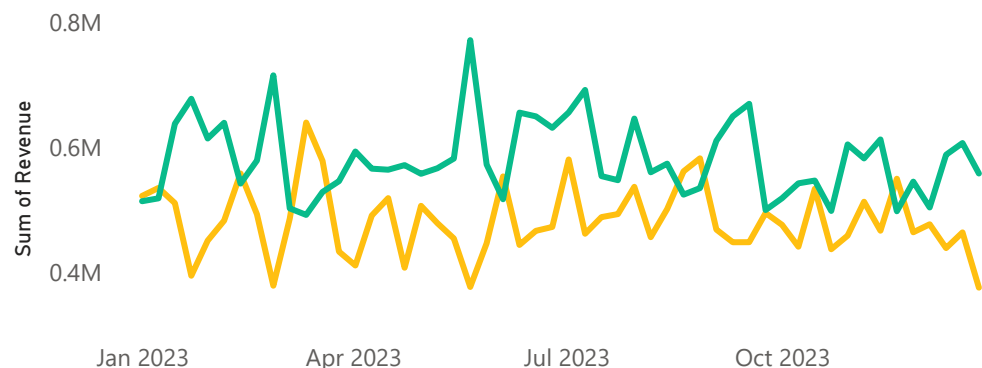
M

30M

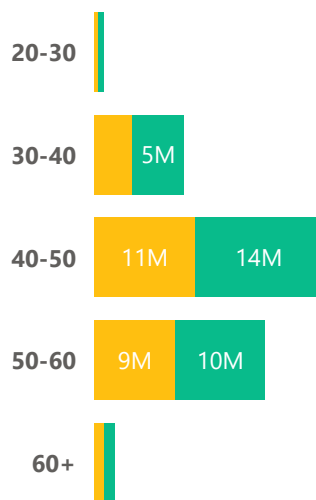
F

25M

Revenue by Week

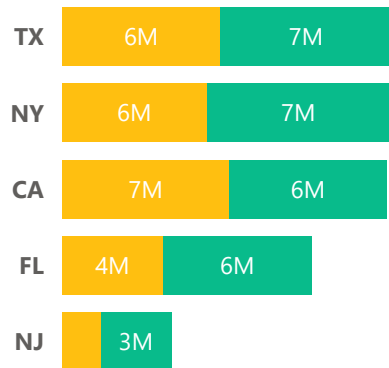


Revenue by Age Group

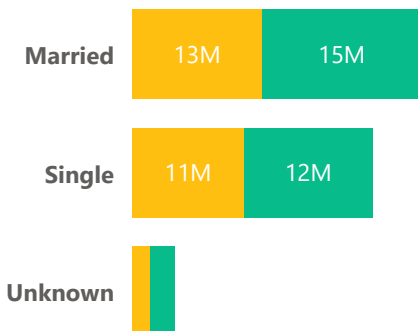


Customer_Job	Sum of Revenue	Sum of Income	Sum of Interest_Earned
Retirees	4535184	48675030	630359
Blue-collar	6904279	72262158	952801
Govt	8111701	88773989	1160016
Selfemployed	8261758	75313288	1119742
<b>Total</b>	<b>55315410</b>	<b>575914439</b>	<b>7843382</b>

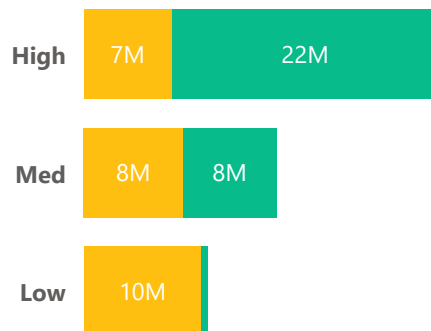
Top 5 States



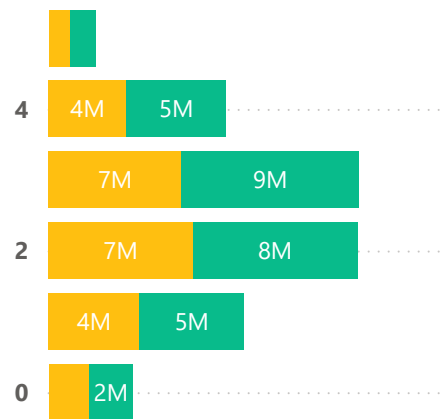
Revenue by Martial Status



Revenue by Income



Revenue by Dependent



Revenue by Education

