



Pizza Sales Report

Pizza Name
All

1/1/2015


12/31/2015





\$817.86K
Total Revenue

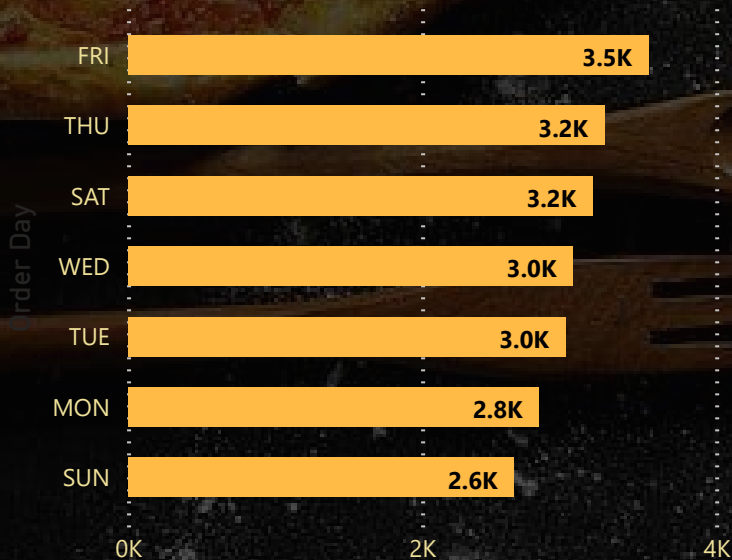

\$38.31
Avg Order Value


49574
Total Pizzas Sold

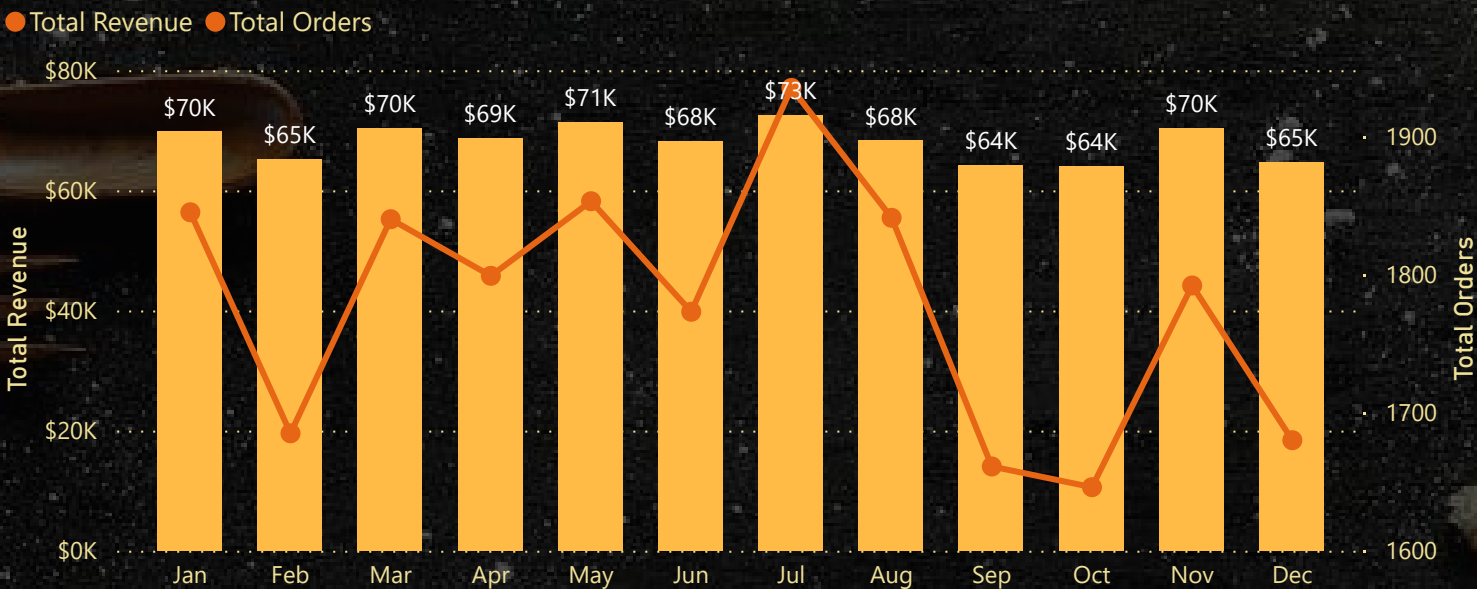

21350
Total Orders


2.32
Avg Pizzas Per Order

Total Orders by Order Day



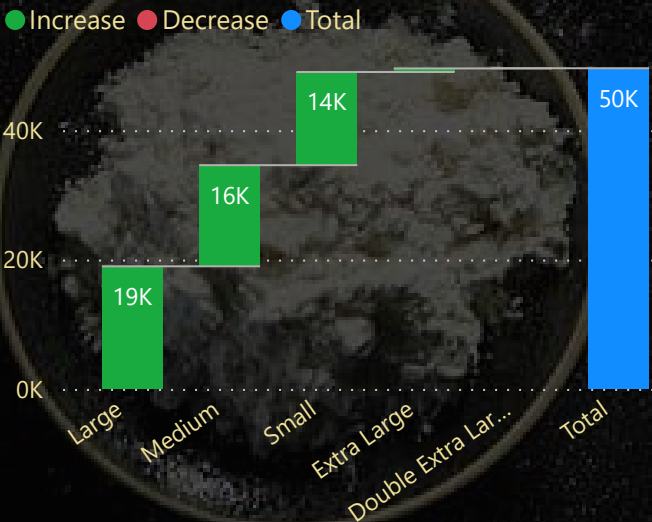
Total Orders by Month



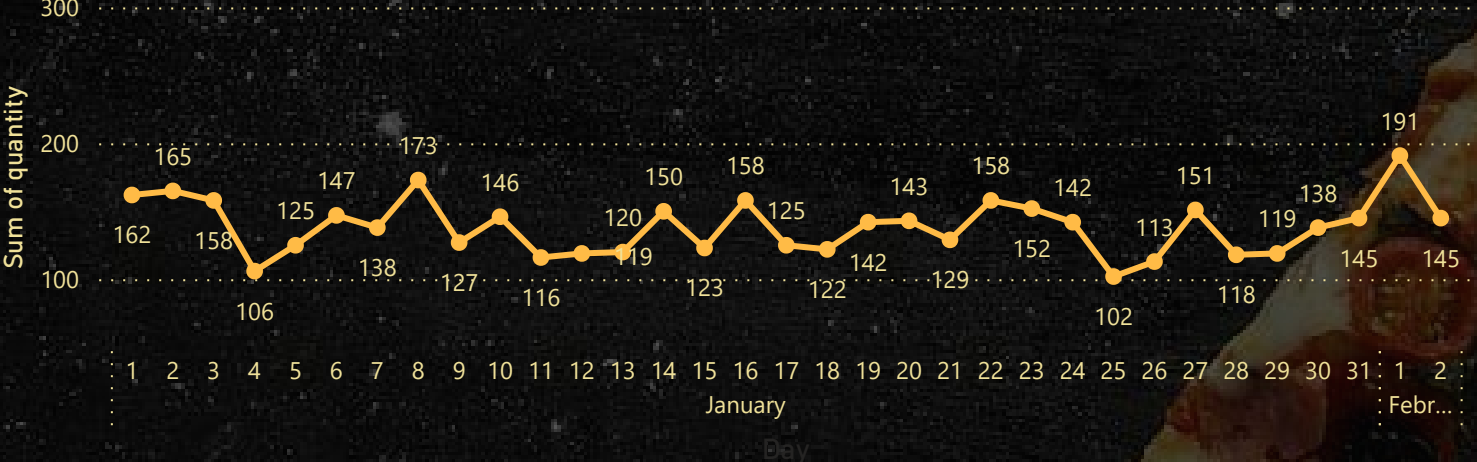
Revenue by Pizza Name

pizza_name	Total Revenue
The Thai Chicken Pizza	\$43,434.25
The Barbecue Chicken Pizza	\$42,768.00
The California Chicken Pizza	\$41,409.50
The Classic Deluxe Pizza	\$38,180.50
The Spicy Italian Pizza	\$34,831.25
The Southwest Chicken Pizza	\$34,705.75
The Italian Supreme Pizza	\$33,476.75
The Hawaiian Pizza	\$32,273.25
The Four Cheese Pizza	\$32,265.70
The Sicilian Pizza	\$30,940.50
The Pepperoni Pizza	\$30,161.75
The Greek Pizza	\$28,454.10
The Mexicana Pizza	\$26,780.75
The Five Cheese Pizza	\$26,211.50
Total	\$817,860.05

Sum of Qty by size



Total Quantity by Day



Quantity by Category

