

Total Sales

\$11.9...

Total Profit

\$1.39M

Total Quantity

169K

Year

- ☐ 2012
- ☐ 2013
- ☐ 2014
- ☐ 2015

Category

- ☐ Furniture
- ☐ Office Supplies
- ☐ Technology


Sub-Category

- ☐ Accessories
- ☐ Appliances
- ☐ Art


Segment

- ☐ Consumer
- ☐ Corporate
- ☐ Home Office

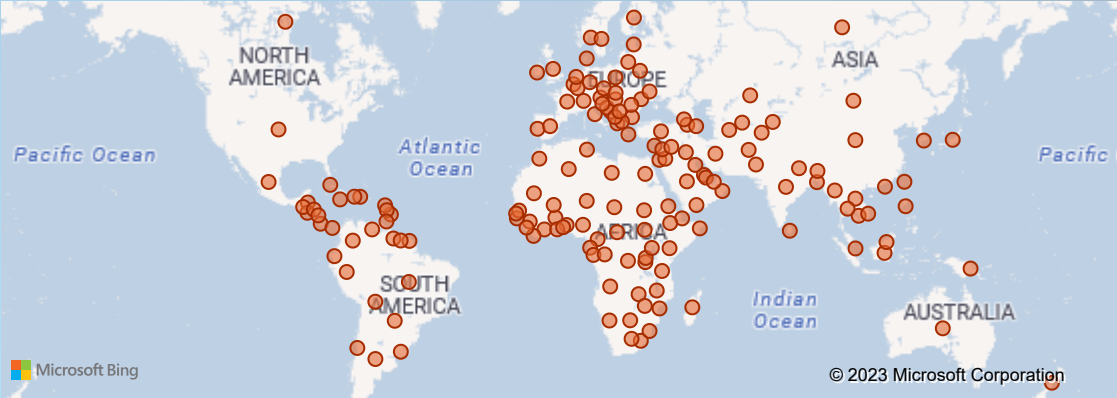
Top 5 most Profitable Products



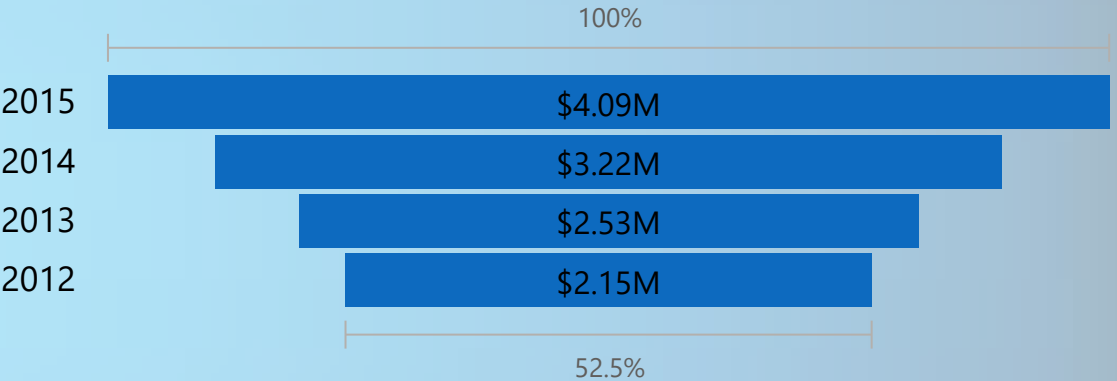
Least Profitable Products



Sum of Sales by Country



Sum of Sales by Year



Sum of Sales by Segment

