

blinkit

India's Last Minute App

Outlet Type

All

Outlet Size

All

Item Type

All

\$1.20M
TOTAL SALES



\$141
AVERAGE SALES



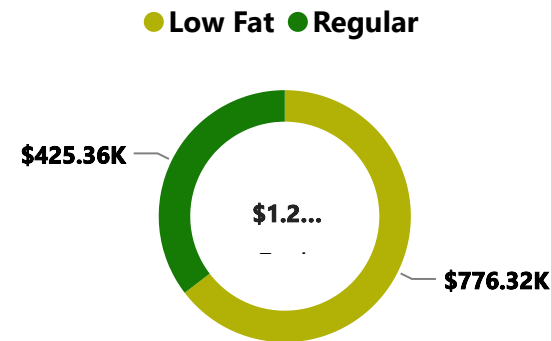
8523
NO OF ITEMS



3.9
AVERAGE RATING

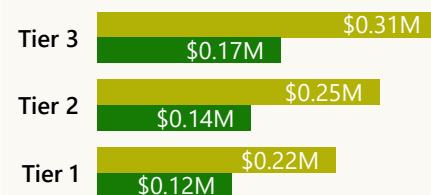


Fat Content

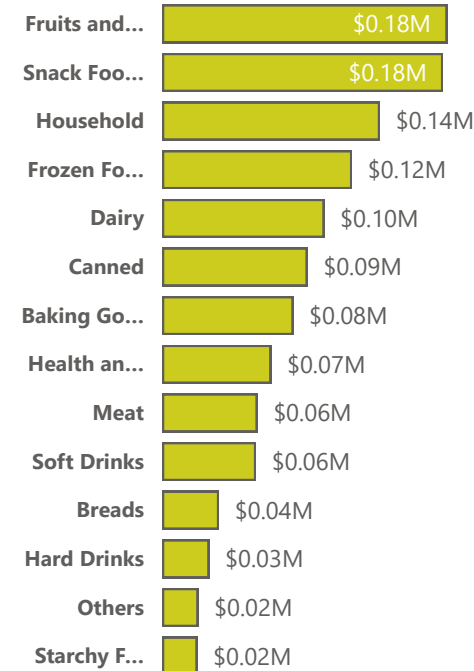


Fat Content By Outlet

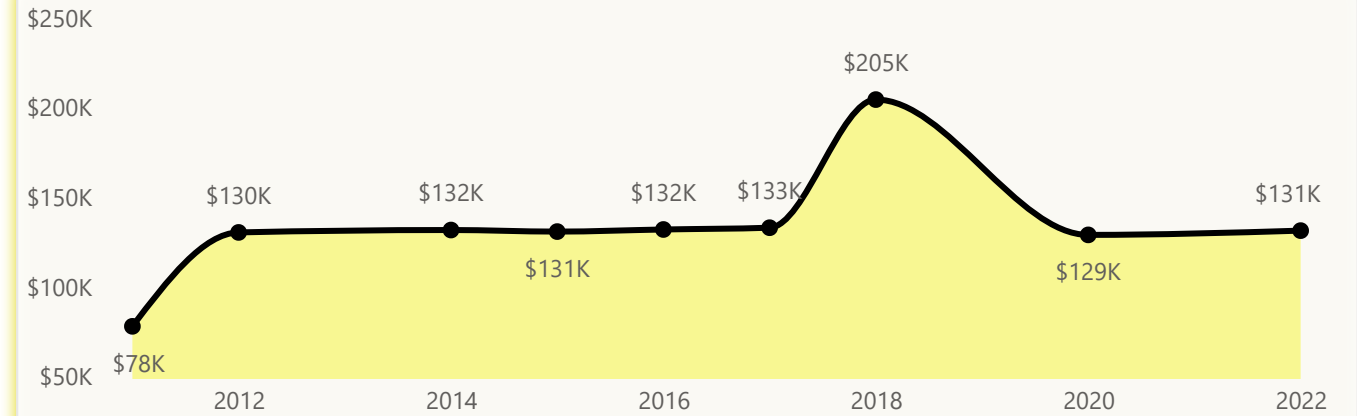
● Low Fat ● Regular



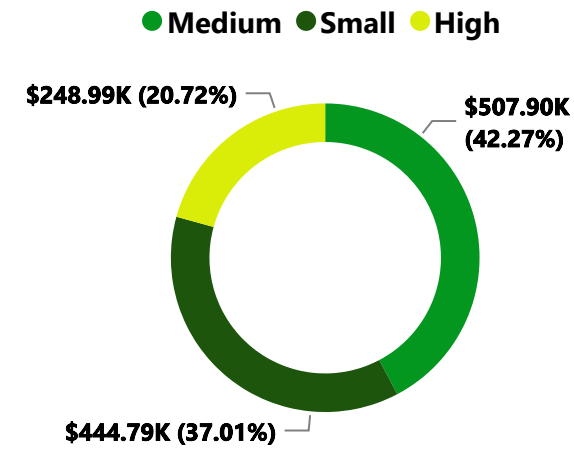
Total Sales by Item Type



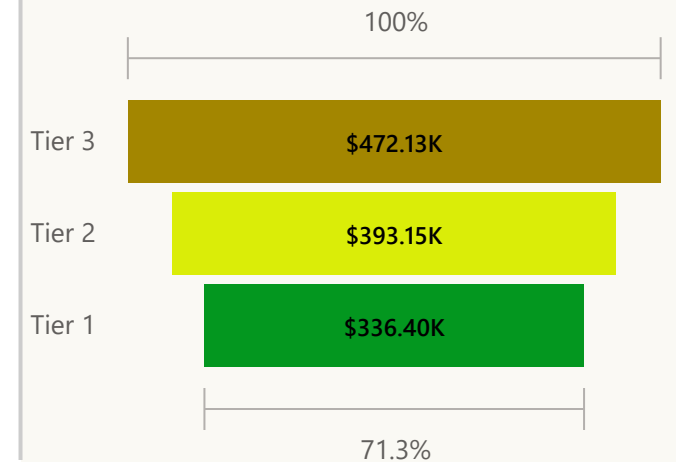
Outlet Establishment



Outlet Size



Outlet Location



Outlet Type	Total Sales	No of Items	Avg Sales	Avg Rating	Item Visibility
Supermarket Type2	\$131,477.78	928	\$142	3.9	56.62
Supermarket Type1	\$787,549.89	5577	\$141	3.9	338.65
Grocery Store	\$151,939.15	1083	\$140	3.9	113.57
Supermarket Type3	\$130,714.67	935	\$140	3.9	54.80