

Credit Card Transaction Report

Week_start_date

All

Revenue

56.5M

Total Interest

8.0M

Transaction Amount

45.5M

Transaction Count

667.2K

Low

Med

High

Q4

Q3

Q2

Q1

F

M

Gold

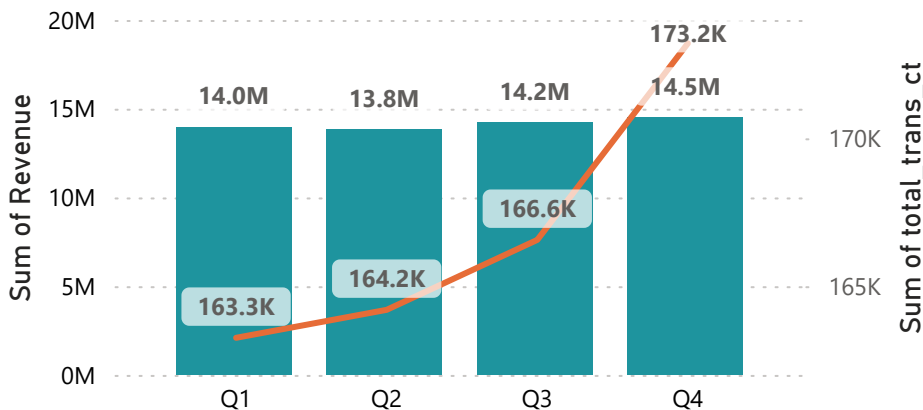
Silver

Blue

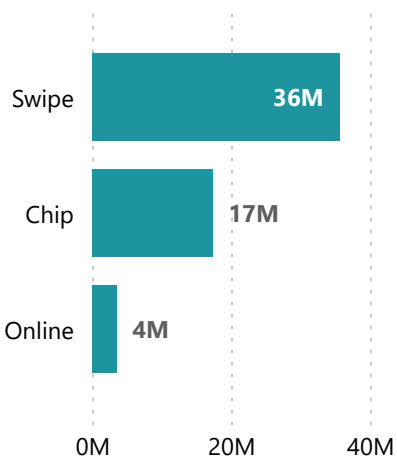
Platinum

QTR, Revenue and Total transaction count

● Sum of Revenue ● Sum of total_trans_ct



Revenue by Customer job



card_category	Sum of Revenue	Sum of total_trans_amt	Sum of interest_earned
---------------	----------------	------------------------	------------------------

Blue	47188612	37840749	6614173
------	----------	----------	---------

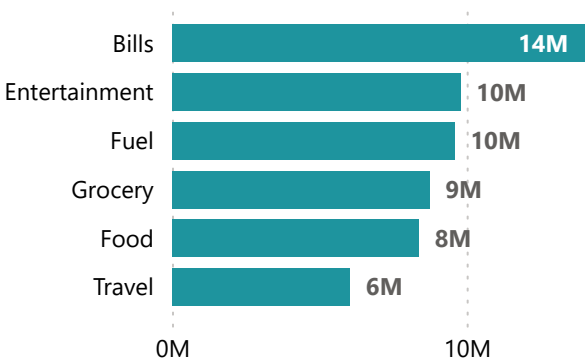
Gold	2533682	2091362	384755
------	---------	---------	--------

Platinum	1135608	953314	161629
----------	---------	--------	--------

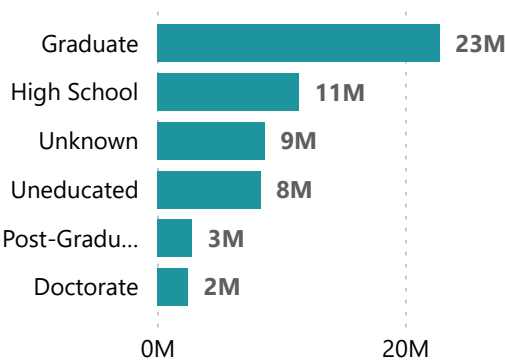
Silver	5659109	4647596	821923
--------	---------	---------	--------

Total	56517011	45533021	7982480
--------------	-----------------	-----------------	----------------

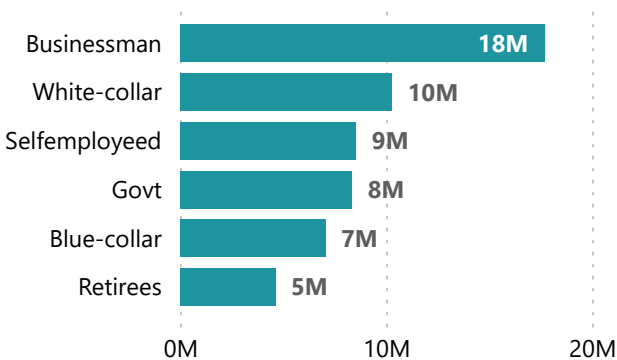
Revenue by Expenditure type



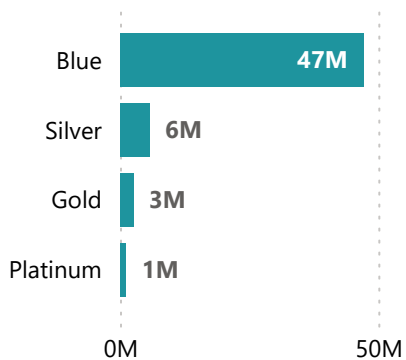
Revenue by Education level



Revenue by Customer job



Revenue by Customer job



Credit Card Customer Report

M

31M

F

26M

Week_start_date

All

Revenue

56.5M

Total Interest

8.0M

Total Income

587.6M

CSS

3.19

Q4

Q3

Q2

Q1

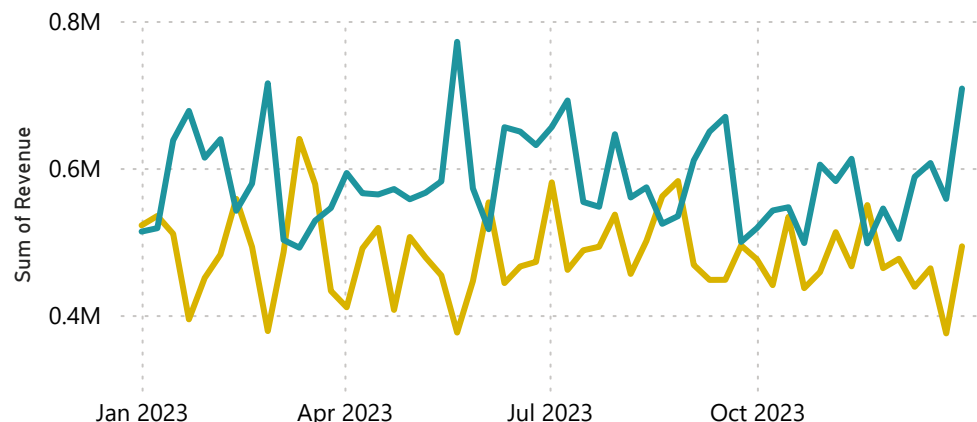
Gold

Silver

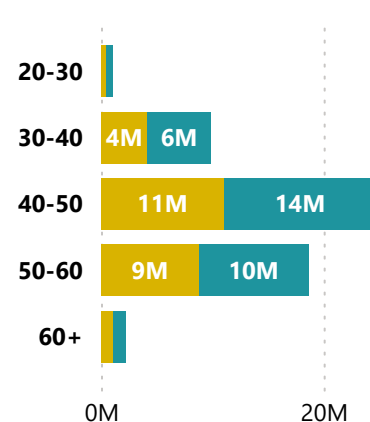
Blue

Platinum

Revenue by Week

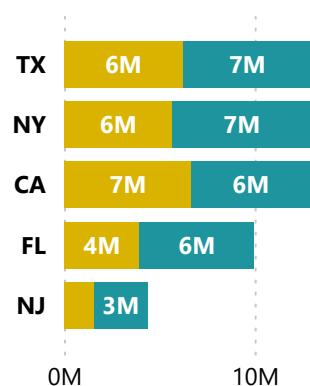


Revenue by Age group

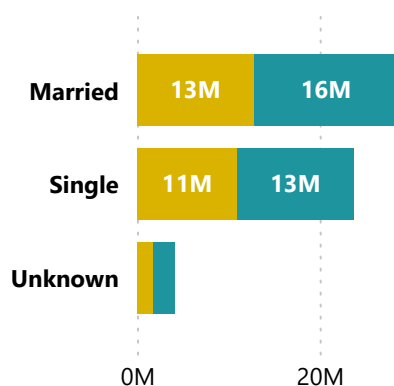


customer_job	Sum of income	Sum of Revenue	Sum of interest_earned
Blue-collar	73516911	7040606	967751
Businessman	190350431	17697472	2584604
Govt	90834727	8335534	1182231
Retirees	49619308	4617448	641692
Selfemployeed	77659931	8542826	1141510
White-collar	105618475	10283124	1464691
Total	587599783	56517011	7982480

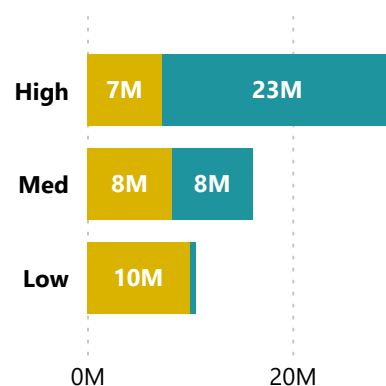
Top 5 States



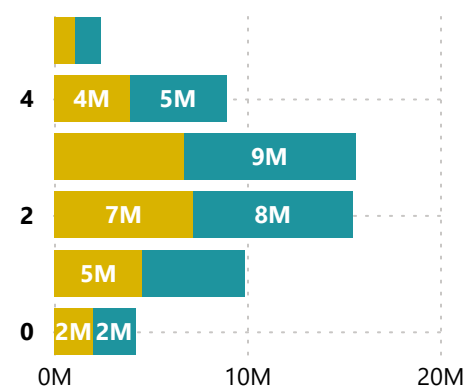
Revenue by Marital status



Revenue by Income group



Revenue by Dependent count



Revenue by Education level

