

Group C Project

Hyunsoo, Xinyi, Pablo

<http://shareusinfo.com/current>

Demo Live Server.

A dark-themed login form centered on a dark blue background. The form is a dark gray rectangle with rounded corners. At the top, the word "Login" is written in white. Below it, there are two input fields: "Username" and "Password", both with light gray text and a small vertical line on the left. Below the fields is a "Log In" button with white text. At the bottom, there is a link "Forgot your password?" in white text.

Login

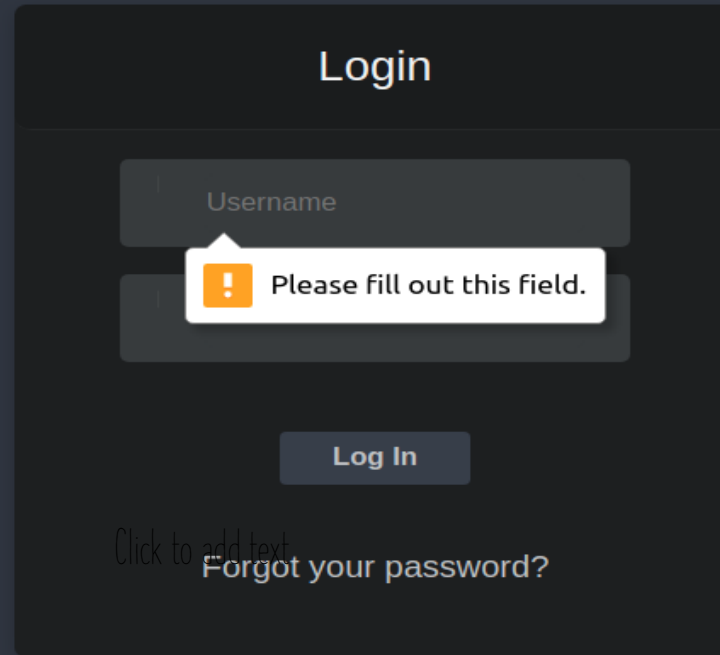
Username

Password

Log In

[Forgot your password?](#)

This is a login page. If users want to reserve schedules, they must be logged in. Otherwise, protected data will not be shown.



A dark-themed login form titled "Login" is centered on a dark blue background. The form contains two input fields: "Username" and "Password". The "Password" field has a validation error message displayed above it: "Please fill out this field." with an orange exclamation mark icon. Below the input fields is a "Log In" button. At the bottom of the form, there is a link that says "Forgot your password?".

Login

Username

! Please fill out this field.

Password

Log In

Forgot your password?

In case that users do not fill any of forms, it will alert.



This Week

Date	00:00 - 03:00	03:00 - 06:00	06:00 - 09:00	09:00 - 12:00	12:00 - 15:00	15:00 - 18:00	18:00 - 21:00	21:00 - 24:00
05-17-2021	Available	Available	Available	Available	Available	Available	Available	Available
05-18-2021	Reserved	Available	Available	Available	Available	Available	Available	Available
05-19-2021	Available	Available	Available	Available	Available	Available	Available	Available
05-20-2021	Available	Available	Available	Available	Available	Available	Available	Available
05-21-2021	Available	Available	Available	Available	Available	Available	Available	Available
05-22-2021	Available	Available	Available	Available	Available	Available	Available	Available
05-23-2021	Available	Available	Available	Available	Available	Available	Available	Available

Once users are logged in, the session will be made, and "This Week" schedule page will pop up and they can choose any available time slots unless they have already reserved a time slot.



Next Week

Date	00:00 - 03:00	03:00 - 06:00	06:00 - 09:00	09:00 - 12:00	12:00 - 15:00	15:00 - 18:00	18:00 - 21:00	21:00 - 24:00
05-24-2021	Available	Available	Available	Available	Available	Available	Available	Available
05-25-2021	Available	Available	Available	Available	Available	Available	Available	Available
05-26-2021	Available	Available	Available	Available	Available	Available	Available	Available
05-27-2021	Available	Available	Available	Available	Available	Available	Available	Available
05-28-2021	Available	Available	Available	Available	Available	Available	Available	Available
05-29-2021	Available	Available	Available	Available	Available	Available	Available	Available
05-30-2021	Available	Available	Available	Available	Available	Available	Available	Available

"Next Week" page is almost similar with "This Week" page other than users can reserve time slots on the next week in advance.

[THIS WEEK](#)[NEXT WEEK](#)[MY SCHEDULE](#)[MY PAGE](#)[CONTACT](#)[LOGOUT](#)

Reserve Your Slot

Reservation

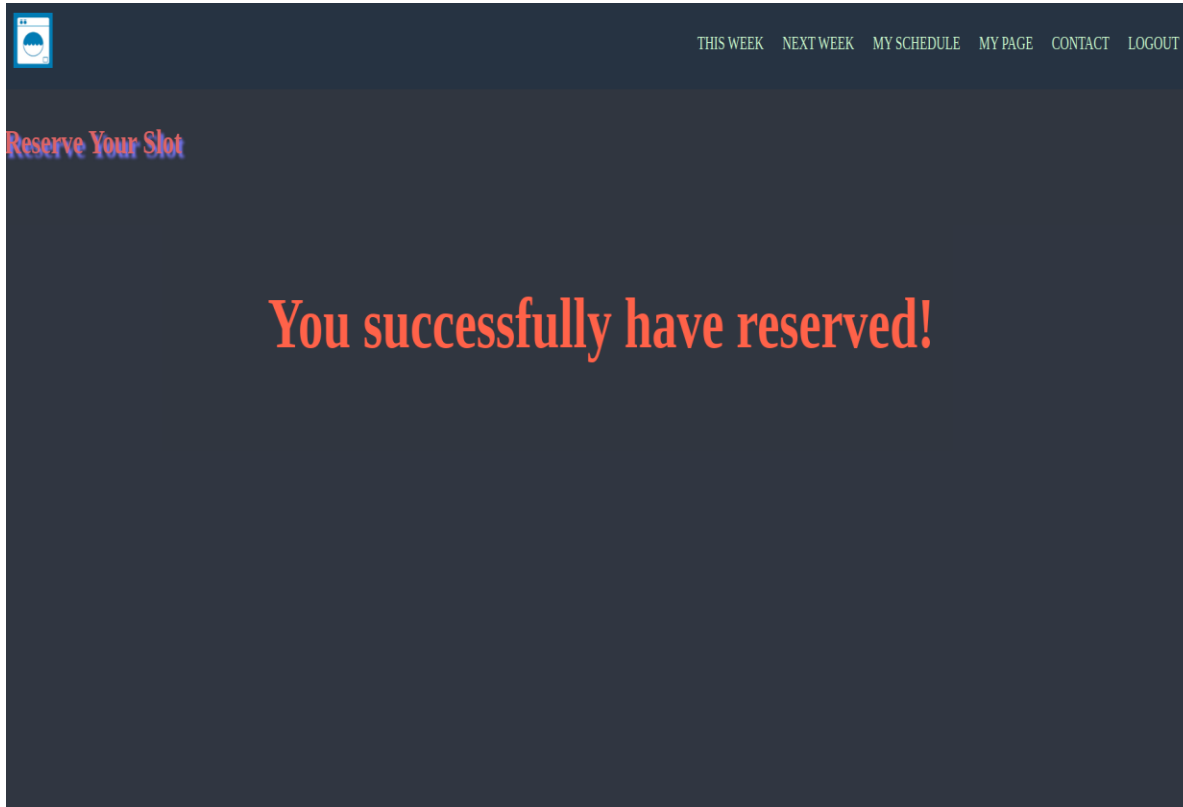
Name

Password

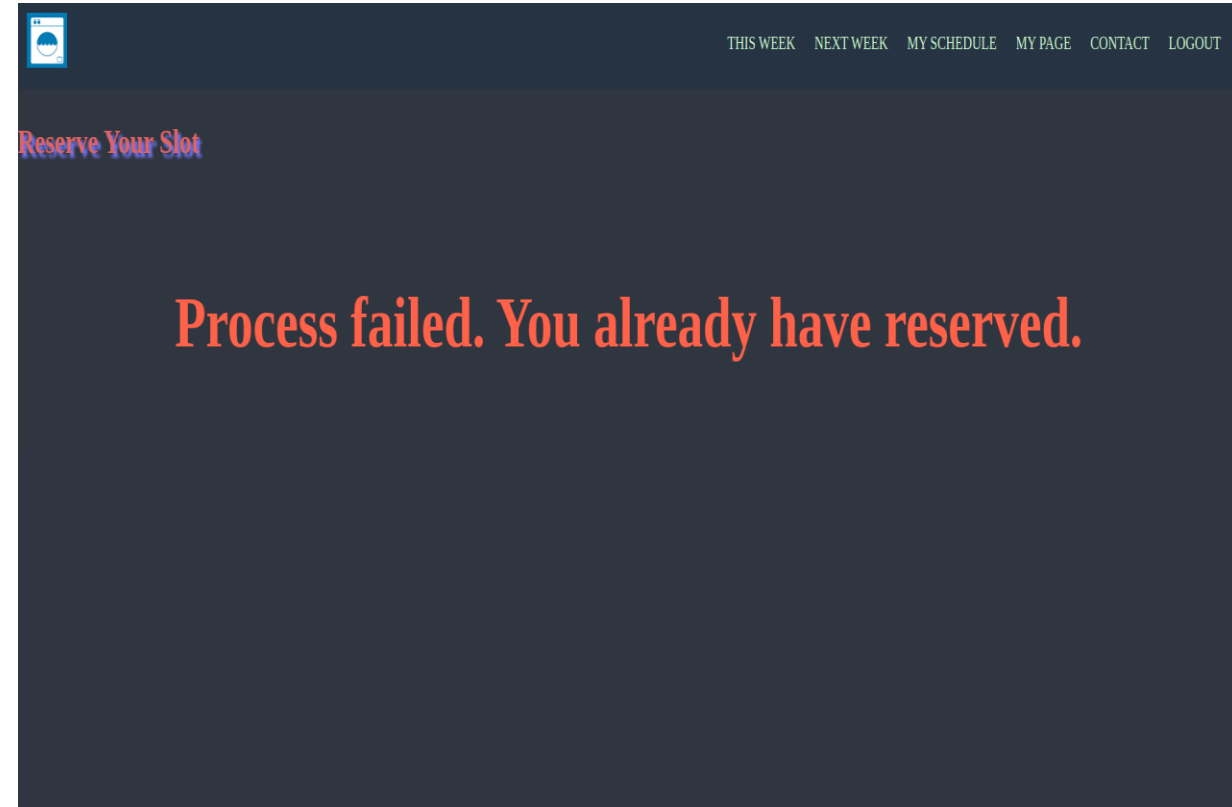
Send

[Click For a Test Account!](#)

Once users click a time slot, "Reservation" page pops up and they need to retype Name and Password again to be able to finish the reservation successfully.



If users haven't reserved any time slot of the week they try to reserve on, it will show them "Successfully reserved!"



However, users have already reserved time slots, the process will fail.



Your Schedule

Check Your Schedule

Name

Password

Send

Whenever a user wants to check out the schedule, they can do by typing the username and password on the "MY SCHEDULE" page.



Your Schedule

This Week Schedule

- 05-18-2021
- 00:00 ~ 03:00

[Cancel](#)

Next Week Schedule

- 05-26-2021
- 00:00 ~ 03:00

[Cancel](#)

If users have reservations, the specific schedule will be displayed, or just an alert saying "you don't have any reservation".

[THIS WEEK](#)[NEXT WEEK](#)[MY SCHEDULE](#)[MY PAGE](#)[CONTACT](#)[LOGOUT](#)

My Page

Change Your Password

Name

first & last name with all lowercase. EX) lionel messi

Current Password

New Password

Send

Since each household is assigned pre-defined name and password for the website, once they get it, they can change the password to whatever they want by typing the current password and the new one on the "MY PAGE".



Good to Go

Go Back

Once users finish their job and click the "Logout", the session will be disconnected and the button "Go Back" will be displayed. "Go Back" button will lead users to the login page.