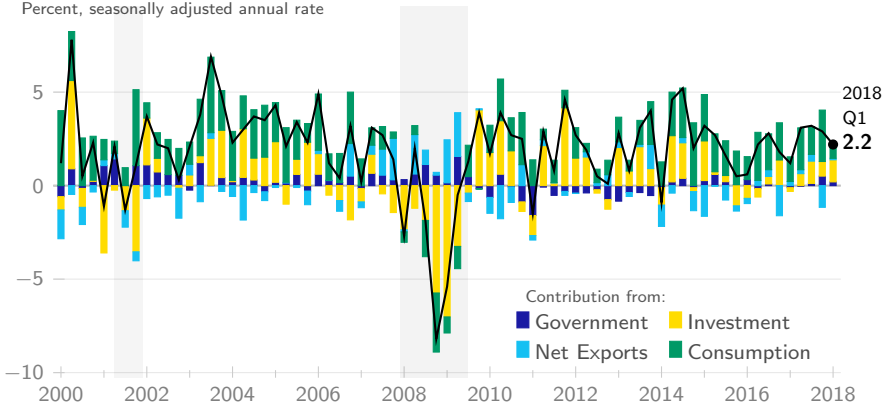


National Accounts

Test, some text goes here.

Real GDP growth

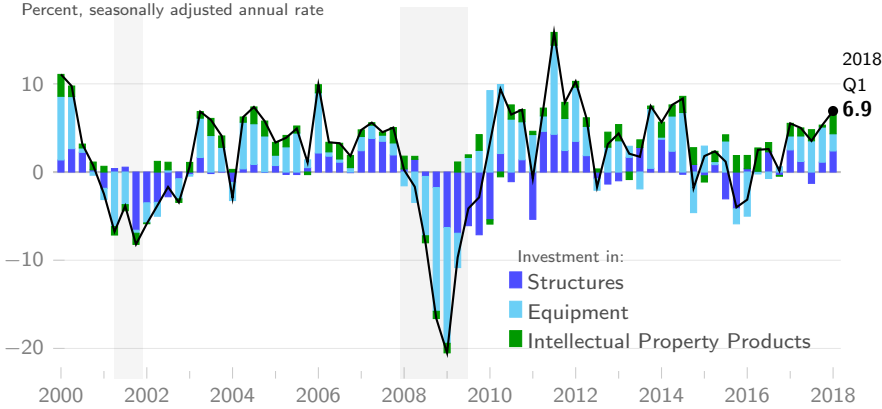
Percent, seasonally adjusted annual rate



Bureau of Economic Analysis NIPA Table 1.1.2.

Business investment growth

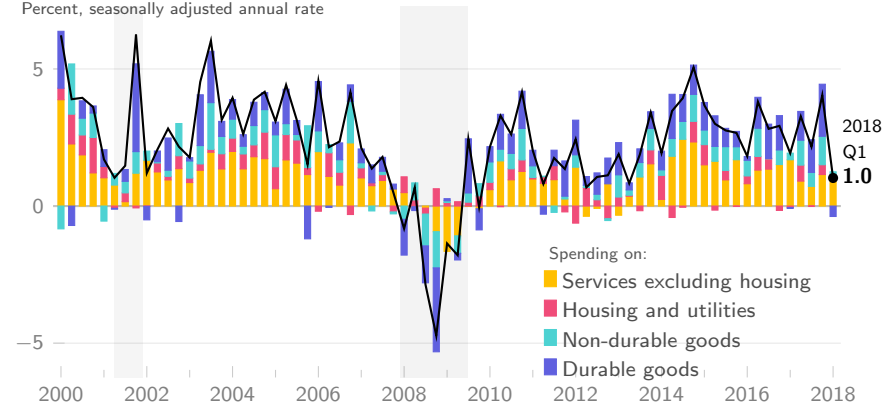
Percent, seasonally adjusted annual rate



Bureau of Economic Analysis NIPA Table 5.3.2.

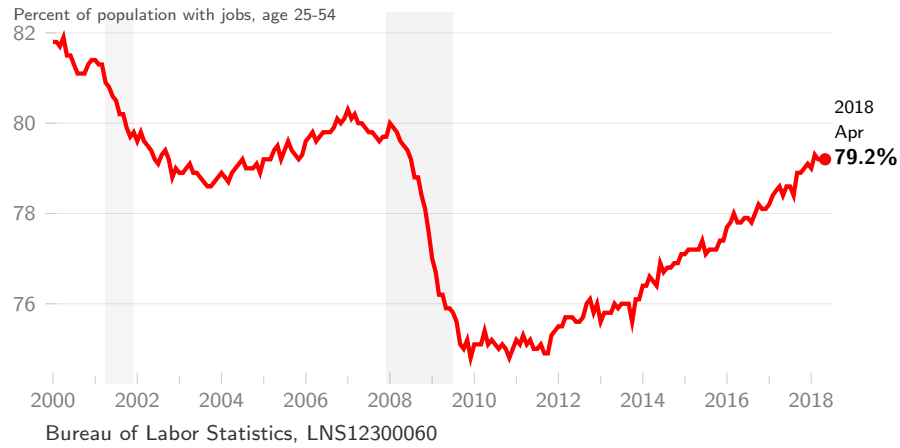
Personal spending growth by major category

Percent, seasonally adjusted annual rate



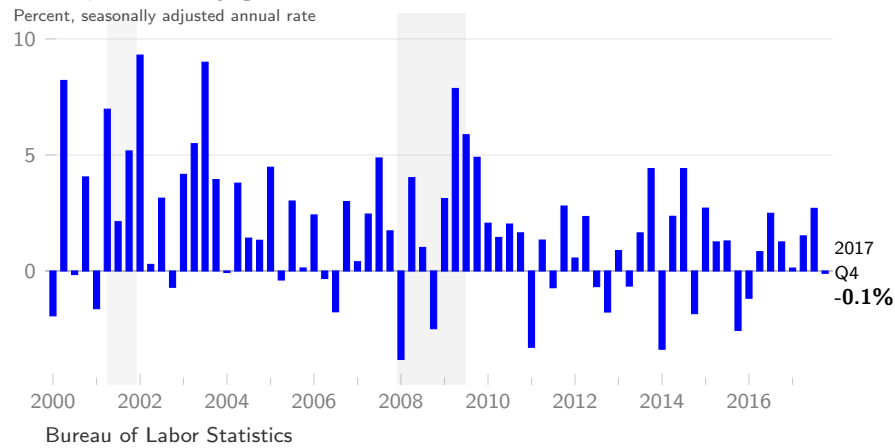
Bureau of Economic Analysis NIPA Table 2.3.6.

Employment-population ratio

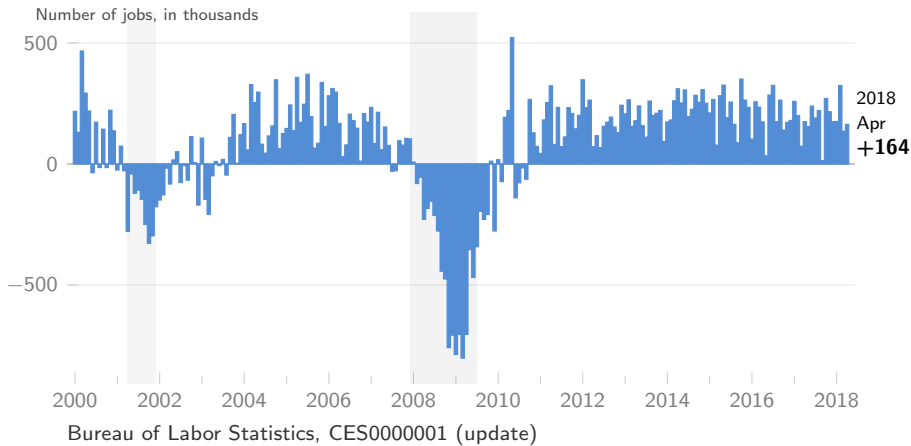


Brian, update this on Friday!

Labor productivity growth, nonfarm business sector



Job growth, nonfarm payrolls



Indirect exchange rates against the US Dollar (USD)

Currency	Rate ¹	1 day % ch.	1 week % ch.	1 month % ch.	1 year % ch.	1 year high	1 year low	Updated:
 EUR	0.807	▼ -0.66	▼ -1.70	▼ -4.37	▼ -15.14	0.952	0.807	2018-01-25
 GBP	0.703	▼ -1.45	▼ -2.84	▼ -6.32	▼ -13.61	0.823	0.703	2018-01-25
 JPY	109.326	▼ -0.71	▼ -1.88	▼ -3.64	▼ -3.15	115.145	108.231	2018-01-25
 CAD	1.235	▼ -0.50	▼ -0.69	▼ -2.94	▼ -7.87	1.375	1.211	2018-01-25
 MXN	18.535	▼ -0.75	▼ -0.98	▼ -6.51	▼ -15.07	21.584	17.490	2018-01-25
 AUD	1.242	▼ -0.56	▼ -0.96	▼ -4.19	▼ -6.14	1.362	1.241	2018-01-25
 CNY	6.369	▼ -0.53	▼ -0.99	▼ -2.66	▼ -7.57	6.913	6.369	2018-01-25
 CHF	0.946	▼ -1.08	▼ -1.98	▼ -4.50	▼ -5.38	1.014	0.945	2018-01-25
 NZD	1.363	▲ 0.35	▼ -0.88	▼ -4.40	▼ -1.39	1.470	1.329	2018-01-25
 SEK	7.931	▼ -0.84	▼ -1.48	▼ -4.96	▼ -11.76	9.082	7.919	2018-01-25
 NOK	7.760	▼ -0.75	▼ -1.58	▼ -7.14	▼ -7.60	8.678	7.729	2018-01-25
 DKK	6.008	▼ -0.65	▼ -1.70	▼ -4.35	▼ -15.02	7.073	6.008	2018-01-25
 RUB	56.184	▼ -0.29	▼ -1.21	▼ -3.30	▼ -6.19	60.760	55.780	2018-01-25
 HKD	7.818	▼ -0.01	▼ 0.00	▲ 0.04	▲ 0.78	7.826	7.756	2018-01-25
 SGD	1.309	▼ -0.57	▼ -1.26	▼ -2.63	▼ -8.84	1.431	1.309	2018-01-25
 TWD	29.088	▼ -0.62	▼ -1.61	▼ -2.79	▼ -7.96	31.530	29.088	2018-01-25
 KRW	1064.400	▼ -0.79	▼ -0.20	▼ -1.12	▼ -9.18	1177.320	1055.800	2018-01-25
 TRY	3.749	▼ -0.50	▼ -1.75	▼ -1.52	▼ -0.43	3.964	3.403	2018-01-25
 ZAR	11.874	▼ -1.28	▼ -3.64	▼ -6.05	▼ -14.45	14.382	11.874	2018-01-25
 BRL	3.145	▼ -2.87	▼ -2.45	▼ -6.05	▼ -0.56	3.369	3.056	2018-01-25
 INR	63.578	▼ -0.27	▼ -0.39	▼ -0.68	▼ -7.03	68.164	63.265	2018-01-25
 ILS	3.408	▲ 0.02	▼ -0.76	▼ -1.97	▼ -11.01	3.799	3.390	2018-01-25
 EGP	17.662	▼ -0.20	▼ -0.16	▼ -0.91	▼ -7.30	18.950	15.700	2018-01-25
 THB	31.546	▼ -0.67	▼ -1.38	▼ -3.66	▼ -11.71	35.380	31.546	2018-01-25
 IDR	13298.000	▼ -0.29	▼ -0.29	▼ -1.76	▼ -0.43	13643.000	13105.000	2018-01-25
 MYR	3.910	▼ -0.37	▼ -1.20	▼ -4.38	▼ -13.45	4.459	3.910	2018-01-25
 ARS	19.642	▲ 1.59	▲ 3.95	▲ 8.89	▲ 18.94	19.642	15.114	2018-01-25
 COP	2811.000	▼ -1.53	▼ -0.62	▼ -3.84	▼ -4.03	3094.250	2809.000	2018-01-25
 CLP	602.200	▼ -1.13	▼ -0.70	▼ -0.93	▼ -8.46	678.300	588.400	2018-01-25

Quandl: [CURRFX/USD\(CUR\)](#)

¹ The number of units of foreign currency required to purchase one U.S. dollar. ▲: stronger dollar; ▼: weaker dollar.