



# Telangana Tourism Analysis

---



**Show Report**



# Telangana Tourism

Foreign Visitors

Total Visitors

357M

Total Domestic Visitors

356M

Total Domestic CAGR

-4.44%

Total Districts

33

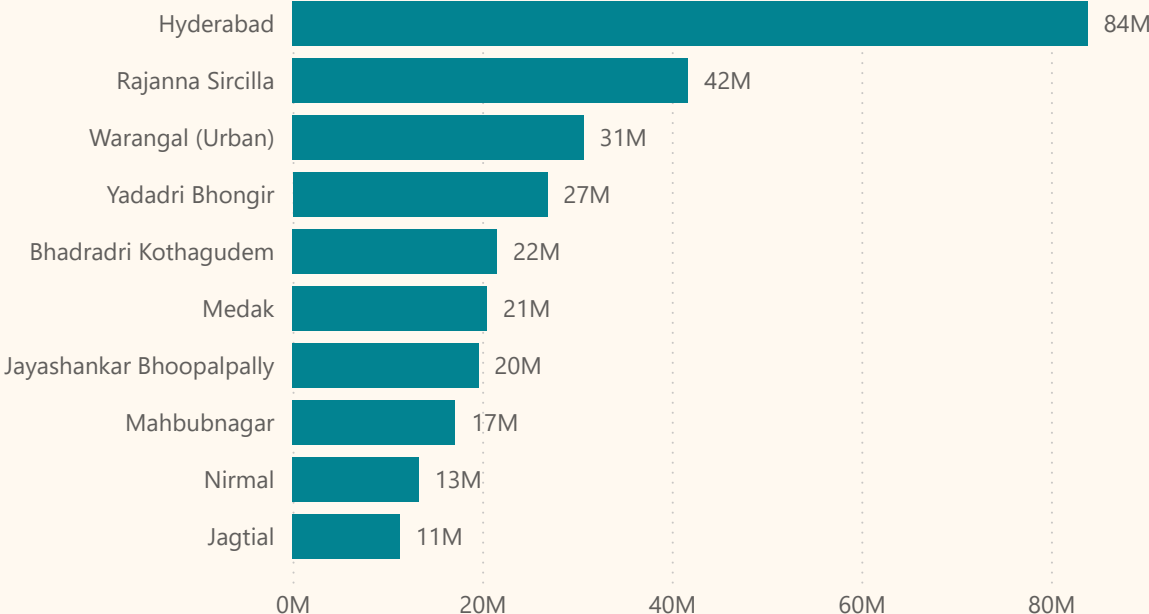
Year

All

district

All

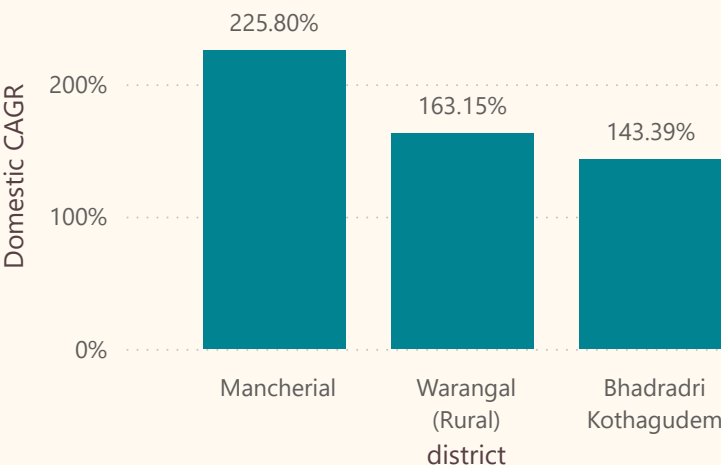
## Total 10 Districts By Domestic Visitors



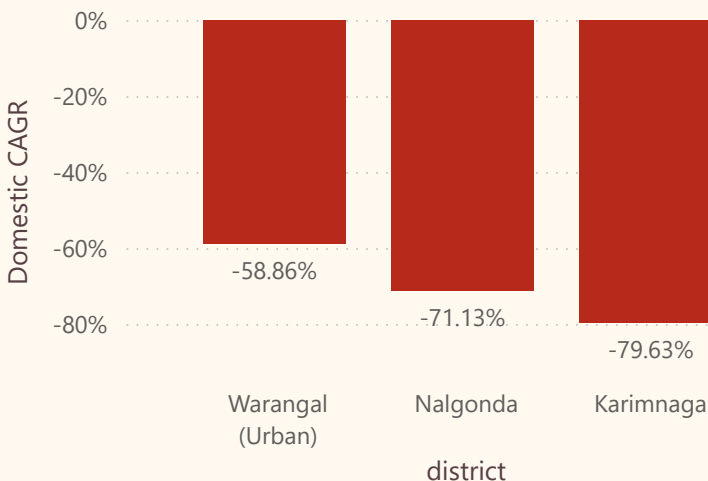
## District Wise Domestic CAGR

district	Domestic CAGR
Adilabad	-46.53%
Bhadradi Kothagudem	143.39%
Hyderabad	-16.13%
Jagtial	70.46%
Jangaon	100.74%
Jayashankar Bhoopalpally	39.62%
Jogulamba Gadwal	56.55%
Kamareddy	61.40%
Karimnagar	-79.63%
Total	-4.44%

## Top 3 Districts Based on Domestic CAGR



## Bottom 3 Districts Based on Domestic CAGR





# Telangana Tourism

## Domestic Visitors

### Total Visitors

357M

### Total Foreign Visitors

1.06M

### Total Foreign CAGR

24.74%

### Total Foreign Districts

33

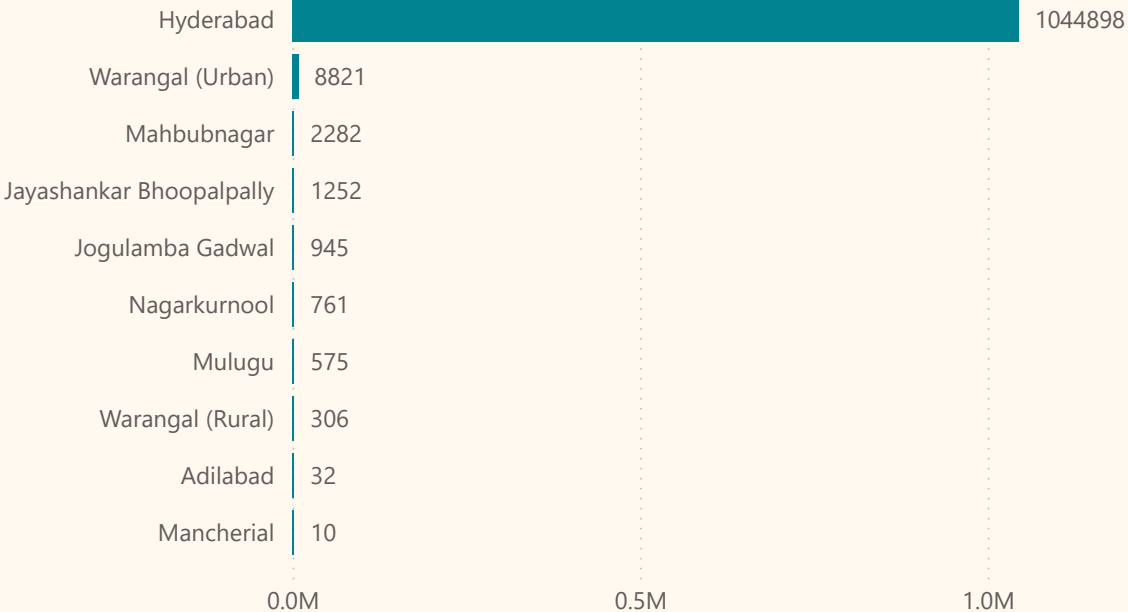
Year

All

district

All

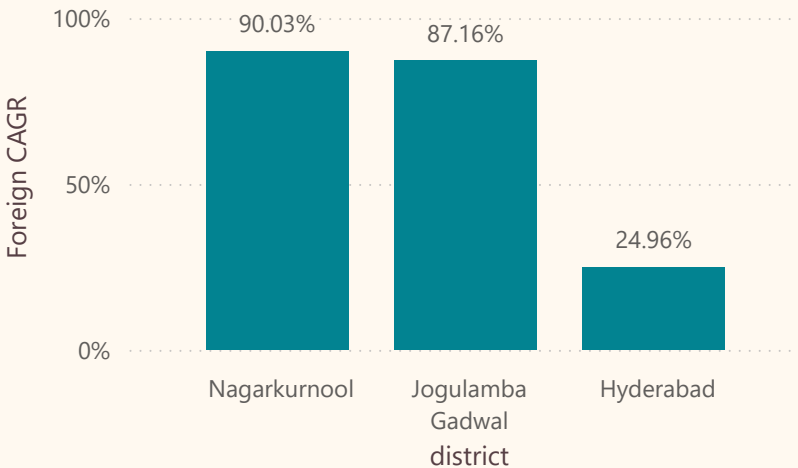
## Total 10 Districts By Foreign Visitors



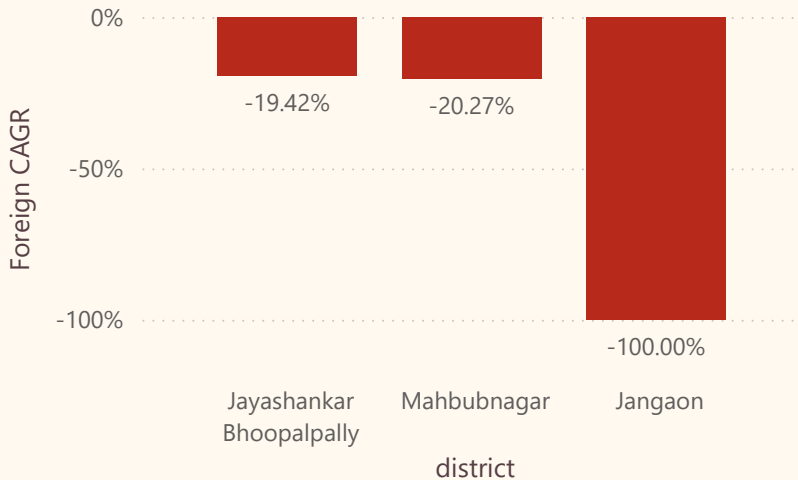
## District Wise Foreign CAGR

district	Foreign CAGR
Adilabad	-15.66%
Hyderabad	24.96%
Jangaon	-100.00%
Jayashankar Bhoopalpally	-19.42%
Jogulamba Gadwal	87.16%
Mahbubnagar	-20.27%
Nagarkurnool	90.03%
Warangal (Urban)	8.86%
Total	24.74%

## Top 3 Districts Based on Foreign CAGR



## Bottom 3 Districts Based on Foreign CAGR





# Telangana Tourism

Year



All



district

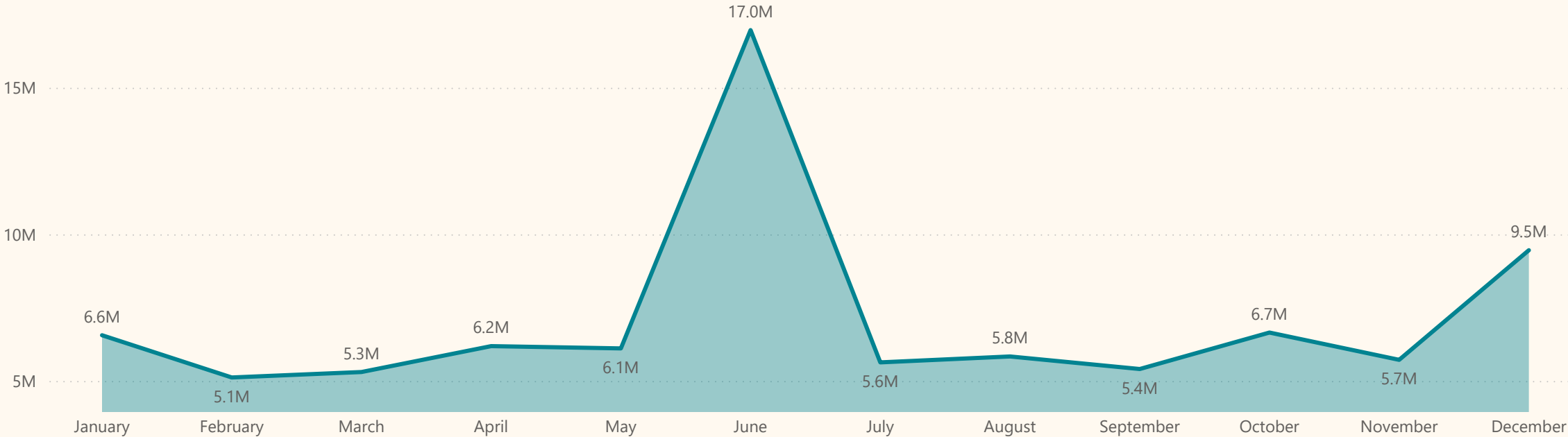


All



Tourist/Revenue Analysis

Hyderabad Population by Month Name



Peak seasons in Hyderabad

Month Name	Total Visitors
June	1,69,65,307.00
October	66,50,351.00
December	94,58,632.00
Total	3,30,74,290.00

Low Seasons in Hyderabad

Month Name	Total Visitors
February	51,18,208.00
March	53,03,984.00
September	54,06,363.00
Total	1,58,28,555.00



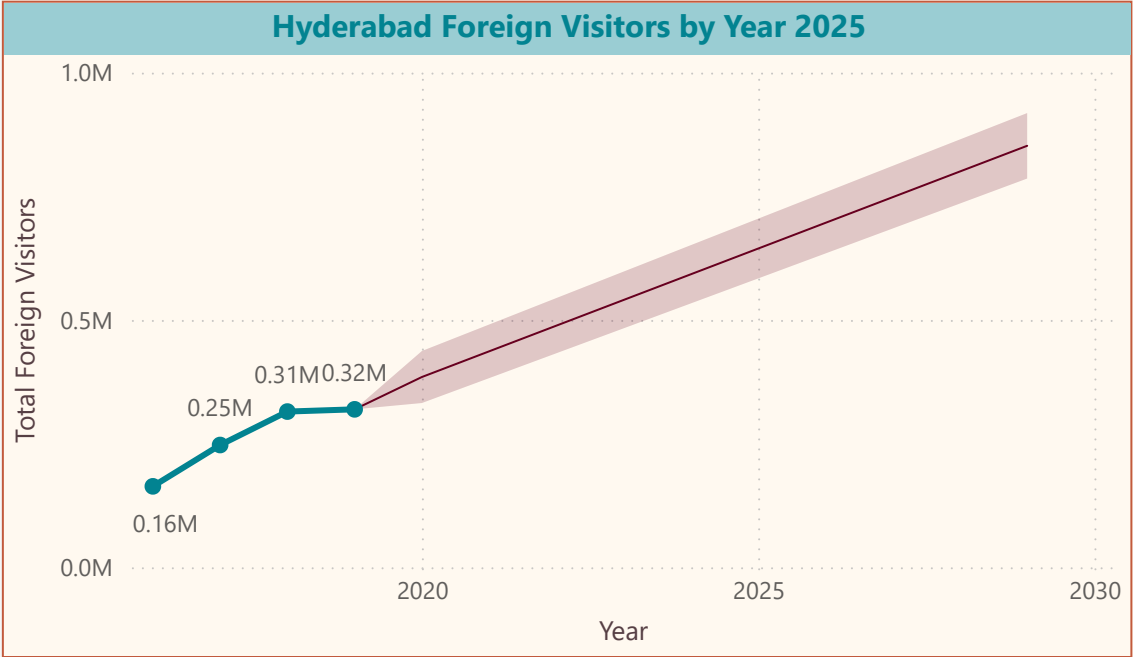
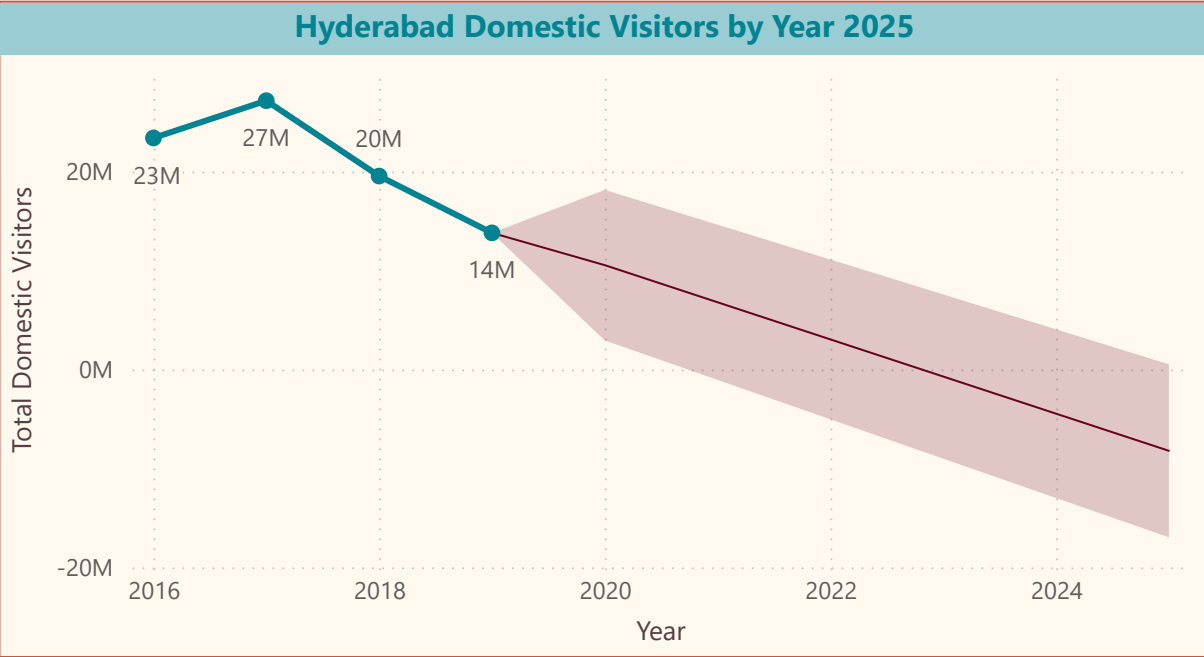
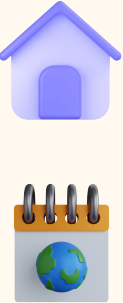
# Telangana Tourism

Year

All

district

All





# Info



- 1) All the System Data in tool is refreshed every month on 5th Working Day.**
- 2) The system data such as Forecast, Actuals and Historical Forecast are received from Global Database.**
- 3) Non system data such as Target, Operational Expenses and Market Share are refreshed on request.**
- 4) For FAQs Click [here](#).**
- 5) Download and get Pbx and Excel files from [here](#).**