



STUDENT PORTFOLIO




STUDENT NAME: **AARTHI.S**

REGISTER NO AND NMID: **asunm287212401922**

DEPARTMENT: **BCA Computer Application**

COLLEGE: COLLEGE/ UNIVERSITY: **Sri Muthukumaran arts
and science college/Madras University**



PROJECT TITLE

student portfolio



AGENDA

1. Problem Statement
2. Project Overview
3. End Users
4. Tools and Technologies
5. Portfolio design and Layout
6. Features and Functionality
7. Results and Screenshots
8. Conclusion
9. Github Link



Problem Statement

In Today's competitive environment, students need a platform to demonstrate their skills, creativity, and achievements beyond grades. A portfolio helps bridge this gap by providing evidence of learning and accomplishments.



Project Overview



1. BREIF SUMMARY OF MY PROJECT
2. MY PORTFOLIO CONTAIN(ABOUTME,PROJECTS,SKILLS,CONTACT
3. MAIN IDEA:TO SHOW MY PERSONAL ACHIEVEMENT,SKILLS AND PROJECTS
4. I HAVE PROCEED ALL OF MY INFORMATIONS IN THIS PROJECT
5. MY PROJECT WAS CREATE AND USEFULL TO KNOW ABOUT MY SELF



WHO ARE THE END USERS?



- Student (academic, projects, resumes, bio-data).
- Job Seekers (to share with recruiters).
- Freelancers (to show clients).
- Researchers (to showcase publications and research).
- Artists (to present creative portfolio).
- Educators (to pitch ideas and business models).



TOOLS AND TECHNIQUES



- **HTML ->Strucutre(pages,section).**
- **CSS ->Styling(colors,layouts,responsiveness).**
- **JavaScript ->Interactivity(navigation menu,animations,forms validation).**
- **Mention code editor(VS CODE)orCODEPEN and hosting platform(GitHug Pages).**
- **Browser DevTools ->Debugging and Performance Testing.**
- **Git&GitHub ->Version control and collaborative development.**



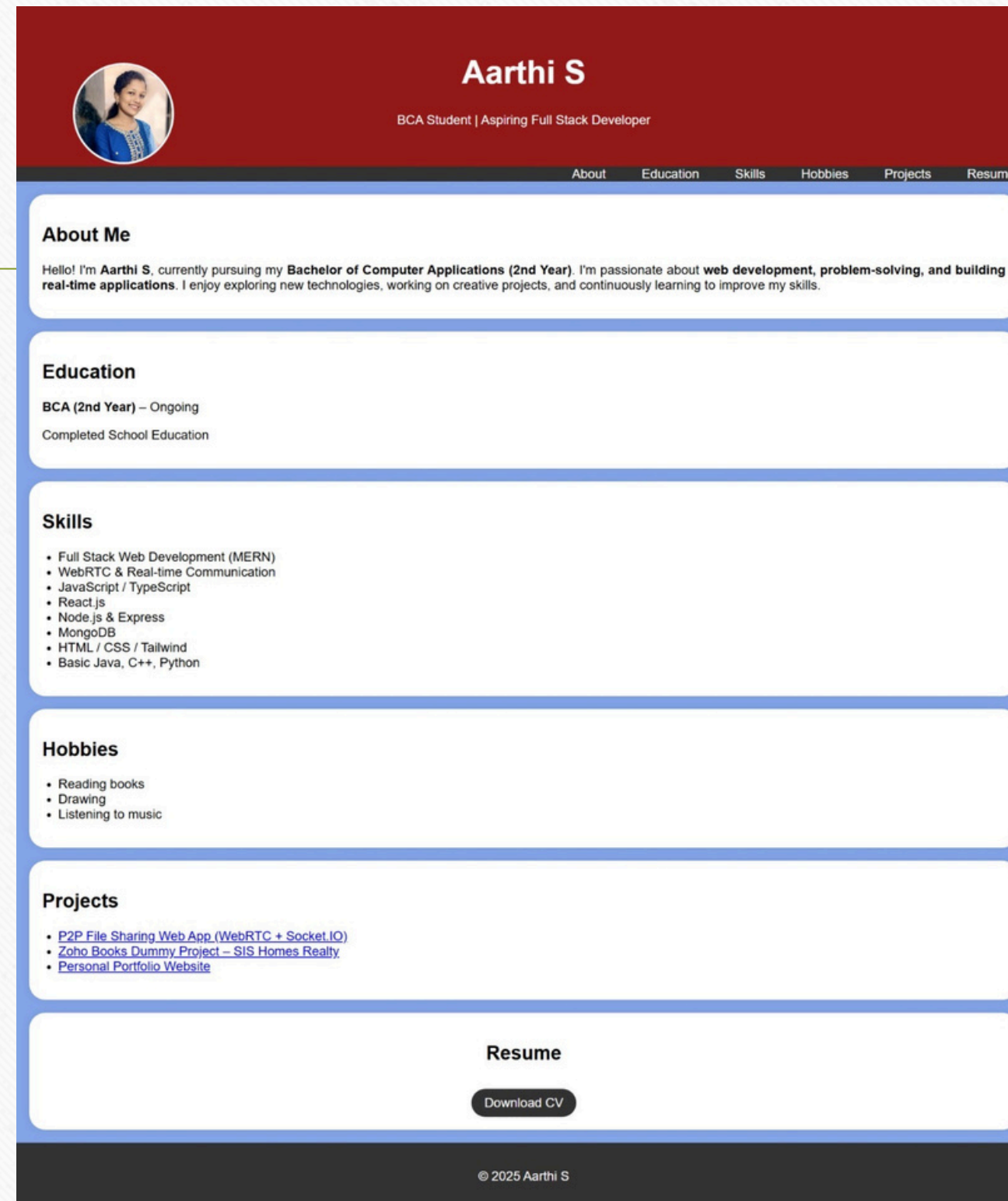
POTFOLIO DESIGN AND LAYOUT

- Section included:
- Home/About Me
- Projects
- Skills
- Contact
- Responsive layout(Mobile+desktop view).
- Consistent color theme and typography

FEATURES AND FUNCTIONALITY

- Navigation bar with smooth scrolling.
- Project showcase with images/details.
- Interactive elements(hover effects,animations).
- Contact form(with validation).
- Responsive design for all devices.
- Security measures(basic form spam protection).
- Cross Browser compatibility(Chrome,Edge,Firefox,Safari).

RESULTS AND SCREENSHOTS



CONCLUSION



-
- **Highlights of My Project**
 - **Final Summary**
 - **Benefits To Society**
 - **Future Enhancement->Scope of adding new features and improvements**
 - **Personal Growth->Skills developed(technical+soft skills)**
 - **Closing Statement->Emphasis on the importance of digital portfolios in today's world.**

