

Cryptoverse: A Cryptocurrency Dashboard

Ideation Phase

Brainstorm & Idea Prioritization

Date	6 March
Team ID	150699
Project Name	Cryptoverse -A Cryptocurrency dashboard
Maximum Marks	4 Marks


Brainstorm & Idea Prioritization Template:

Brainstorming provides a free and open environment that encourages everyone within a team to participate in the creative thinking process that leads to problem solving. Prioritizing volume over value, out-of-the-box ideas are welcome and built upon, and all participants are encouraged to collaborate, helping each other develop a rich amount of creative solutions.

Use this template in your own brainstorming sessions so your team can unleash their imagination and start shaping concepts even if you're not sitting in the same room.




Reference: <https://www.mural.co/templates/brainstorm-and-idea-prioritization>


Step-1: Team Gathering, Collaboration and Select the Problem Statement




Brainstorm & idea prioritization

Use this template in your own brainstorming sessions so your team can unleash their imagination and start shaping concepts even if you're not sitting in the same room.

 10 minutes to prepare
 1 hour to collaborate
 2-8 people recommended

 **Before you collaborate**
A little bit of preparation goes a long way with this session. Here's what you need to do to get going.

 10 minutes


A Team gathering
Define who should participate in the session and send an invite. Share relevant information or pre-work ahead.

B Set the goal
Think about the problem you'll be focusing on solving in the brainstorming session.

C Learn how to use the facilitation tools
Use the Facilitation Superpowers to run a happy and productive session.


[Open article](#) →


1 Define your problem statement
What problem are you trying to solve? Frame your problem as a How Might We statement. This will be the focus of your brainstorm.


 5 minutes


PROBLEM


How might we [your problem statement]?


**Key rules of brainstorming**
To run an smooth and productive session


 Stay in topic.

 Encourage wild ideas.

 Defer judgment.

 Listen to others.

 Go for volume.

 If possible, be visual.

Step-2: Brainstorm, Idea Listing and Grouping

2

Brainstorm

Write down any ideas that come to mind that address your problem statement.

🕒 10 minutes

TIP

You can select a sticky note and hit the pencil [switch to sketch] icon to start drawing!

Person 1

Display real-time cryptocurrency prices, trends, and charts using third-party APIs.

Person 2

Allow users to add and track their crypto holdings with historical performance visualization.

Person 3

Enable users to convert between different cryptocurrencies and fiat currencies.

Person 4

Fetch and display crypto-related news updates to help users make informed decisions.

3

Group ideas

Take turns sharing your ideas while clustering similar or related notes as you go. Once all sticky notes have been grouped, give each cluster a sentence-like label. If a cluster is bigger than six sticky notes, try and see if you can break it up into smaller sub-groups.

🕒 20 minutes

TIP

Add customizable tags to sticky notes to make it easier to find, browse, organize, and categorize important ideas as themes within your mural.

Real-Time
Data &
Analytics

User Portfolio
Management

Market
Insights &
News

Step-3: Idea Prioritization

4

Prioritize

Your team should all be on the same page about what's important moving forward. Place your ideas on this grid to determine which ideas are important and which are feasible.

🕒 20 minutes

TIP

Participants can use their cursors to point at where sticky notes should go on the grid. The facilitator can confirm the spot by using the laser pointer holding the H key on the keyboard.

