

DASHBOARD OF SALES BY
SUPERSTORE

SALES

252.1...

PROFIT

27K

QUANTITY

3529

AVG DELIVERY

3.85



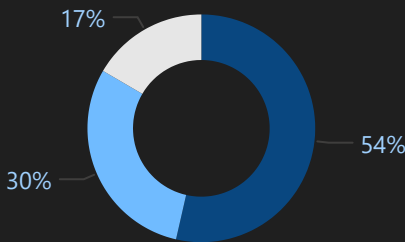
[See details](#)

Region



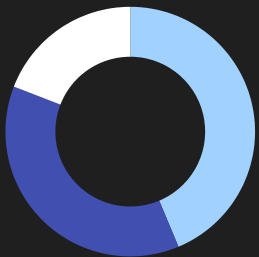
Sum of Sales

by Segment



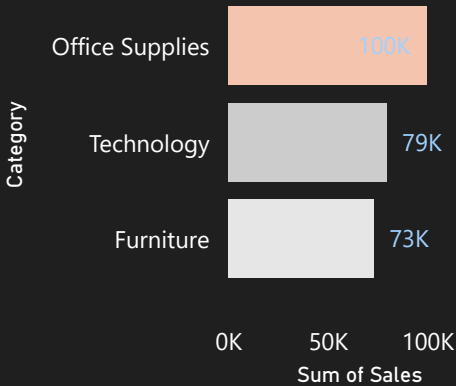
Sum of Sales

by Payment Mode



Sum of Sales

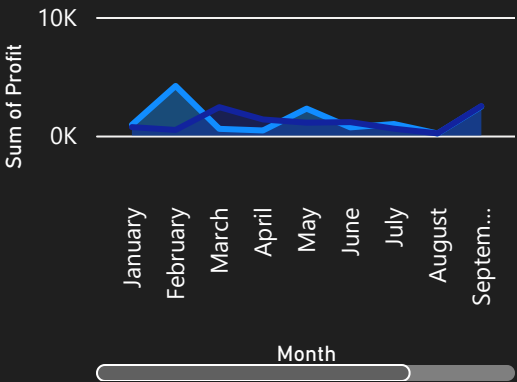
by Category



Sum of Profit

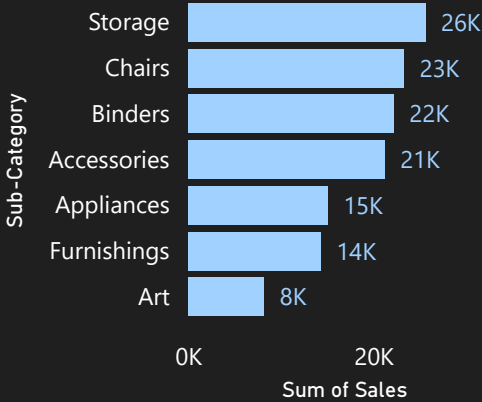
by Month and Year

Year ● 2019 ● 2020



Sum of Sales

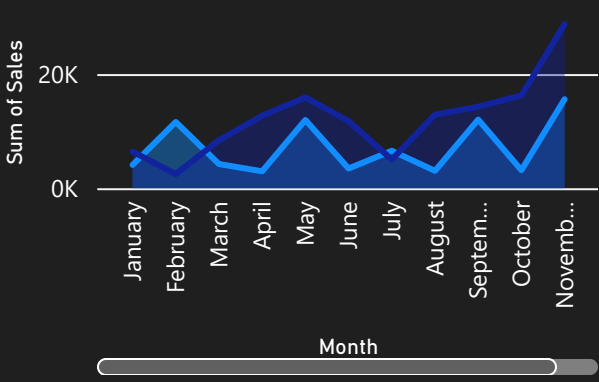
by Sub-Category



Sum of Sales

by Month and Year

Year ● 2019 ● 2020



Sum of Sales by Order Date

