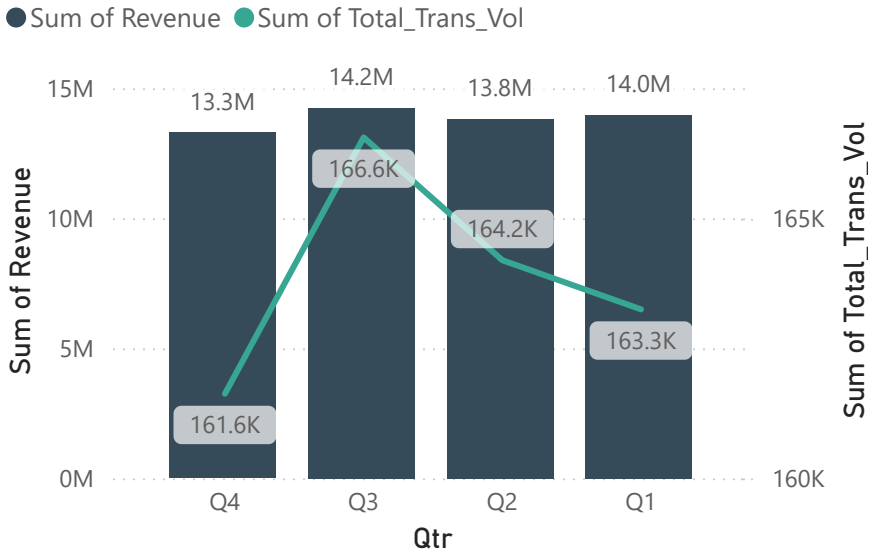




Credit Card Transaction Report

Sum of Revenue and Sum of Total_Trans_Vol by Qtr



Card_Category	Sum of Revenue	Sum of Total_Trans_Amt	Sum of Interest_Earned
Blue	46139418	36957875	6495908
Silver	5586334	4586746	812083
Gold	2454073	2024078	373785
Platinum	1135608	953314	161629
Total	55315433	44522013	7843405

Week-1

Week-10

F

M

55.32M

7.84M

12M

45M

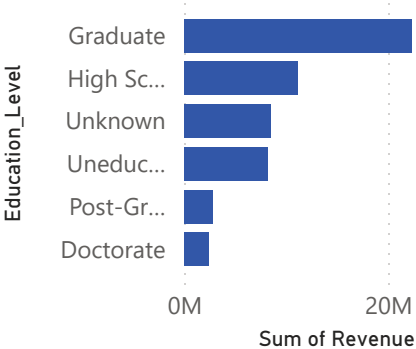
Sum of Revenue

Sum of Interest_Earned

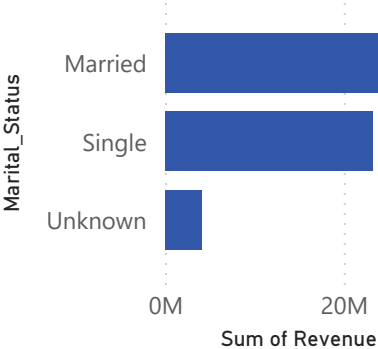
Sum of Total_Revolving...

Sum of Total_Trans_Amt

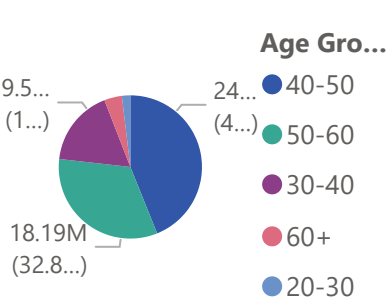
Sum of Revenue by Education_Level



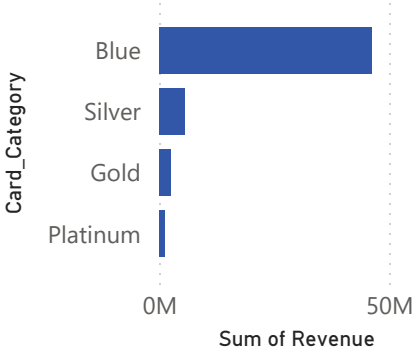
Sum of Revenue by Marital_Status



Sum of Revenue by Age Group



Sum of Revenue by Card_Category



Q1

Q2

Q3

Q4

Blue

Platinum

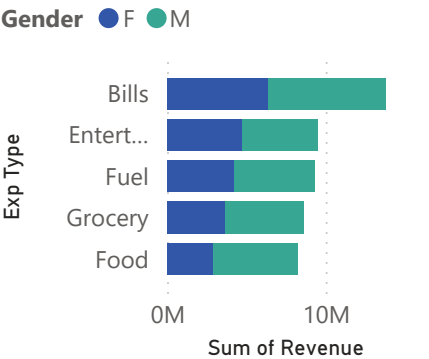
Gold

Silver

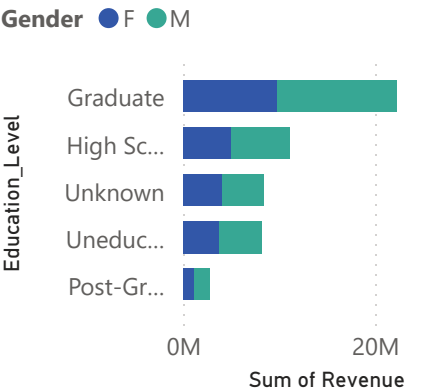


Credit Card Customer Report

Sum of Revenue by Exp Type and Gender



Sum of Revenue by Education_Level and Gender



Blue

Gold

Platinum

Silver

Q1

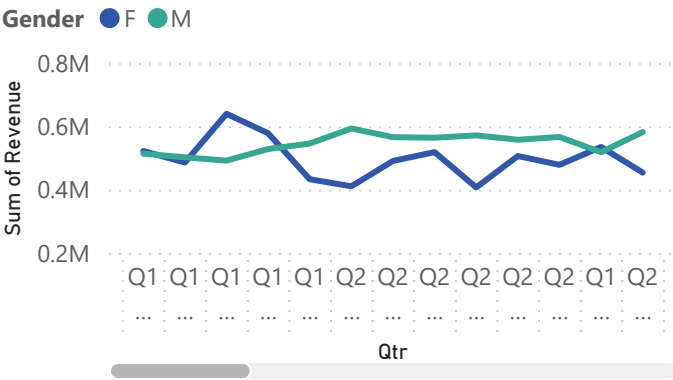
Q2

Q3

Q4

Customer_Job	Sum of Revenue	Sum of Income	Sun
Businessman	17387832	186959919	
White-collar	10114670	103930055	
Govt	8111713	88773989	
Selfemployeed	8261747	75313288	
Blue-collar	6904286	72262158	
Retirees	4535185	48675030	
Total	55315433	575914439	

Sum of Revenue by Week_Num, Qtr and Gender



Average Customer age

46.27

Revenue

55.32M

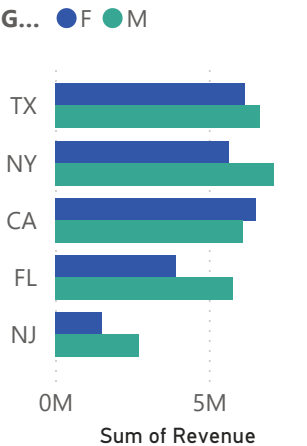
customer satisfaction

3.19

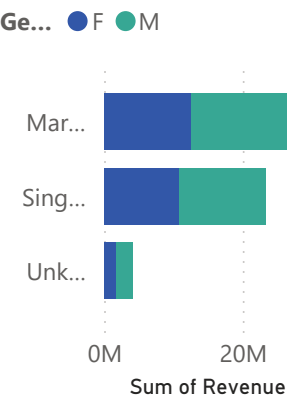
income

576M

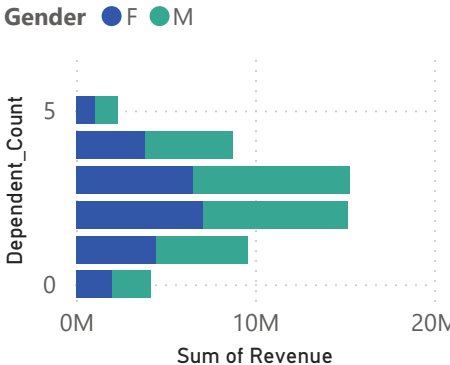
Sum of Revenue by state_cd and Gender



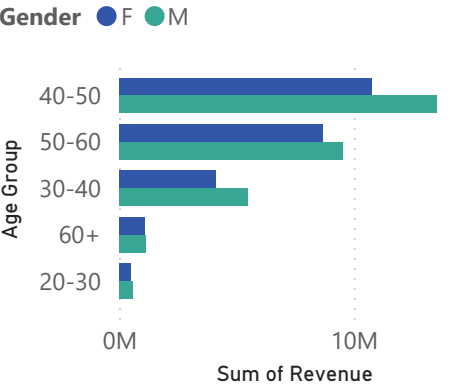
Sum of Revenue by Marital_Status and Gender



Sum of Revenue by Dependent_Count and Gender



Sum of Revenue by Age Group and Gender



Week-1

Week-10

Week-11