

Credit Card Transaction Report

Revenue

55M

Total Intrest

8M

Amount

44.5M

Count

656K

Card_Category	Sum of revenue	Sum of Total_Trans_Amt	Sum of Interest_Earned
Blue	46,139,398	36,957,875	6,495,888
Gold	2,454,072	2,024,078	373,784
Platinum	1,135,608	953,314	161,629
Silver	5,586,332	4,586,746	812,081
Total	55,315,410	44,522,013	7,843,382

Q4

Q3

Q2

Q1

Week_Start_Date

All

High

Mid

Very Low

Low

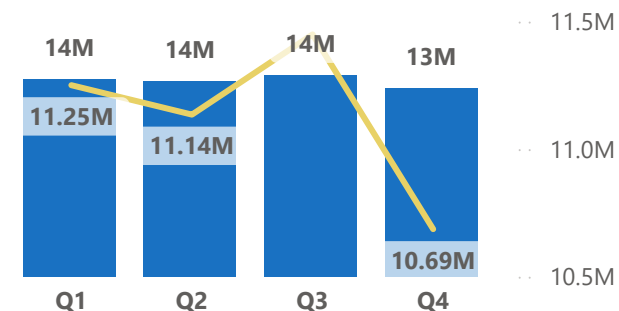
Very High

F

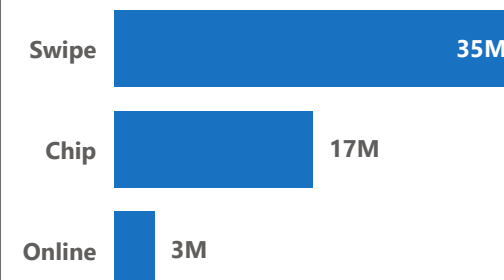
M

QTR Revenue and Total Trans Count

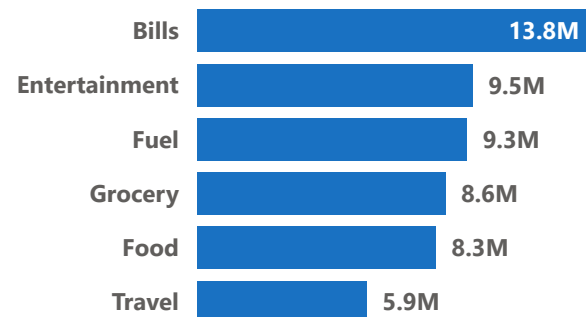
Sum of revenue Sum of Total_Trans_Amt



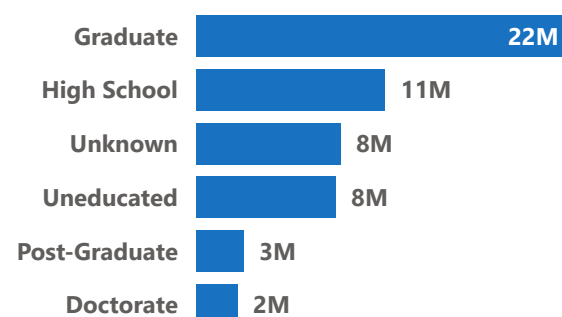
Revenue by Card Chip



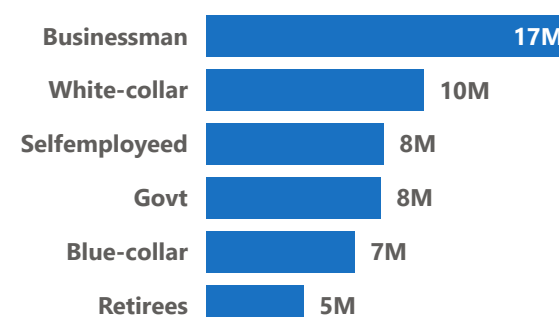
Revenue by Expenditure



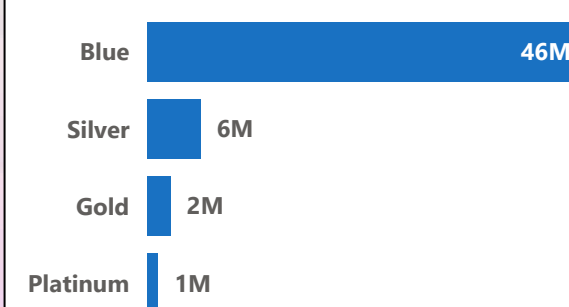
Revenue by Edu Level



Revenue by Edu Level



Revenue by Card Type



Credit Card Customer Report

Q4

Q3

Q2

Q1

Week_Start_Date

All

Silver

Blue

Gold

Platinum

Swipe

Online

Chip

M

30M

F

25M

Revenue

55M

Total Intrest

8M

Income

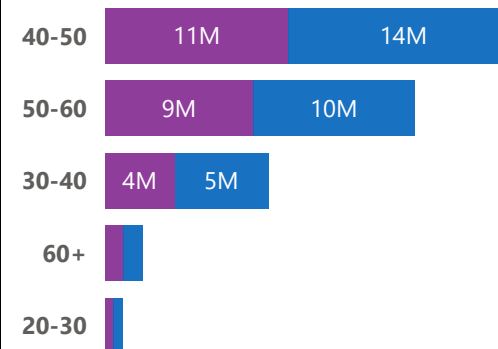
576M

CSS

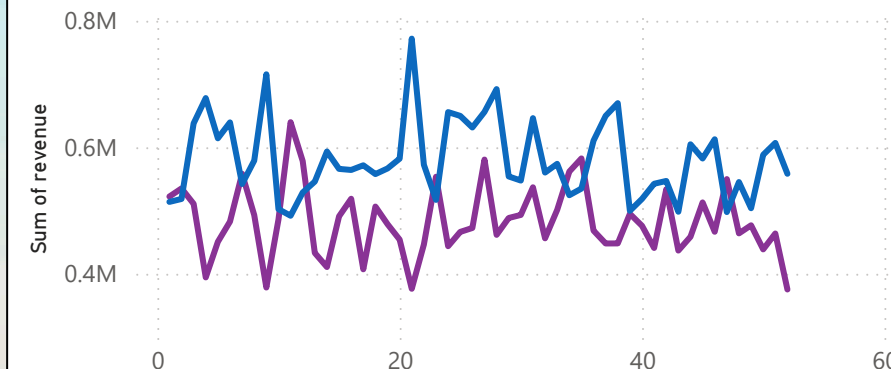
32.2K

Customer_Job	Sum of revenue	Sum of Income	Sum of Interest_Earned
Blue-collar	6,904,279	72,262,158	952,801
Businessman	17,387,832	186,959,919	2,539,390
Govt	8,111,701	88,773,989	1,160,016
Retirees	4,535,184	48,675,030	630,359
Selfemployed	8,261,758	75,313,288	1,119,742
White-collar	10,114,656	103,930,055	1,441,074
Total	55,315,410	575,914,439	7,843,382

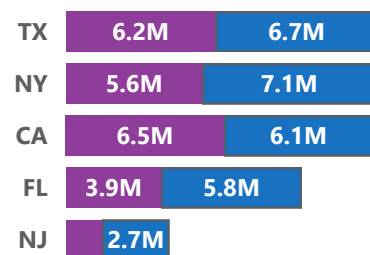
Revenue by Age Group



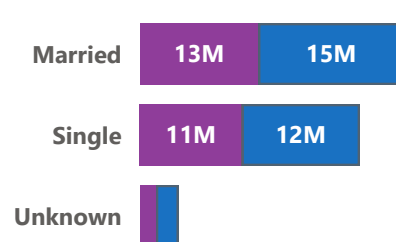
Revenue by Week



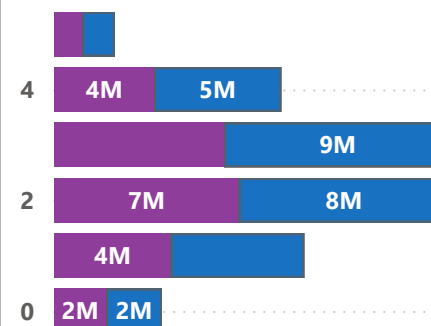
Revenue by Top 5 State



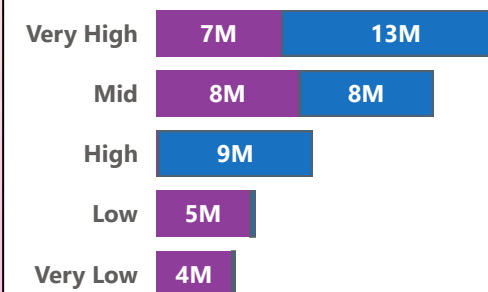
Revenue by Marital Status



Revenue by Dependent



Revenue by Income Group



Revenue by Education Level

