

Month

All

Size

L

M

S

XL

XXL

Category

All

50K

Total Quantity Sold

\$817.9K

Total Revenue

\$38.31

AOV

21K

Total Orders

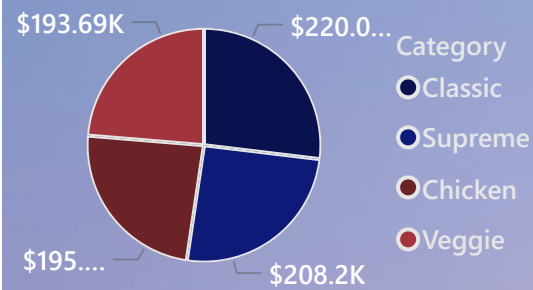
2

Avg No. of Pizzas p...


L

Most Common Pizz...


Pizza Category by Revenue




Time of the Day by Orders




Top 5 Pizzas by Revenue




Top 5 Pizzas by Quantity Sold



Top 5 Days by No. of Orders



Top 5 Hours by No. of Orders



Bottom 5 Hours by No. of Orders

