



Overall



Vehicle Type



Revenue



Cancellation



Ratings

Date

Date

01-07-2024



30-07-2024



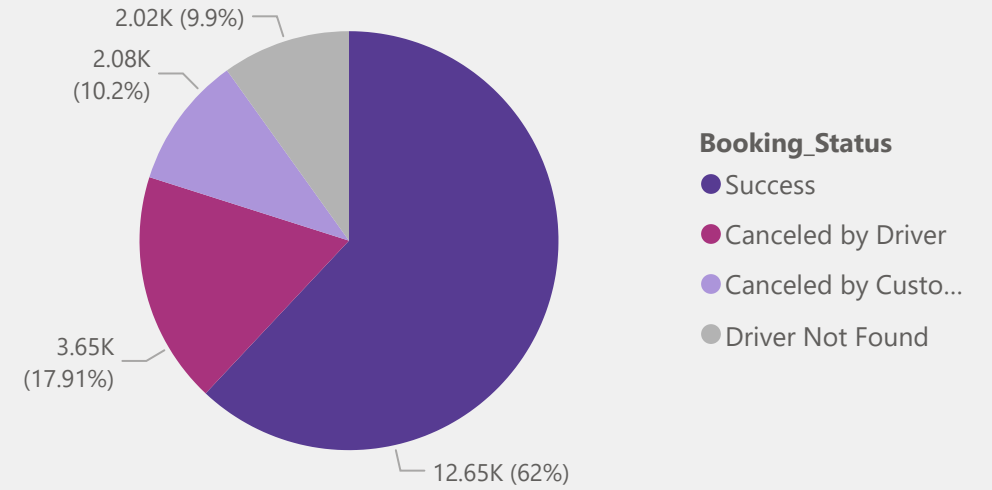
Total Bookings

20.41K

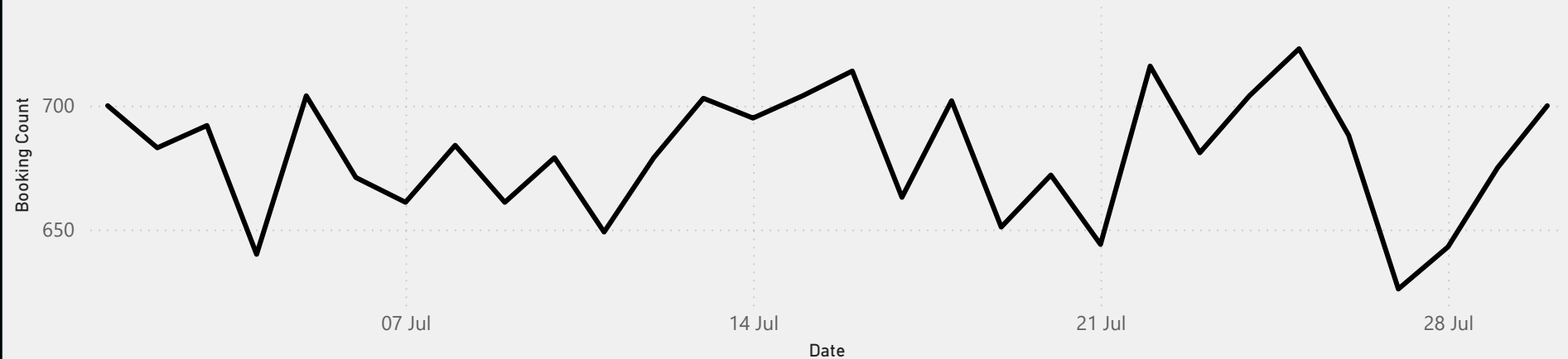
Booking Value

7M

Booking Status Breakdown



Ride Volume Over Time





Overall



Vehicle Type



Revenue



Cancellation



Ratings

Date

01-07-2024



30-07-2024



Vehicle Type	Total Booking Value	Success Booking Value	Avg. Distance Travelled	Total Distance Travelled
 Prime Sedan	2M	1M	24.28	45K
 Prime SUV	2M	962K	25.07	45K
 Prime Plus	2M	935K	24.68	41K
 Mini	2M	974K	25.02	45K
 Auto	2M	993K	10.00	18K
 Bike	2M	985K	25.70	48K
 E-Bike	2M	995K	25.16	47K



Overall



Vehicle Type



Revenue

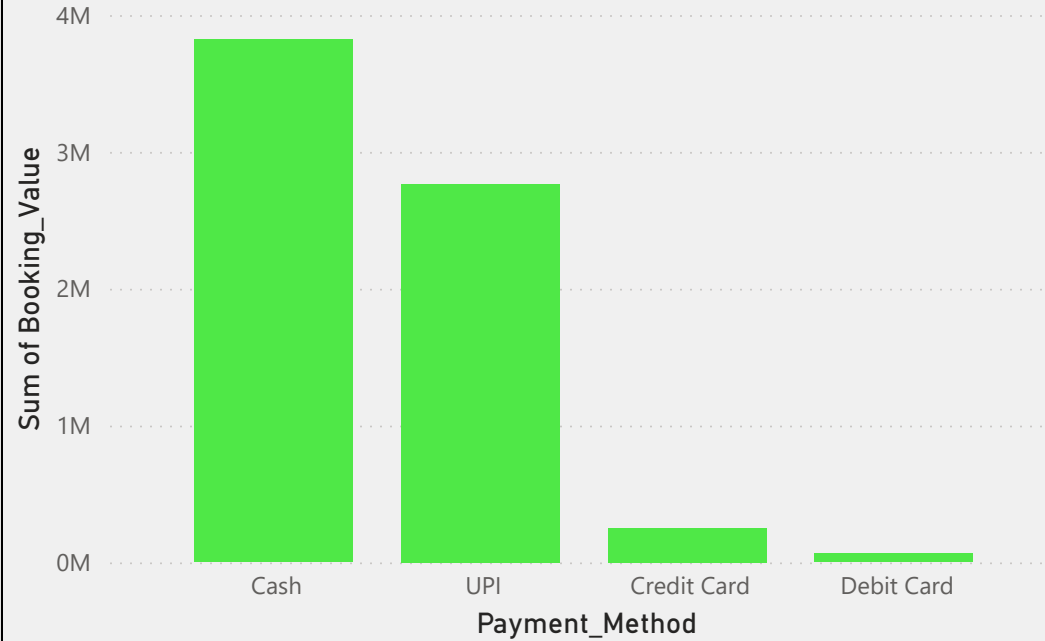


Cancellation



Ratings

Revenue by Payment Method



Date

Date

01-07-2024



30-07-2024

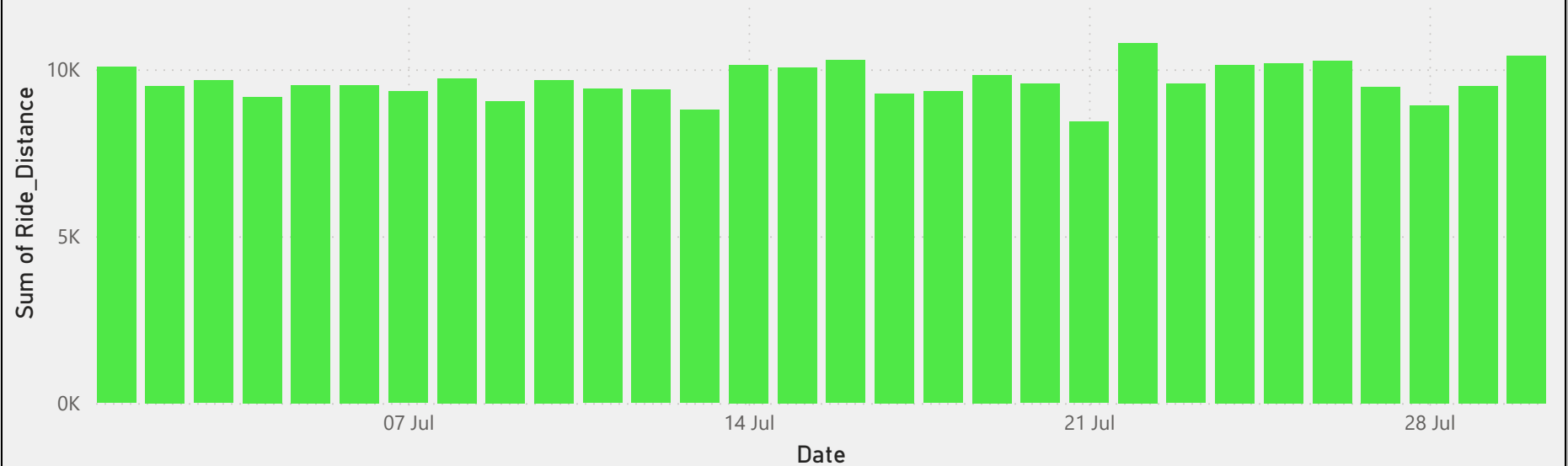


Customer_ID Sum of Booking_Value

CID185837	3313
CID307511	3242
CID353074	3269
CID749265	3429
CID836942	3757

Total 17010

Revenue by Payment Method





Overall



Vehicle Type



Revenue



Cancellation



Ratings

Date

Date

01-07-2024

30-07-2024

Total Bookings

20.41K

Success Bookings

12.65K

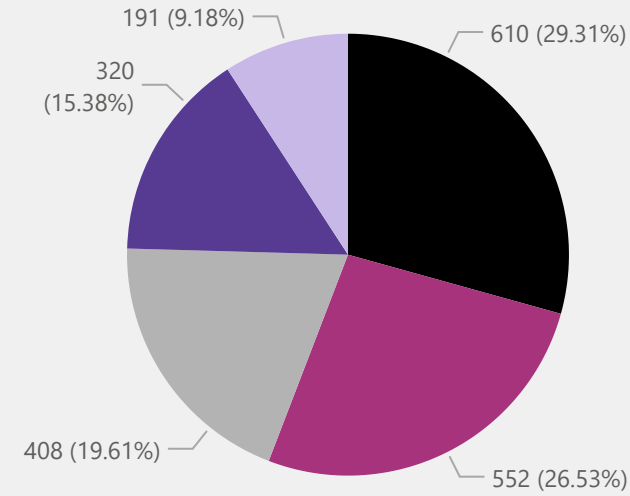
Cancelled Bookings

5735

Cancellation Rate

28.10%

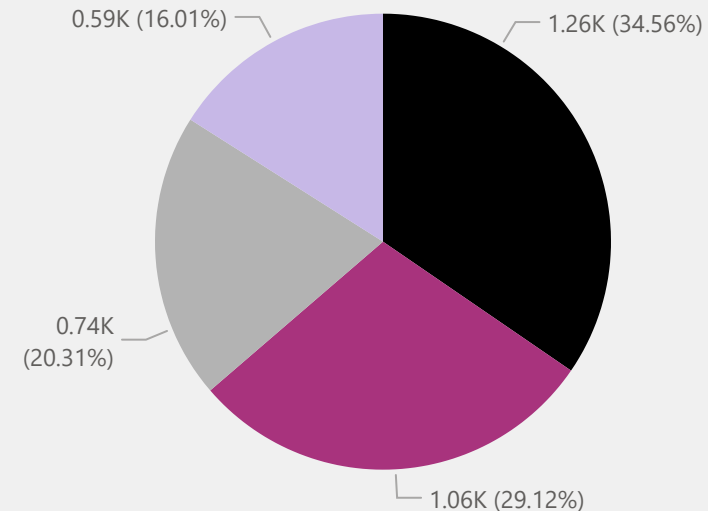
Cancel Rides by Customer



Canceled_Rides_by_Custo...

- Driver is not moving to...
- Driver asked to cancel
- Change of plans
- AC is Not working
- Wrong Address

Cancel Rides by Driver



Canceled_Rides_by_Driver

- Personal & Car related i...
- Customer related issue
- Customer was coughin...
- More than permitted p...



Overall



Vehicle Type










Revenue










Cancellation



Ratings

 Prime Sedan	 Prime SUV	 Prime Plus	 Mini	 Auto	 Bike	 E-Bike
4.00	4.00	4.01	3.99	3.99	3.99	4.00

 Prime Sedan	 Prime SUV	 Prime Plus	 Mini	 Auto	 Bike	 E-Bike
3.99	3.98	4.00	4.02	4.00	3.98	3.98