

CREDIT CARD CUSTOMER REPORT

Q4

Q3

Q2

Q1

Revenue

55M

Interest

7.84M

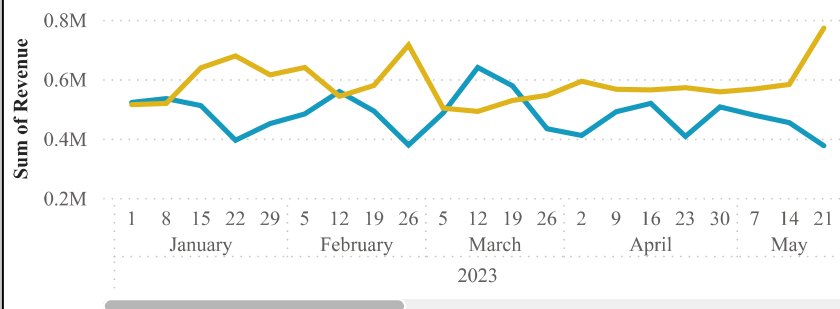
Income

576...

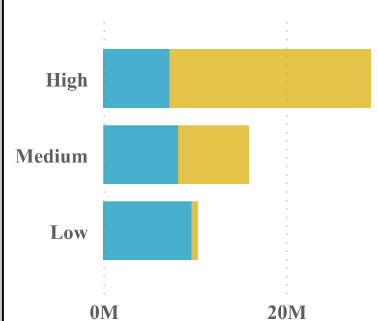
Avg
Satisfaction

3.19

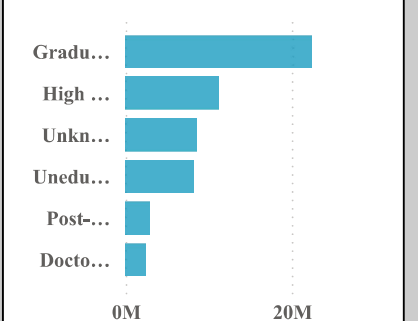
Sum of Revenue by Year, Month, Day and Gender



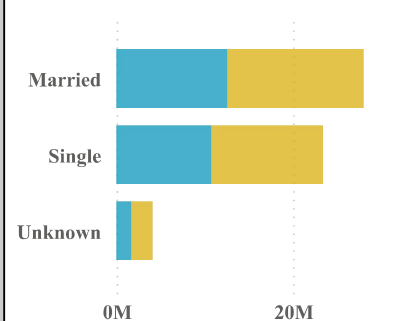
Revenue by Income Group



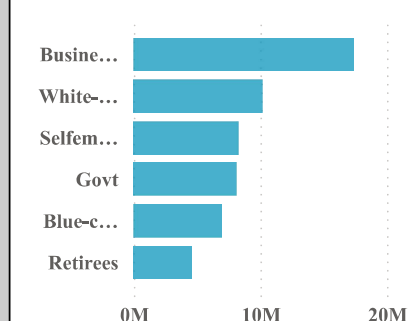
Revenue by Education



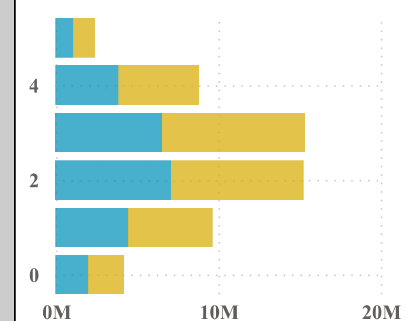
Revenue by Marital Status



Revenue by Customer Job



Revenue by Dependent



Silver

Blue

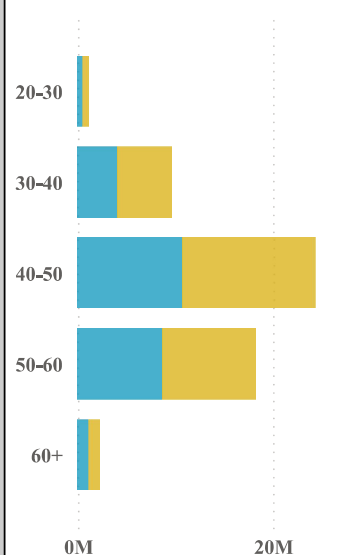
Gold

Platinum

Week_Start_Date

All

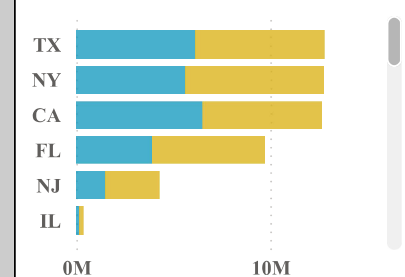
Revenue by Age Group



Sum of Revenue by Gender



Top 5 states



| Customer_Job | Sum of Revenue | Sum of Income | Sum of Interest_Earned |
|--------------|----------------|---------------|------------------------|
| Blue-collar | 6904279 | 72262158 | 9,52,800.57 |
| Businessman | 17387832 | 186959919 | 25,39,390.31 |
| Govt | 8111701 | 88773989 | 11,60,016.37 |
| Retirees | 4535184 | 48675030 | 6,30,359.24 |
| Selfemployed | 8261758 | 75313288 | 11,19,741.81 |
| White-collar | 10114656 | 103930055 | 14,41,073.93 |
| Total | 55315410 | 575914439 | 78,43,382.23 |