

India's Last Min App

Sales & Performance Dashboard

All



24M

C.E.S

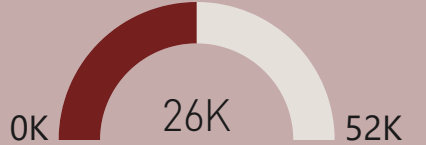
8.69

Average Delivery Time

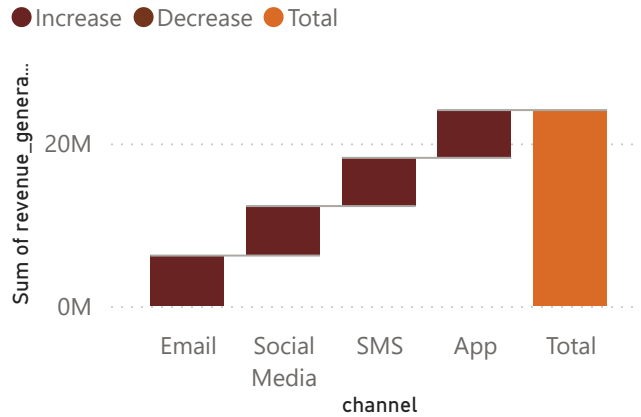
0.92K

AOV

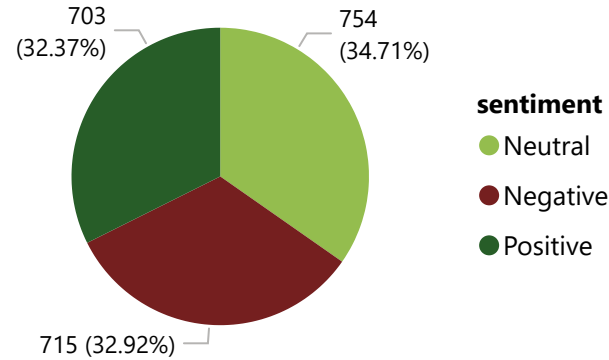
Total Revenue



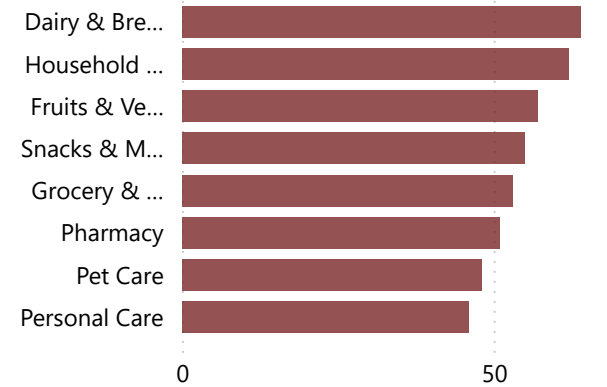
Revenue-generated by channel



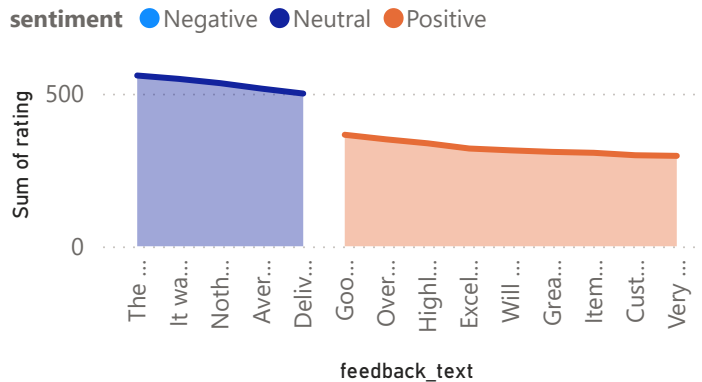
Customer Feedback



Total Quantity Sold by category



Sum of rating and sentiment



Campaigns and revenue generated

campaign_name	target_audience	Sum of revenue
Weekend Special	All	
Weekend Special	New Users	
Weekend Special	Premium	
Referral Program	All	
Referral Program	New Users	
Referral Program	Premium	
New User Discount	All	
Total		2,4

Average Delivery Time & Distance

