

SUM BY SUB CATEGORY

Chairs	<div></div>	46K
Binders	<div></div>	43K
Phones	<div></div>	43K

SUPER STORE SALES DASHBOARD

Region



QUANTITY

5239

SHIP DAYS

4

SALES

341.01K

PROFIT

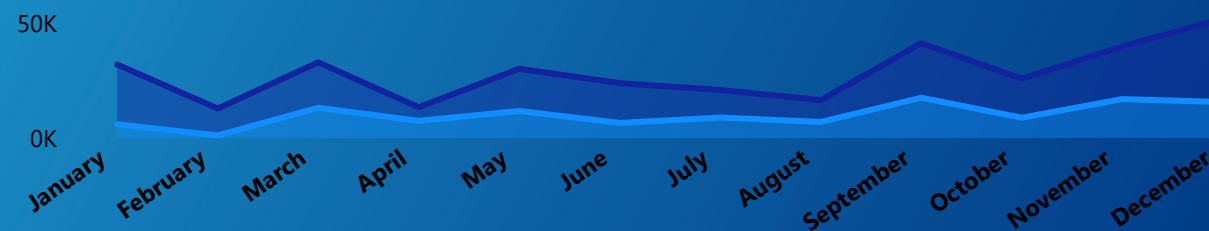
27.45K

SUM BY CATEGORY

Office ...	<div></div>	0.15M
Furniture	<div></div>	0.11M
Techno...	<div></div>	0.09M

MONTHLY SALES BY YoY

Year ● 2019 ● 2020



Sum of Sales by Payment Mode




SALES BY SHIP MODE

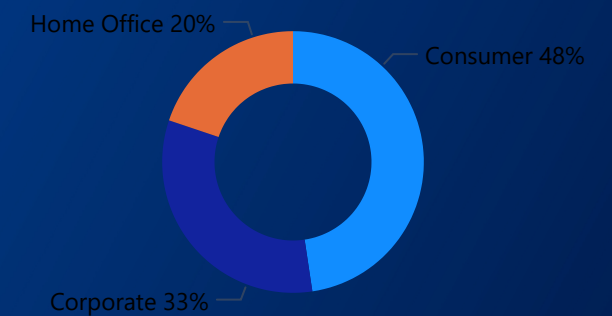
Standa...	<div></div>	0.21M
Second...	<div></div>	0.07M
First Cl...	<div></div>	0.04M
Same ...	<div></div>	0.02M

MONTHLY PROFIT BY YoY

Year ● 2019 ● 2020



Sum of Sales by Segment



SUPER SALES FORECAST

Sum of Sales by Order Date

