

# Sales Dashboard | 2023

2023 vs. 2022 ● Highest Month ● Lowest Month

Total Sales

**\$733K**

▲ 20.4% vs. PY



Total Profit

**\$93K**

▲ 12.5% vs. PY



Total Quantity

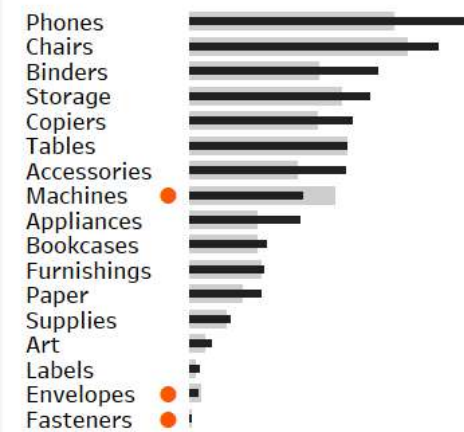
**\$12K**

▲ 26.8% vs. PY

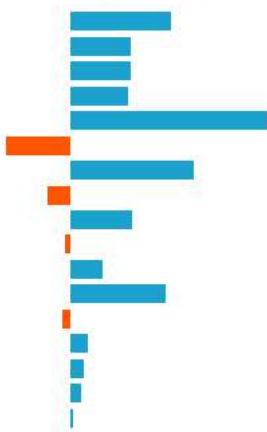


## Sales & Profit By Subcategory

2023 Sales vs. 2022 Sales

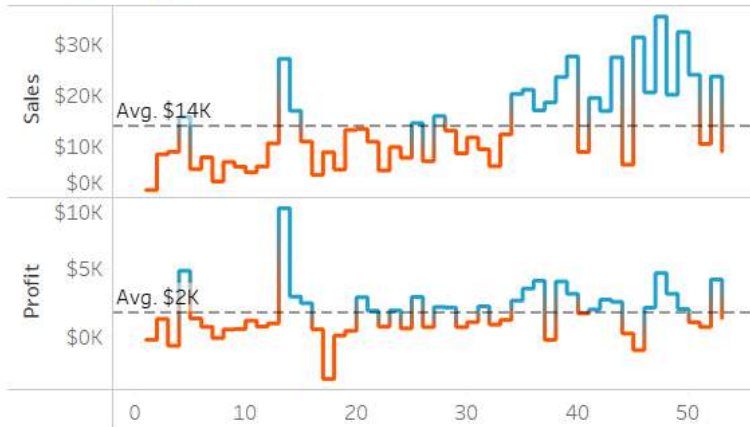


2023 ● Profit ● Loss



## Sales & Profit Trends over Time

2023 ● Above ● Below

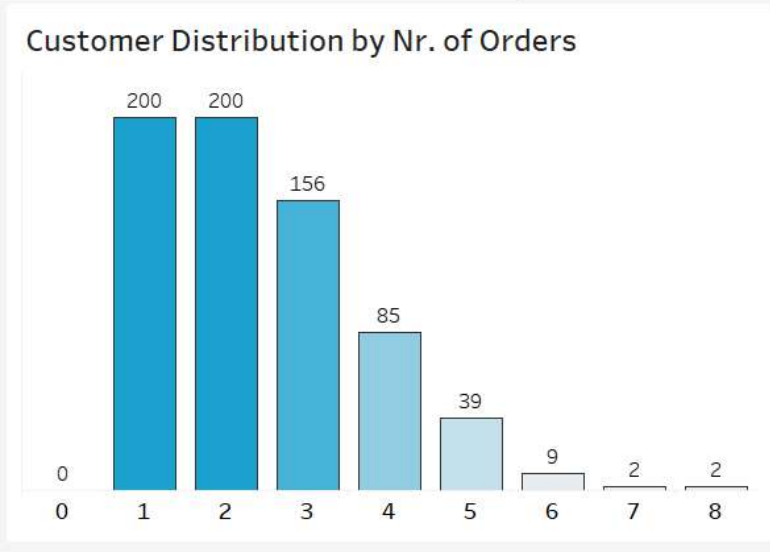
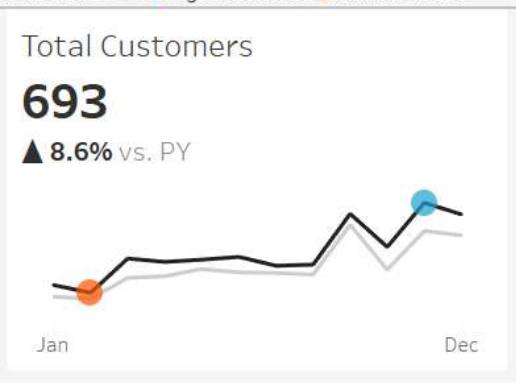




# Customer Dashboard | 2023



2023 vs. 2022 ● Highest Month ● Lowest Month



### Top 10 Customers by Profit

Rank	Customers	Last Order	2023 Profit	2023 Sales	Order..
#1	Raymond Buch	25-09-2023	\$6,781	\$14,203	3
#2	Hunter Lopez	17-11-2023	\$5,046	\$10,523	2
#3	Tom Ashbrook	22-10-2023	\$4,599	\$13,723	2
#4	Andy Reiter	24-12-2023	\$2,608	\$5,821	2
#5	Jane Waco	18-11-2023	\$1,953	\$5,385	4
#6	Helen Wasserm..	04-09-2023	\$1,947	\$8,166	5
#7	Brian Moss	27-11-2023	\$1,938	\$5,683	5
#8	Alan Dominguez	01-12-2023	\$1,867	\$5,434	4
#9	Jim Epp	12-11-2023	\$1,704	\$4,074	4
#10	Steven Roelle	17-06-2023	\$1,676	\$3,506	1