

# Summary

Archive\_Date

31-01-2018

31-03-2021

Case\_Type

All

Speciality\_Name

All

709K

Latest Month Wait List

640K

PY Latest Month Wait List

Average

Median

11.748... (10.62...)

1... (...)

80.210... (72.4...)

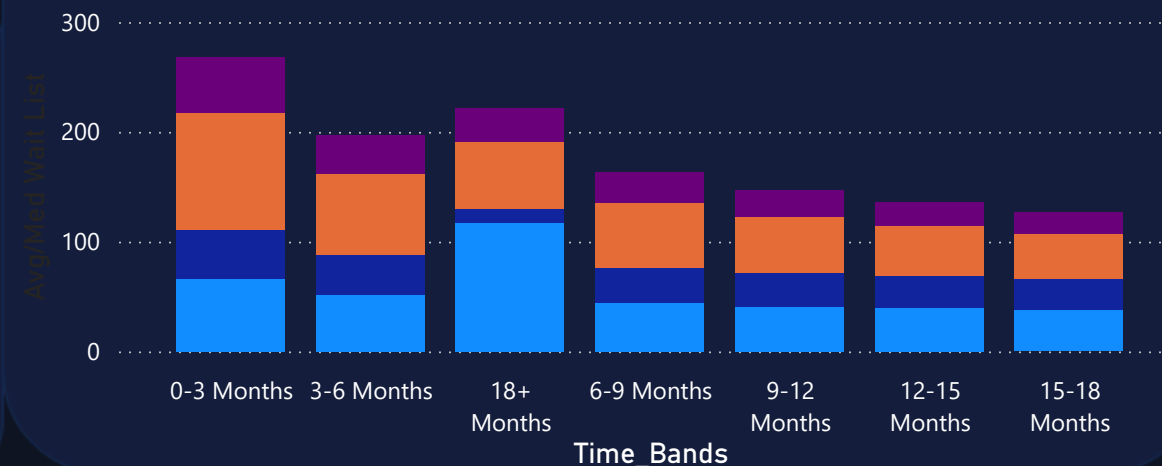
Case\_Type

Outpatient

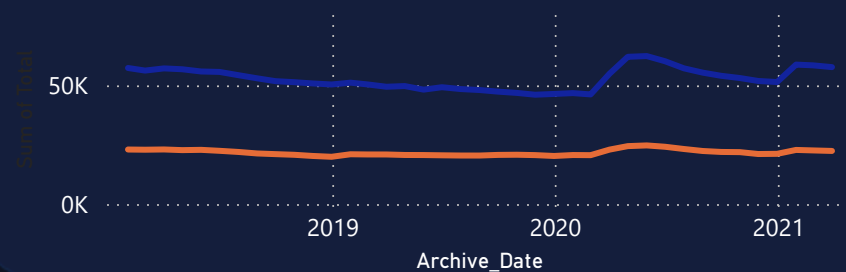
Day Case

Inpatient

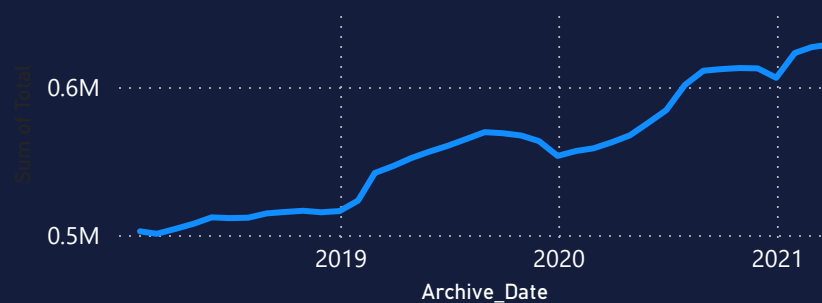
Age\_Profile 0-15 0-15 16-64 65+



Case\_Type Day Case Inpatient



Case\_Type Outpatient



Paediatric Respiratory Medici...

36.19

Avg/Med Wait List

Ophthalmology

36.02

Avg/Med Wait List

Paed Orthopaedic

34.58

Avg/Med Wait List

Pain Relief

26.53

Avg/Med Wait List

Cardiology

22.77

Avg/Med Wait List

Orthopaedics

22.30

# Detailed Chart

Archive\_Date

31-01-2018

31-03-2021

Case\_Type

All

Speciality\_Name

All

Age\_Profile

All

Time\_Bands

All

Archive_Date	Day Case	Inpatient	Outpatient	Total
31 January 2018	57267	22937	502482	582686
	57267	22937		80204
Anaesthetics			1949	1949
Breast Surgery			2913	2913
Cardiology			19368	19368
Cardio-Thoracic Surgery			171	171
Chemical Pathology			68	68
Child/Adolescent Psychiatry			87	87
Clinical (Medical) Genetics			2027	2027
Clinical Immunology			1419	1419
Clinical Neurophysiology			1021	1021
Clinical Pharmacology			25	25
Dental Surgery			191	191
Dermatology			40121	40121
Developmental Paediatrics			467	467
Diabetes Mellitus			1212	1212
Endocrinology			9339	9339
Gastro-Enterology			10346	10346
Gastro-Intestinal Surgery			125	125
General Medicine			20445	20445
General Surgery			31424	31424
Geriatric Medicine			2226	2226
Gynaecology			26705	26705
Haematology			5643	5643
Hepato-Biliary Surgery			131	131
Immunology			421	421
Infectious Diseases			468	468
Maxillo-Facial			4854	4854
Metabolic Medicine			145	145
Neonatology			32	32
Nephrology			2662	2662
Total	2059882	845348	21735739	24640969