

The MEANS Procedure

<i>Variable</i>	<i>Label</i>	<i>Minimum</i>	<i>Mean</i>	<i>Median</i>	<i>Maximum</i>
age		19.0000000	27.0808081	27.0000000	33.0000000
height_ft	Height (ft.)	5.4792700	5.7917935	5.7417500	6.0698500
weight_lbs	Weight (lbs.)	168.0210000	192.1051682	192.0334500	224.9100000

The MEANS Procedure

<i>Variable</i>	<i>Label</i>	<i>Minimum</i>	<i>Mean</i>	<i>Median</i>	<i>Maximum</i>
age		18.0000000	27.7368421	28.0000000	34.0000000
height_ft	Height (ft.)	4.9871200	5.4193561	5.4136500	5.7417500
weight_lbs	Weight (lbs.)	124.0312500	144.7621269	145.5300000	173.0263500

<i>Country of Origin</i>	<i>Best Games Finish</i>
United States	1
Iceland	3
Australia	7
Switzerland	8
Canada	16
Sweden	17
Germany	18
United Kingdo	19
Denmark	20
France	21
Latvia	31
Finland	37
Hungary	48
Argentina	50
New Zealand	53
Russian Feder	56
Greece	60
Poland	94

<i>Country of Origin</i>	<i>Best Games Finish</i>
Australia	1
Norway	2
New Zealand	3
Iceland	4
United States	5
Canada	13
Italy	14
Ireland	21
Slovakia	22
Sweden	29
France	34
Belgium	46
Cyprus	48
Finland	57
Austria	71
Denmark	74
Poland	77
Spain	78

Open Overall Rank	Competitor	Country of Origin	Age (years)	Height (ft.)	Weight (lbs.)
1	Mathew Fraser	United States	29	5.58	195.03
2	Björgvin Karl Guðmundsson	Iceland	26	5.84	185.02
3	Jacob Heppner	United States	29	5.68	192.03
4	Lefteris Theofanidis	Greece	29	5.61	178.61
5	Jean-Simon Roy-Lemaire	Canada	25	5.77	195.03
6	Cole Sager	United States	28	5.84	202.04
7	Uldis Upenieks	Latvia	21	5.71	185.22
8	George Sterner	United States	20	5.74	185.02
9	Samuel Cournoyer	Canada	23	5.91	195.03
10	Richard Froning Jr.	United States	31	5.74	198.03

Open Overall Rank	Competitor	Country of Origin	Age (years)	Height (ft.)	Weight (lbs.)
1	Ragnheiður Sara Sigmundsdottir	Iceland	26	5.68	152.15
2	Annie Thorisdottir	Iceland	29	5.58	152.03
3	Kristin Holte	Norway	33	5.32	130.10
4	Jamie Greene	New Zealand	28	5.35	135.01
5	Dani Speegle	United States	25	5.51	168.02
6	Brooke Wells	United States	24	5.51	150.03
6	Tia-Clair Toomey	Australia	25	5.35	127.89
8	Karissa Pearce	United States	30	5.25	139.03
9	Amanda Barnhart	United States	27	5.58	155.03
10	Carol-Ann Reason-Thibault	Canada	31	5.41	145.02

Open Performance of Top 10 Male Games Finishers
Does a good open performance predict a good games finish?

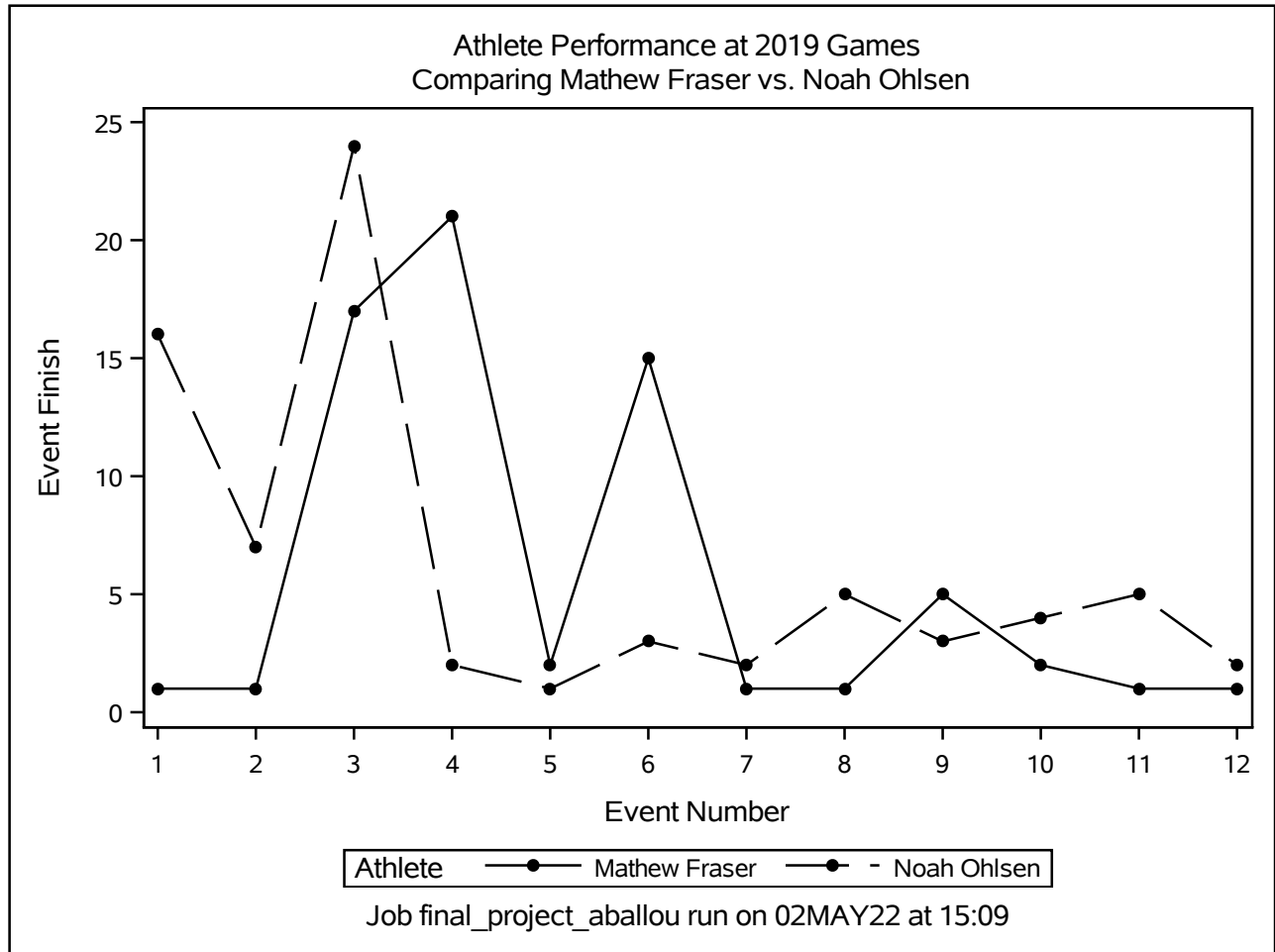
7

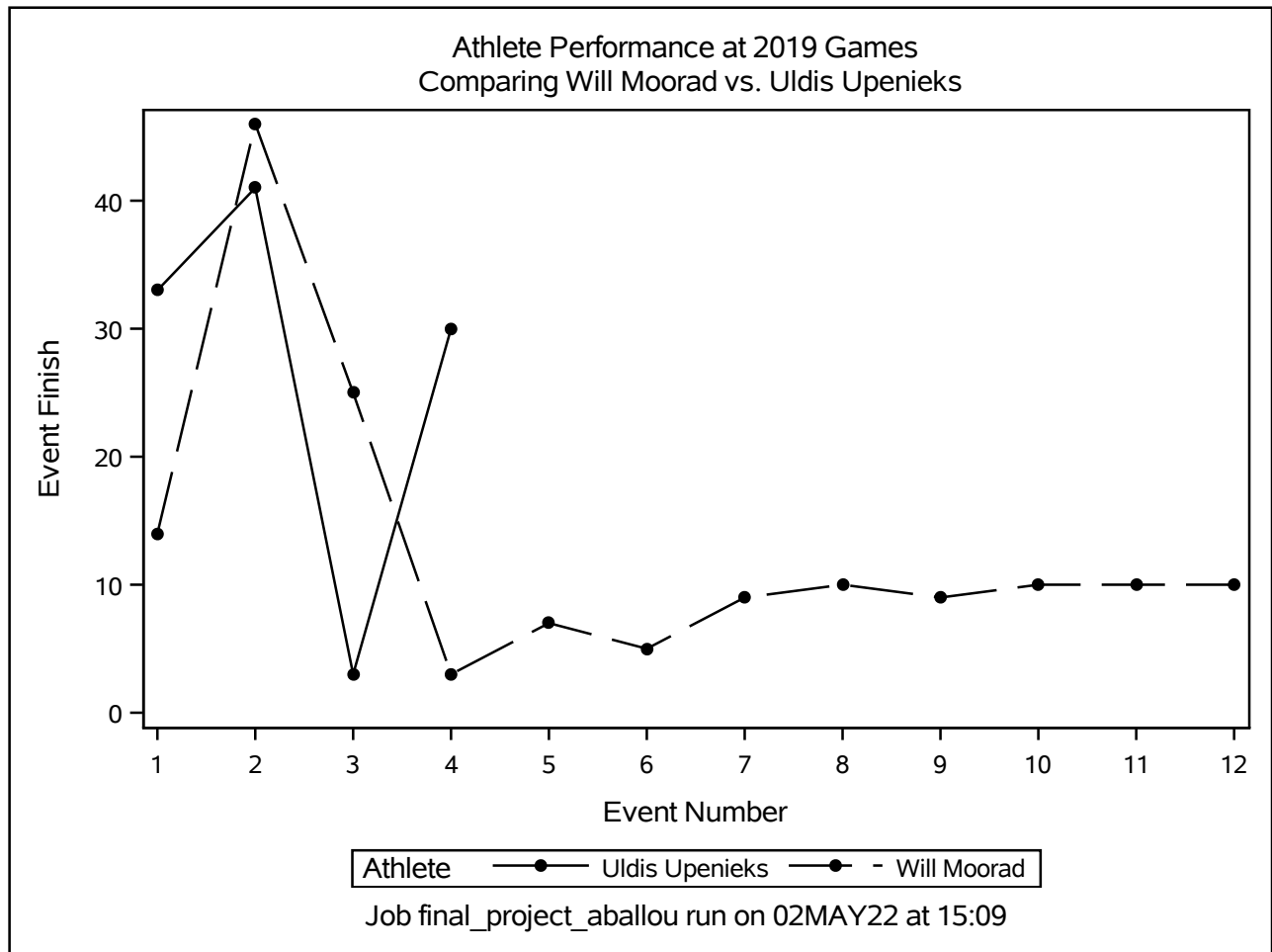
Competitor	Open Overall Rank	Games Statistics	
		Games Finish	Mean Event Finish
Mathew Fraser	1	1	5.7
Noah Ohlsen	60	2	6.2
Björgvin Karl Guðmundsson	2	3	8.3
Scott Panchik	11	4	8.7
Jacob Heppner	3	6	9.4
Matt Mcleod	64	7	12.6
Adrian Mundwiler	54	8	10.7
Saxon Panchik	32	9	12.3
Will Moorad	78	10	13.2

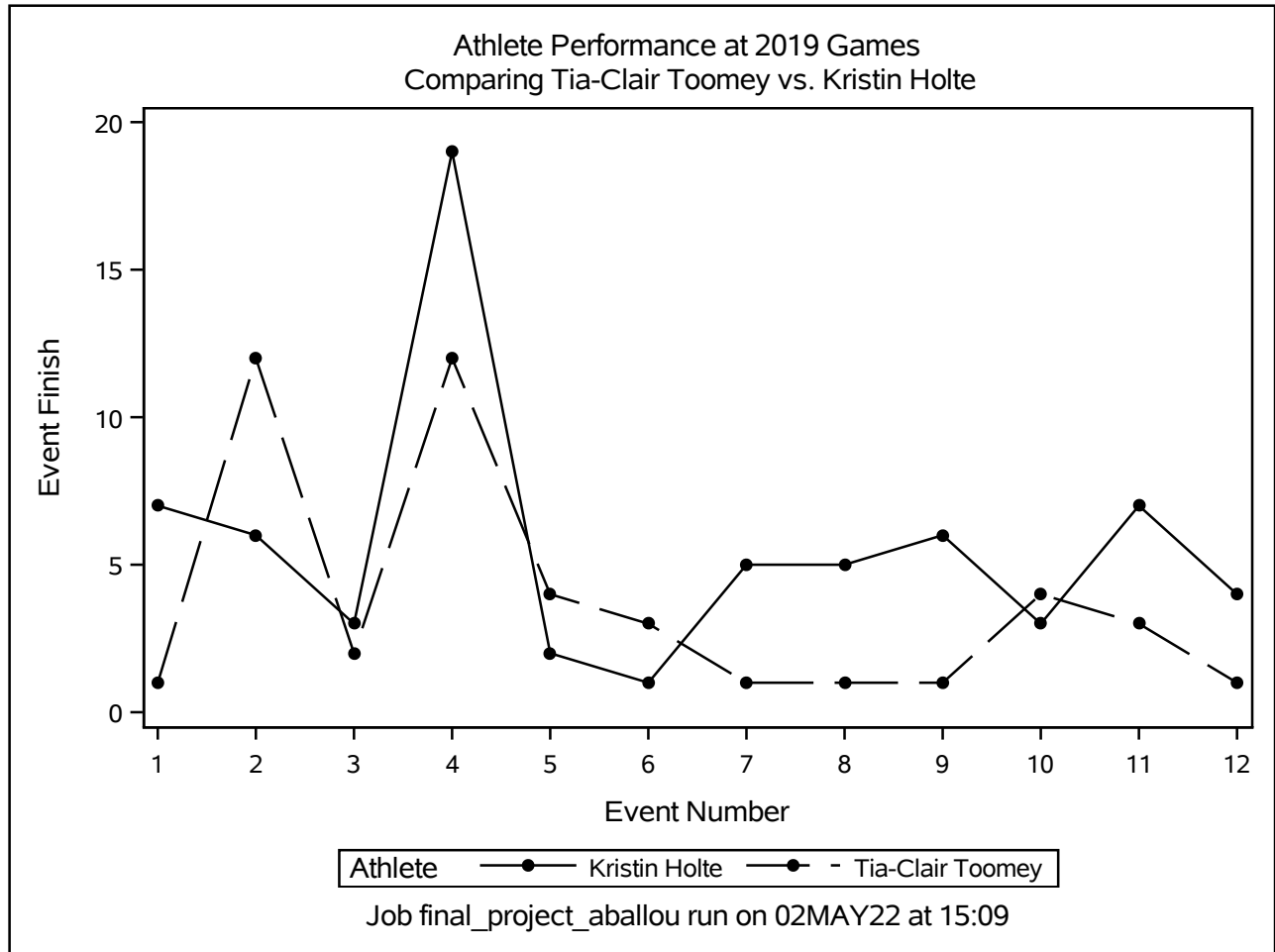
Open Performance of Top 10 Female Games Finishers
Does a good open performance predict a good games finish?

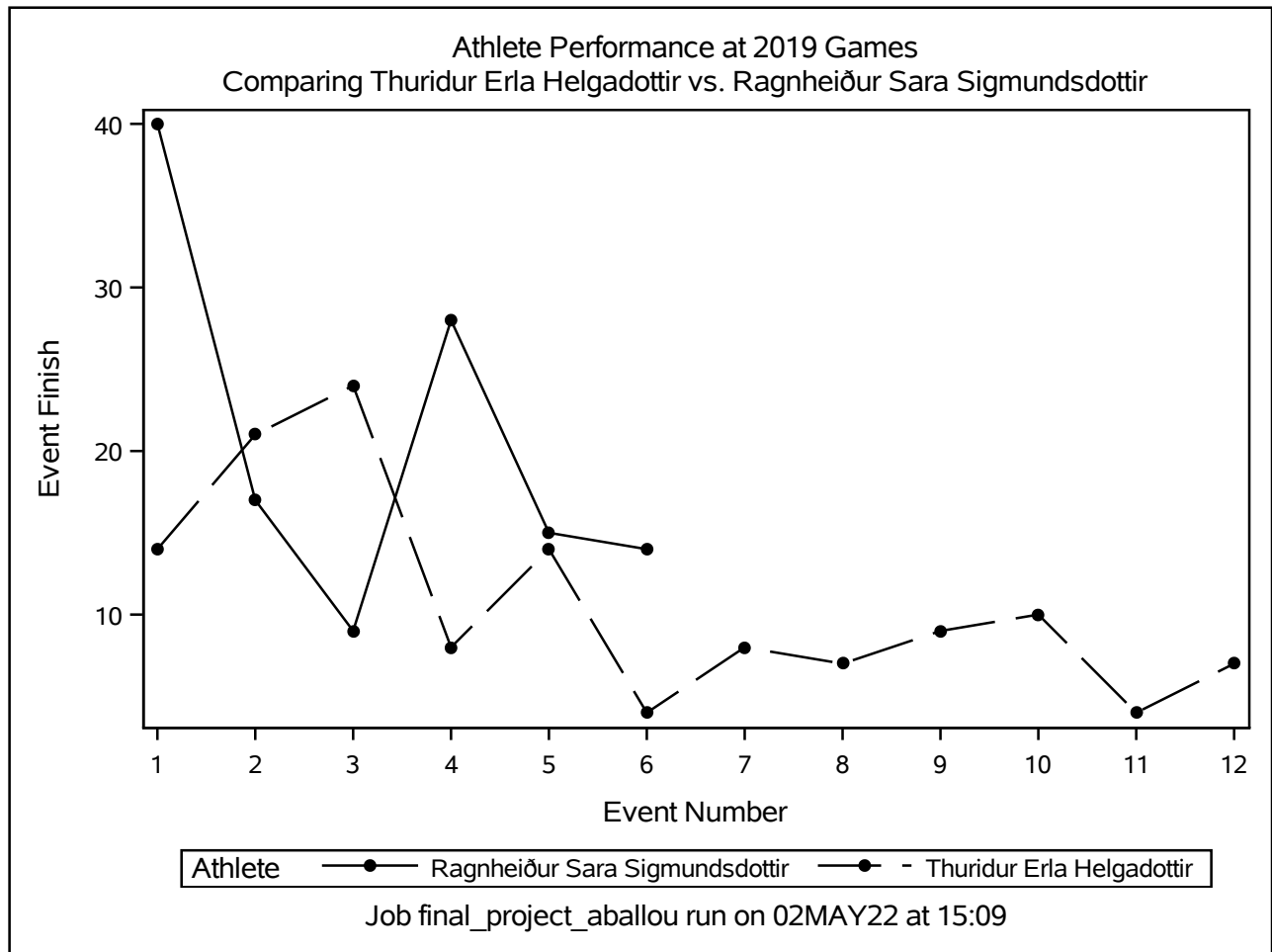
8

Competitor	Open Overall Rank	<i>Games Statistics</i>	
		Games Finish	Mean Event Finish
Tia-Clair Toomey	6	1	3.8
Kristin Holte	3	2	5.7
Jamie Greene	4	3	7.4
Katrin Tanja Davidsdottir	13	4	9.0
Karissa Pearce	8	5	7.7
Haley Adams	32	6	9.3
Amanda Barnhart	9	7	9.3
Thuridur Erla Helgadóttir	36	10	10.8









Event No.	Event Name	Type of Event	No. Athletes Cut After Event
1	First Cut	Mixed	45
2	Second Cut	Cardiovascular	15
3	Ruck	Cardiovascular	10
4	Sprint Couplet	Mixed	10
5	Mary	Strength	10
6	Sprint Course	Cardiovascular	10
7	Sprint Triplet	Strength	0
8	Clean	Strength	0
9	Swim Paddle	Cardiovascular	0
10	Ringer 1	Cardiovascular	0
11	Ringer 2	Mixed	0
12	The Standard	Strength	0

The FREQ Procedure

Frequency Percent	Table of first_half by event_type				
	event_type				
	first_half	Cardiovascular	Mixed	Strength	Total
	0	2 16.67	1 8.33	3 25.00	6 50.00
	1	3 25.00	2 16.67	1 8.33	6 50.00
	Total	5 41.67	3 25.00	4 33.33	12 100.00