

# SUPERSTORE DATA ANALYSIS AND VISUALIZATION

1.47M

Sum of Profit

178K

Sum of Quantity

12.64M

Sum of Sales

7.33K

Sum of Discount

Quarter

Qtr 1

Qtr 2

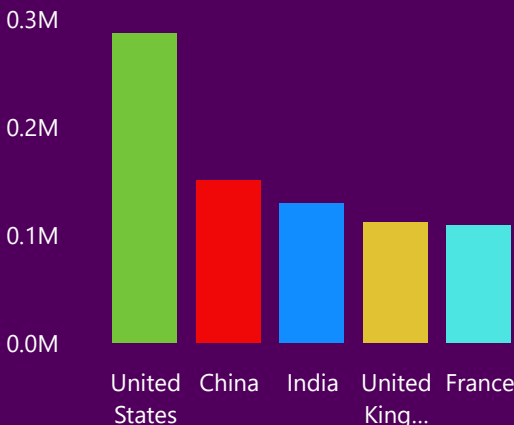
Qtr 3

Qtr 4

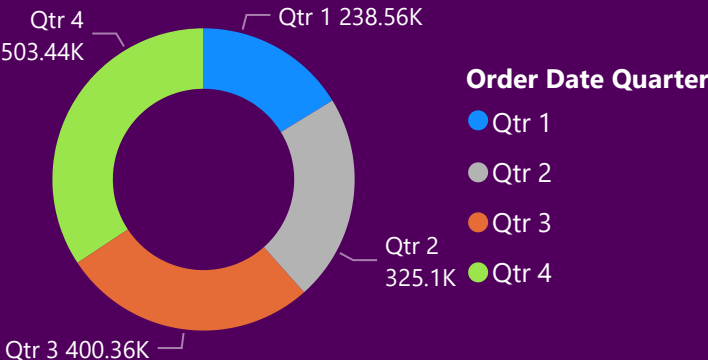
Product Name

All

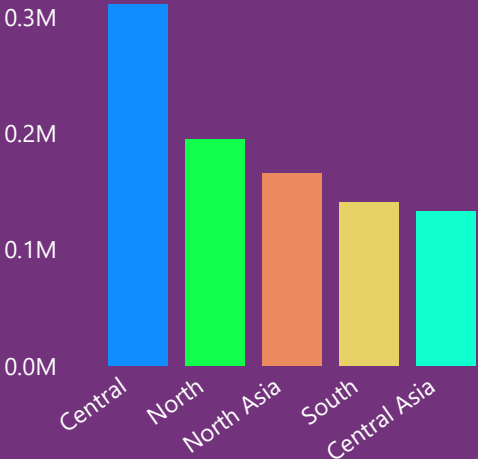
Sum of Profit by Country



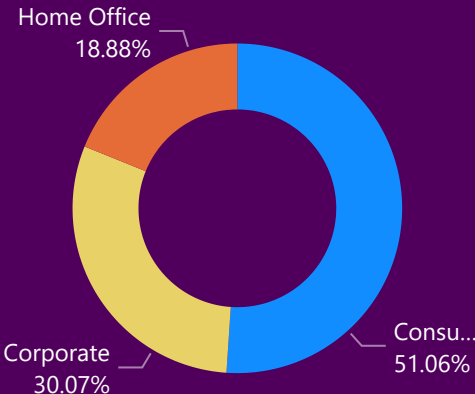
Sum of Profit by Quarter



Sum of Profit by Region



Sum of Profit by Segment



Sum of Sales by State



Product Category by State or Province and Customer Segment

