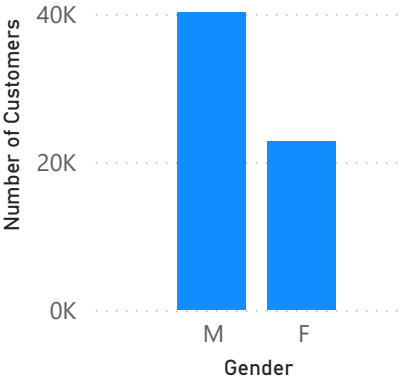


Customer Retention and Behaviour Analysis

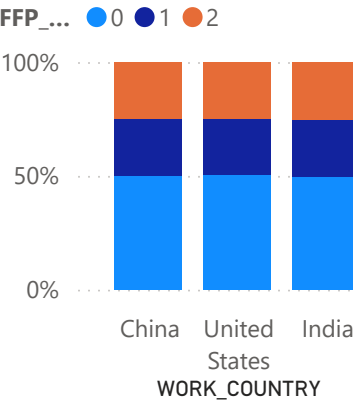
Total Customers	Total Average Points
63.01K	212.94K

WORK_COUNTRY	WORK_CITY	WORK_PROVINCE
All	All	All

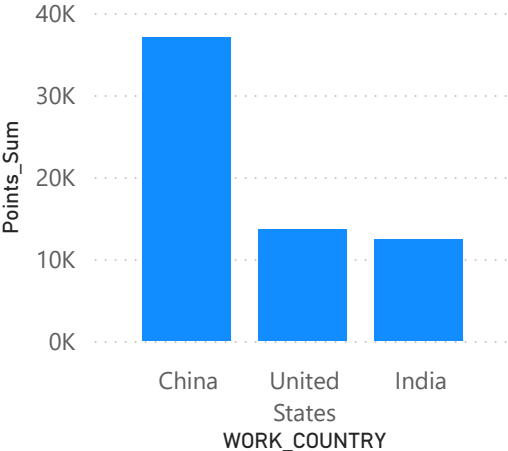
Customer Count by Gender



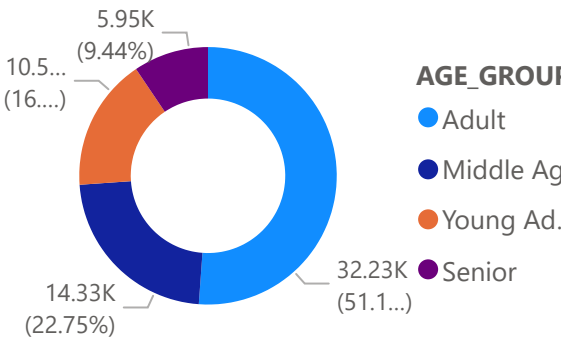
FFP Tier Distribution by Country



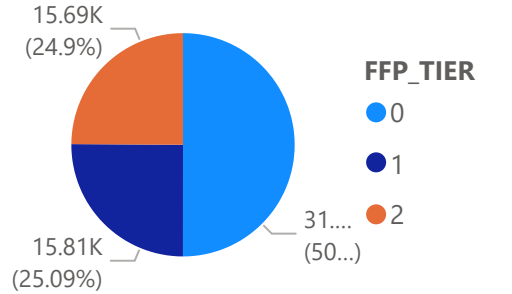
Average Points per Country



Age Group Composition of Customers

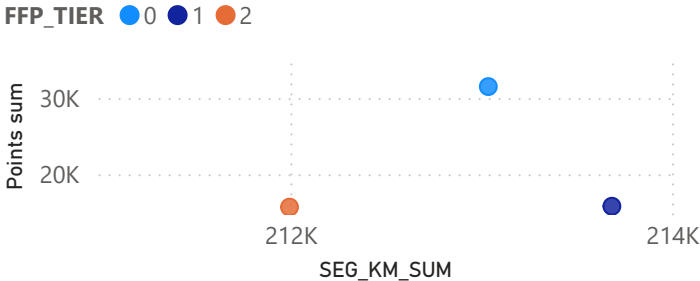
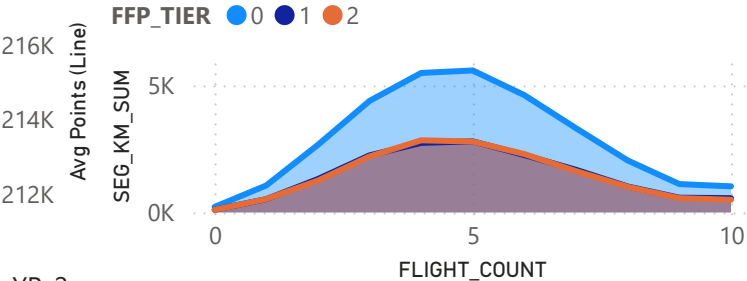
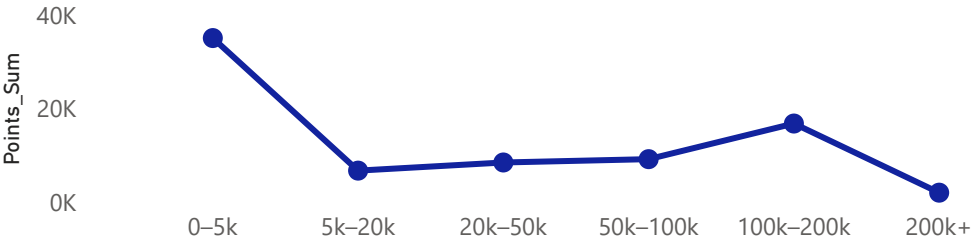


Customer Distribution by FFP Tier



Pairwise Relationship Overview

Average Points by Distance Range



Column1	avg_discount	BP_SUM	Point_NotFlight	Points_Sum	SUM_YR_1	SUM_YR_2
avg_discount	1.00	0.00	0.00	0.00	0.00	0.00
BP_SUM	0.00	1.00	-0.01	0.00	0.00	0.00
Point_NotFlight	0.00	-0.01	1.00	0.00	0.00	0.01
Points_Sum	0.00	0.00	0.00	1.00	0.00	0.00
SUM_YR_1	0.00	0.00	0.00	0.00	1.00	-0.01
SUM_YR_2	0.00	0.00	0.01	0.00	-0.01	1.00

