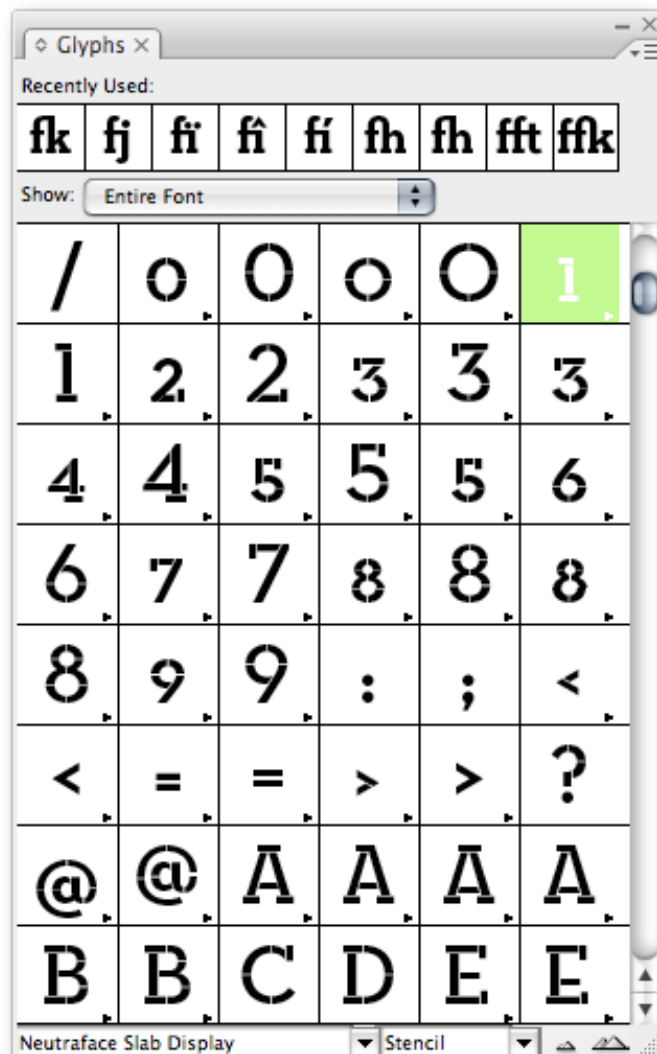
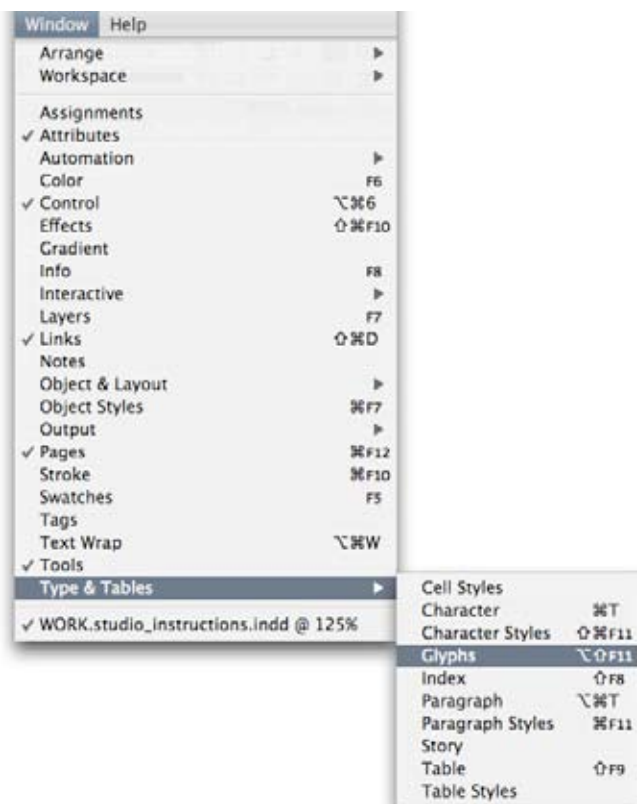


GLYPHS PALETTE

INSERTING GLYPHS IN NEUTRAFACE SLAB

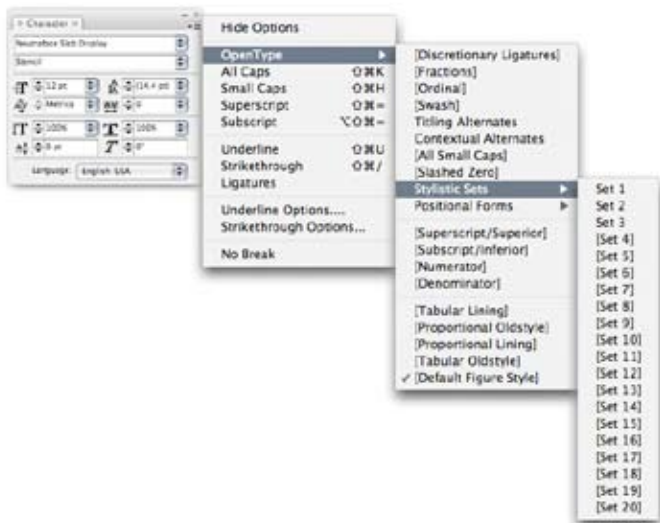
You can access all characters (including a wide range of alternate characters) through Illustrator's and InDesign's Glyphs window. Clicking on any character which has an arrow will display the available alternates.



DISPLAY ALTERNATES

ACCESSING ALTS THROUGH STYLISTIC SETS

Neutraface Slab contains several stylistic alternate characters useful when a purely geometric setting is desired. The locations of these characters are detailed in the chart to the left. The third "Q" is the only character that is not part of a stylistic set.

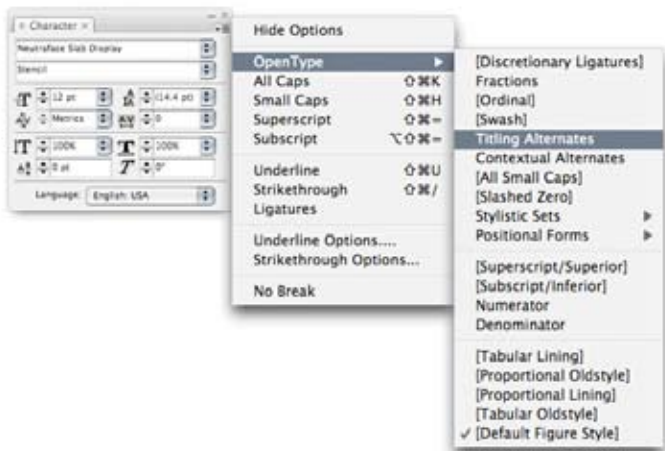


G	G	
STANDARD	STYLISTIC SETS 1	
A	A	
STANDARD	STYLISTIC SET 3	
K	K	
STANDARD	STYLISTIC SET 1	
M	M	
STANDARD	STYLISTIC SET 1	
Q	Q	Q
STANDARD	STYLISTIC SET 1	TITLING ALTS
W	W	
STANDARD	STYLISTIC SETS 1	
a	ɑ	
STANDARD	STYLISTIC SETS 1	
g	g	
STANDARD	STYLISTIC SETS 2	
k	k	
STANDARD	GLYPHS PALETTE	

DISPLAY ALTERNATES

ACCESSING ALTS THROUGH TITLING ALTS

Neutraface Slab contains several titling alternate characters that give the feel of the original Neutraface- with it's low crossbards. The locations of these characters are detailed in the chart to the right.

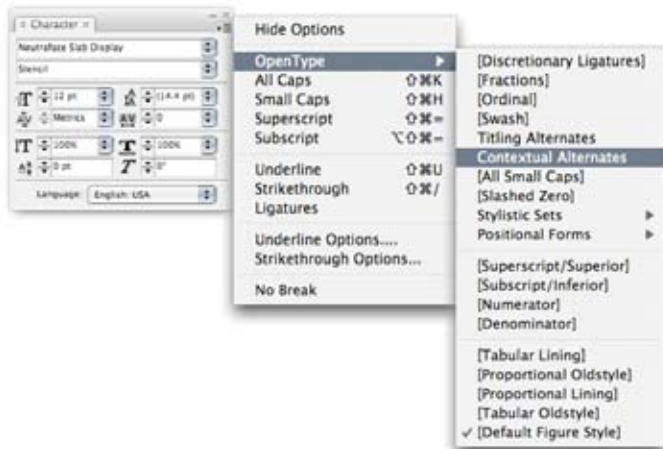


<div>A</div> <div>STANDARD</div>	<div>A</div> <div>TITLING ALTS</div>	
<div>B</div> <div>STANDARD</div>	<div>B</div> <div>TITLING ALTS</div>	
<div>G</div> <div>STANDARD</div>	<div>G</div> <div>TITLING ALTS</div>	<div>G</div> <div>GLYPHS PALETTE</div>
<div>H</div> <div>STANDARD</div>	<div>H</div> <div>TITLING ALTS</div>	
<div>R</div> <div>STANDARD</div>	<div>R</div> <div>TITLING ALTS</div>	
<div>Y</div> <div>STANDARD</div>	<div>Y</div> <div>TITLING ALTS</div>	
<div>t</div> <div>STANDARD</div>	<div>t</div> <div>TITLING ALTS</div>	

DISPLAY ALTERNATES

CONTEXTUAL ALTS (ON BY DEFAULT)

This feature should be on by default. It substitutes a full height figure when preceded by cap (or other full height numeral) and substitutes a wider space when space is preceded and followed by a capital.



A B C D E 1 2 3 4 5

CONTEXTUAL ALTS ON

A B C D E 1 2 3 4 5

CONTEXTUAL ALTS OFF

DISPLAY FIGURES

MIDCAP FIGURES VS. LINING NUMERALS

Because of the low x-height of the Neutraface No. 2 Display lowercase, the fonts contain two different figure styles. Midcap numerals are the standard style since these work best with the lowercase (1). However in all uppercase settings, lining numerals should be used (2). Currency symbols and various other marks have been designed to harmonize with these figure types.

Circa 1984

LOWERCASE WITH MIDCAP FIGURES (DEFAULT)

CIRCA 1984

ALL CAPS WITH MIDCAP FIGURES

CIRCA 1984

ALL CAPS WITH LINING FIGURES (PROPORTIONAL LINING ON)

DISPLAY LIGATURES

waffles

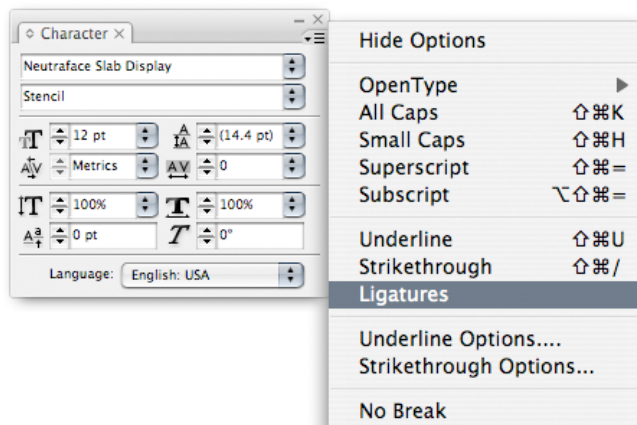
LIGATURES ON

waffles

LIGATURES OFF

ACCESSING LIGATURES IN SLAB DISPLAY

The ligatures feature substitutes specially-drawn letter combinations that combine two, three or even four characters to create smoother transitions.



TEXT FRACTIONS

3/16 cup cocoa powder

2/4 cup sugar

1/2 tablespoon cinnamon

FRACTIONS OFF

3/16 cup cocoa powder

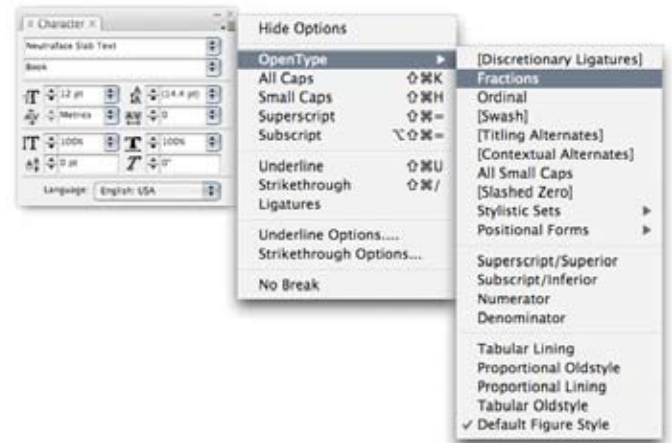
2/4 cup sugar

1/2 tablespoon cinnamon

FRACTIONS ON

ACCESSING FRACTIONS IN SLAB TEXT

Smarten up sale signs and recipes by using the Fractions feature in any text weight. Select the text that defines the fraction, then apply Fractions under the OpenType menu.



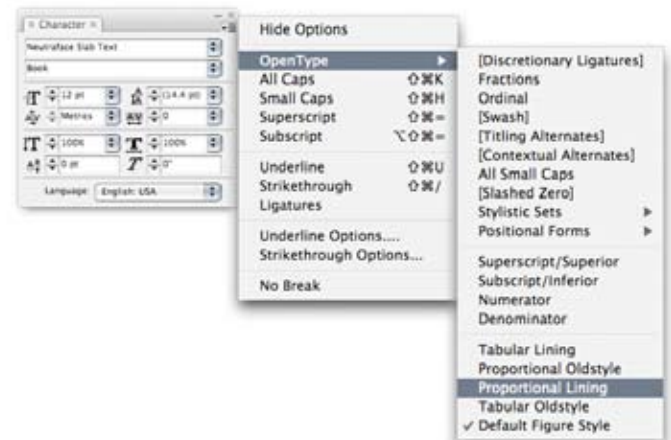
TEXT FIGURES

LINING FIGURES 1968 WORK WITH ALL CAPS
PROPORTIONAL LINING ON

LINING FIGURES 1968 WORK WITH ALL CAPS
PROPORTIONAL LINING OFF (DEFAULT TO TEXT FIGURES)

LINING FIGURES IN NEUTRAFACE SLAB TEXT

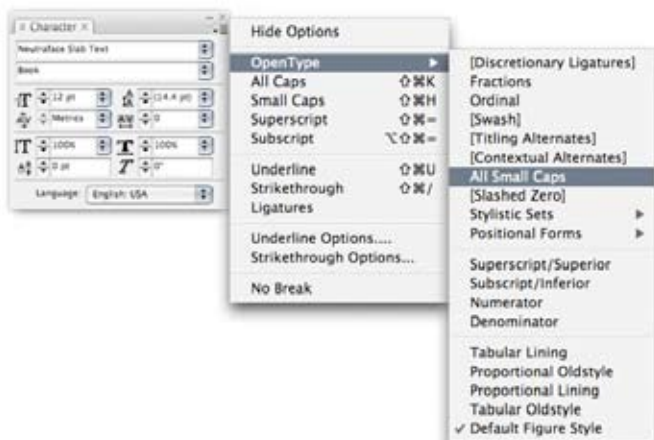
Text figures (1234567890) are designed to harmonize with the ascent and descent of the lowercase characters. This is on by default. However, when you want to set a sentence with numerals in it in all caps, the text figures don't jive too well. This is why the *Proportional Lining* feature exists in OpenType applications. Just select, "Proportional Lining" from the menu and your numerals will share the same x-height as the caps.



SMALL CAPS FIGURES IN NEUTRAFACE SLAB

Small Caps figures are meant to work with small caps. Simply select "All Small Caps" from the OpenType menu. Make sure "Default Figure Style" is selected.

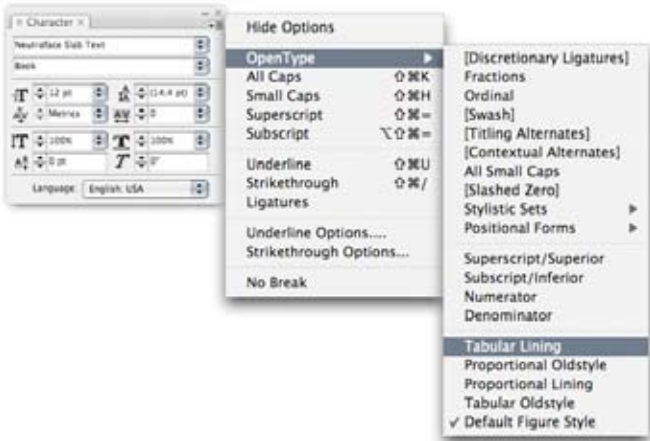
SMALL CAPS FIGURES 1932 WORK WITH SMALL CAPS
ALL SMALL CAPS ON



TEXT FIGURES

TABULAR FIGURES IN NEUTRAFACE SLAB TEXT

Tabular figures visually align themselves when you have numbers in a list. These can be accessed by simply selecting "Tabular Lining" from the OpenType menu.

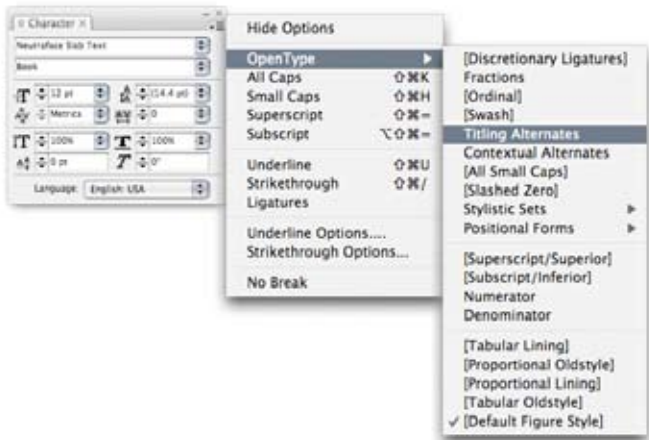


\$25,987,578.45	\$25,987,578.45	\$25,987,578.45
\$18,538,456.73	\$18,538,456.73	\$18,539,456.73
\$17,354,689.87	\$17,354,689.87	\$17,354,689.87
TABULAR OLDSTYLE	TABULAR LINING	SMALL CAPS WITH TABULAR OLDSTYLE

TEXT ALTERNATES

ACCESSING ALTS THROUGH TITLING ALTS

Neutraface No. 2 Text contains several stylistic alternate characters. The locations of these characters are detailed below.

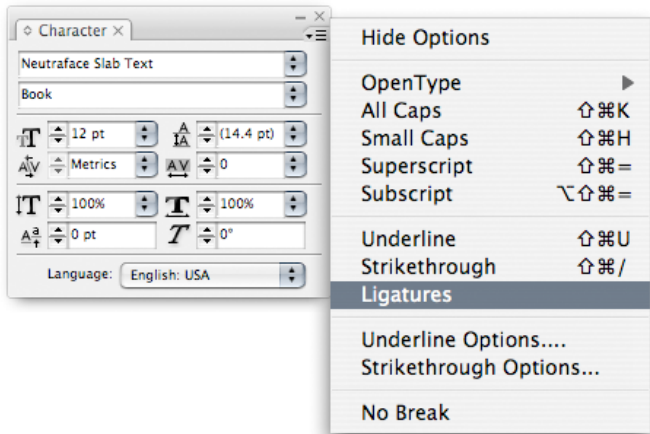


A STANDARD	A STYLISTIC SET 3	
G STANDARD	G STYLISTIC SET 1	
M STANDARD	M STYLISTIC SET 1	
Q STANDARD	Q STYLISTIC SET 1	Q INSERT GLYPH
a STANDARD	α STYLISTIC SET 1	
g STANDARD	g STYLISTIC SET 2	

TEXT LIGATURES

ACCESSING LIGATURES IN SLAB TEXT

The ligatures feature substitutes specially-drawn letter combinations that combine two, three or even four characters to create smoother transitions.



fi	ffl	fff	ffh	ffk	ffk	fi
fl	fn	fffi	ffi	fnk	fnk	fi
fl	fb	fffl	ffi	fft	fft	fi
ff	fb	fffl	ffi	fh	fh	fj
ffi	ffb	ffh	ffj	fh	fh	fk