
















BUILDING EVACUATION DIAGRAM

Available online at www.pf.uq.edu.au

LEGEND

	Exit Paths		First Aid
	Exit Stairs		Breathing Apparatus
	Manual Call Point		Safety Shower
	Fire Hose Reel		Eye Wash
	Fire Hydrant		Spill Kit
	Fire Extinguisher		Defibrillator
	Fire Blanket		
	Wardens Phone		
	Emergency Shut Down		

IN CASE OF FIRE & EMERGENCY

R REMOVE persons from immediate danger

A ALERT UQ Security (Tel 5 3333 or 3365 3333)
A ACTIVATE Manual Call Point (if nearby)

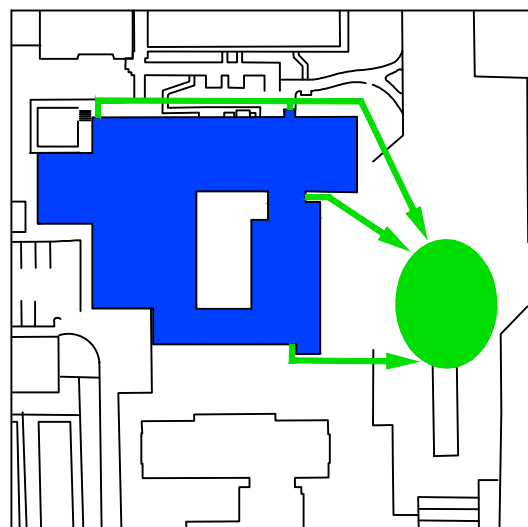
C CONFINE the Fire & Smoke
C CLOSE Doors & Windows (if safe to do so)

E EVACUATE to the
 Assembly Area shown below

Mobility Impaired Persons should evacuate
IMMEDIATELY on hearing the alarm with
 assistance from a nominated person.

Follow Warden Instructions
 Do NOT use lifts

ASSEMBLY AREA



8150 ANIMAL STUDIES BLDG

Level 1

Revised 11/07/2014